Piraeus, April 11, 2023



ISSUING OF MOTOR VEHICLE LICENSES: MARCH 2023

The Hellenic Statistical Authority announces that in March 2023, 22,682 road motor cars (both new and used from abroad) were put into circulation for the first time, recording a 28.4% increase compared with the corresponding month of 2022 when the number of road motor cars was 17,661. In March 2022, a 5.6% increase had been observed in comparison with the corresponding month of 2021 (Table 1, Graphs 1,2,3,5). A total number of 14,408 new cars were put into circulation in March 2023 compared with 9,255 in March 2022, recording a 55.7% increase.

The new motorcycles over 50cc (both new and used from abroad) that were put into circulation for the first time in March 2023 amounted to 5,839, against 4,056 in 2022, thus recording a 44.0% increase. In March 2022, a 17.8% increase had been observed in comparison with the corresponding month of 2021 (Table 1, Graph 4). Out of the above motorcycles 5,520 were new, while the corresponding figure in March 2022 was 3,724, recording a 48.2% increase.

During the period January - March 2023, 61,044 road motor cars (both new and used from abroad) were put into circulation for the first time, representing an increase of 21.5% compared to the corresponding period of 2022 when the number of road motor cars was 50,226. During the period January - March 2022 an increase of 8.8% had been observed in comparison with the corresponding period of 2021 (Table 3, Graphs 6,7). Out of the above number of road motor cars that were put into circulation, from January to March 2023, 36,870 were new, while the corresponding number during the respective period of 2022 was 24,612, recording an increase of 49.8%.

During the period January - March 2023 the circulation of new motorcycles over 50cc (both new and used from abroad) amounted to 13,071 against 9,958 in 2022, thus representing a 31.3% increase. An increase of 25.8% had been observed during the period January - March 2022 in comparison with the corresponding period of 2021 (Table 3, Graphs 6,7). A total number of 12,250 new motorcycles were put into circulation, from January to March 2023, compared with 9,001 during the corresponding period of 2021, recording a 36.1% increase.

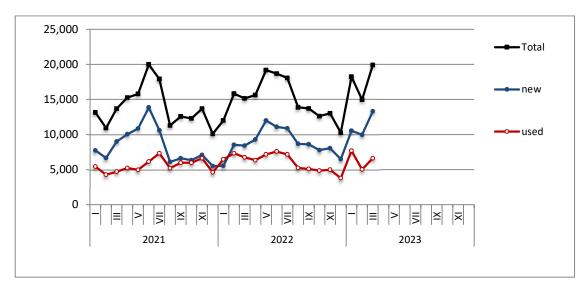
Information on methodological issues: Sectoral Statistics Division Transport Statistics Section Pota Tzortzi, Konstantinos Menexes Tel: +30 213 135 2187, +30 213 135 3055 e-mail: p.tzortzi@statistics.gr, k.menexes@statistics.gr Information for data provision: Tel: +30 213 135 2022 <u>e-mail: data.dissem@statistics.gr</u>

	Table 1.	Road mot	or vehicle	es, both n	ew and u	sed, put i	nto circul	ation for t	the first ti	me in Gr	eece: Ma	rch 2021 -	2023		
					March							Chan	ge (%)		
		2021			2022			2023			2022/202	1	2023/2022		
Category of Road Motor Vehicles	Total	New	Used	Total	New	Used	Total	New	Used	Total	New	Used	Total	New	Used
						Gre	ece, total								
Road Motor Vehicles,total	20,175	13,189	6,986	21,717	12,979	8,738	28,521	19,928	8,593	7.6%	-1.6%	25.1%	31.3%	53.5%	-1.7%
1. Road motor cars	16,731	10,017	6,714	17,661	9,255	8,406	22,682	14,408	8,274	5.6%	-7.6%	25.2%	28.4%	55.7%	-1.6%
Passenger Cars	13,674	8,983	4,691	15,137	8,413	6,724	19,888	13,284	6,604	10.7%	-6.3%	43.3%	31.4%	57.9%	-1.8%
Buses	106	19	87	109	22	87	71	14	57	2.8%	15.8%	0.0%	-34.9%	-36.4%	-34.5%
Lorries	2,951	1,015	1,936	2,415	820	1,595	2,723	1,110	1,613	-18.2%	-19.2%	-17.6%	12.8%	35.4%	1.1%
2. Motorcycles > 50 cc	3,444	3,172	272	4,056	3,724	332	5,839	5,520	319	17.8%	17.4%	22.1%	44.0%	48.2%	-3.9%
						Prefect	ure of At	tica							
Road Motor Vehicles,total	11,174	8,403	2,771	11,720	8,283	3,437	16,482	12,950	3,532	4.9%	-1.4%	24.0%	40.6%	56.3%	2.8%
1. Road motor cars	9,370	6,662	2,708	9,680	6,326	3,354	13,563	10,136	3,427	3.3%	-5.0%	23.9%	40.1%	60.2%	2.2%
Passenger Cars	8,201	6,057	2,144	8,690	5,807	2,883	12,317	9,366	2,951	6.0%	-4.1%	34.5%	41.7%	61.3%	2.4%
Buses	18	7	11	41	7	34	31	9	22	127.8%	0.0%	209.1%	-24.4%	28.6%	-35.3%
Lorries	1,151	598	553	949	512	437	1,215	761	454	-17.5%	-14.4%	-21.0%	28.0%	48.6%	3.9%
2. Motorcycles > 50 cc	1,804	1,741	63	2,040	1,957	83	2,919	2,814	105	13.1%	12.4%	31.7%	43.1%	43.8%	26.5%

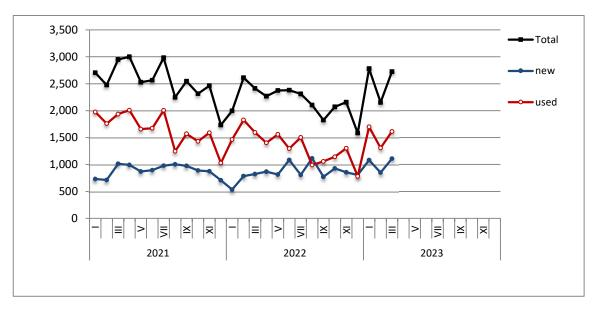
Table 2. Road motor vehicles, both new and used, put into circulation for the first time in Greece: April 2021 – March 2023

				_			Change (%)			
Category of Road Motor Vehicles	Average Apr. 2021 - Mar. 2022			Average	e Apr. 202 2023	2 - Mar.	Average Apr. 2022 - Mar. 2023 / Average Apr. 2021 - Mar. 2022			
	Total	New	Used	Total	New	Used	Total	New	Used	
			Gi	eece, total			•			
Road Motor Vehicles,total	21,121	13,036	8,085	23,247	15,569	7,678	10.1%	19.4%	-5.0%	
1. Road motor cars	16,883	9,175	7,708	17,996	10,660	7,336	6.6%	16.2%	-4.8%	
Passenger Cars	14,314	8,279	6,035	15,666	9,713	5,953	9.4%	17.3%	-1.4%	
Buses	118	36	82	102	23	79	-13.6%	-36.1%	-3.7%	
Lorries	2,451	860	1,591	2,228	924	1,304	-9.1%	7.4%	-18.0%	
2. Motorcycles > 50 cc	4,238	3,861	377	5,251	4,909	342	23.9%	27.1%	-9.3%	

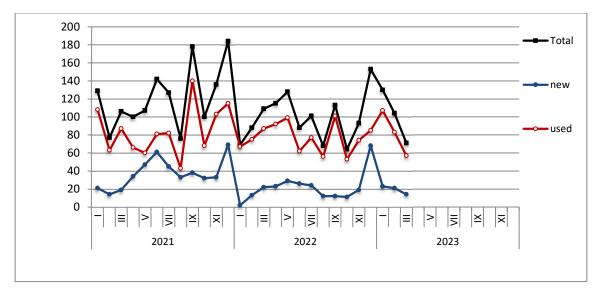


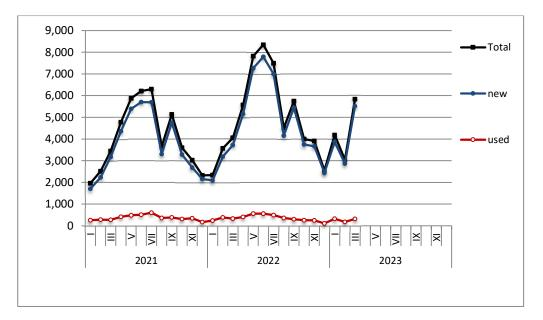


Graph 2: Lorries (January 2021 – March 2023)



Graph 3: Buses (January 2021 – March 2023)





Graph 4: Motorcycles (January 2021 – March 2023)



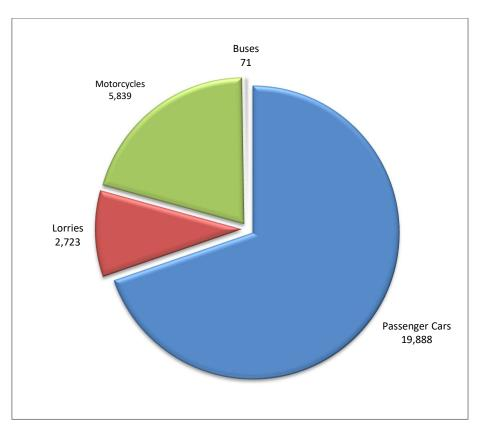
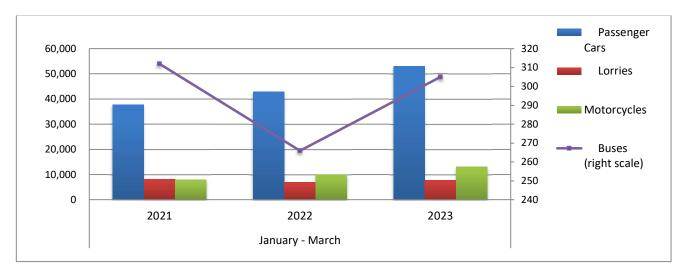


Table 3. Road m	Table 3. Road motor vehicles, both new and used, put into circulation for the first time in Greece: January - March, years 2021 till 2023											rch, yea	rs 2021	till 2023	
	January - March							Change (%)							
		2021			2022			2023		2022/2021			2023/2022		
Category of Road Motor Vehicles	Total	New	Used	Total	New	Used	Total	New	Used	Total	New	Used	Total	New	Used
						Greece,	total								
Road Motor Vehicles,total	54,093	32,983	21,110	60,184	33,613	26,571	74,115	49,120	24,995	11.3%	1.9%	25.9%	23.1%	46.1%	-5.9%
1. Road motor cars	46,178	25,874	20,304	50,226	24,612	25,614	61,044	36,870	24,174	8.8%	-4.9%	26.2%	21.5%	49.8%	-5.6%
Passenger Cars	37,738	23,364	14,374	42,934	22,437	20,497	53,080	33,772	19,308	13.8%	-4.0%	42.6%	23.6%	50.5%	-5.8%
Buses	312	54	258	266	37	229	305	58	247	-14.7%	-31.5%	-11.2%	14.7%	56.8%	7.9%
Lorries	8,128	2,456	5,672	7,026	2,138	4,888	7,659	3,040	4,619	-13.6%	-12.9%	-13.8%	9.0%	42.2%	-5.5%
2. Motorcycles > 50 cc	7,915	7,109	806	9.958	9.001	957	13.071	12.250	821	25.8%	26.6%	18.7%	31.3%	36.1%	-14.2%
2. Motorcycles > 50 cc	7,915	7,109	800	9,956		Prefecture		12,250	021	23.0%	20.0%	10.7%	51.5%	50.1%	-14.2%
Road Motor Vehicles,total	28,989	21,161	7,828	31,651	21,371	10,280	42,433	32,270	10,163	9.2%	1.0%	31.3%	34.1%	51.0%	-1.1%
		,	.,	,			,								
1. Road motor cars	24,552	16,951	7,601	26,438	16,494	9,944	35,596	25,704	9,892	7.7%	-2.7%	30.8%	34.6%	55.8%	-0.5%
Passenger Cars	21,546	15,542	6,004	23,664	15,170	8,494	32,155	23,682	8,473	9.8%	-2.4%	41.5%	35.9%	56.1%	-0.2%
Buses	74	27	47	104	15	89	156	41	115	40.5%	-44.4%	89.4%	50.0%	173.3%	29.2%
Lorries	2,932	1,382	1,550	2,670	1,309	1,361	3,285	1,981	1,304	-8.9%	-5.3%	-12.2%	23.0%	51.3%	-4.2%
2. Motorcycles > 50 cc	4,437	4,210	227	5,213	4,877	336	6,837	6,566	271	17.5%	15.8%	48.0%	31.2%	34.6%	-19.3%

Graph 6. New Motor Vehicles Circulation Licenses: January – March, years 2021 till 2023





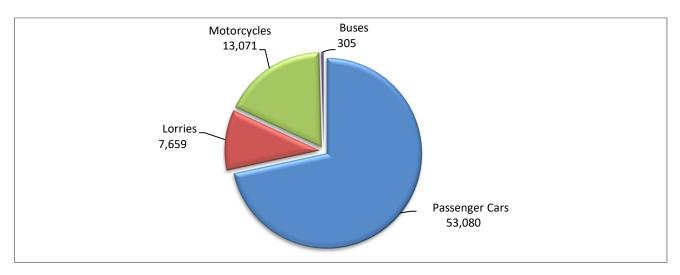


Table 4Sales of new and used passenger cars by make: March 2023 and January - March 2023

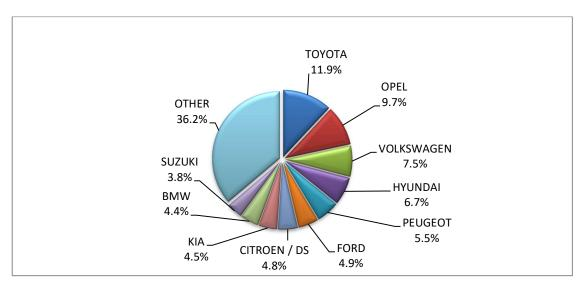
		Passeng	Passenger cars			
Make	Marc	h	January -	March		
	new	used	new	used		
ADRIA	-	4	-	5		
ALFA ROMEO	48	49	164	166		
ALPINA	-	-	1			
ASTON MARTIN	-	-	-	1		
AUDI	425	104	978	341		
BENTLEY	-	-	1	1		
BMW	590	178	1,309	524		
BURSTNE	-	2	-	2		
CADILLAC	-	-	-	1		
CAPRON		1	1	4		
CARTHAGO	-	-	-	1		
CHAUSSON			1	1		
CHAUSSON	-	19	-	72		
CITROEN / DS	284	249 24	783 2,079	732 80		
CUPRA	104	- 24	158	- 00		
DACIA	400	182	843	517		
DAIHATSU	-	2	-	3		
DODGE	-	1	-	3		
DS	129	5	304	9		
FERRARI	-	2	-	2		
FIAT	395	306	837	910		
FORD	653	482	1,434	1,412		
FIAT	-	-	-	1		
GRUAU LAVAL	-	-	-	1		
НОВВУ	-	1	-	2		
HONDA	18	52	49	141		
HYMER	-	-	2	1		
HYUNDAI	896	512	2,703	1,572		
	-	4	-	15		
IVECO S.p.a/LAIKA CARAVANS SpA	-	-	-	1		
JAGUAR	21	8	43	37		
JEEP	197	32	601	90		
KIA	595	135	1,411	378		
KNAUS	-	3	-	8		
LADA	-	-	-	1		
LAMBORGHINI	-	2	-	2		
	1	2	1	14		
LAND ROVER	35	58	136	158		
LEAPMOTOR	-	-	1	-		
LEXUS	17	4	41	13		
LOTUS	1	1	2	2		
MASERATI	6	2	10	10		
MAZDA	81	38	225	96		
MC LOUIS SPA	-	-	-	1		
MERCEDES	438	519	852	1,274		
MERCEDES 1	-	-	1	-		
MINI	198	60	365	178		

Table 4 (cont)
Sales of new and used passenger cars by make: March 2023 and January - March 2023

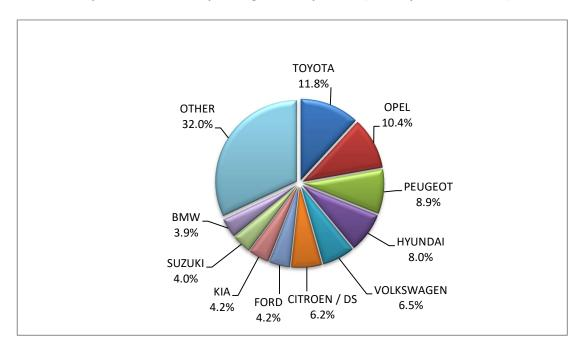
		Passer	nger cars		
M MOTORS SAN EL JGEOT JGEOT 2 RSCHE NGE ROVER JANT JAULT 10R AB T DDA ART SARU	Marc	ch	January - March		
	new	used	new	used	
MITSUBISHI	1	101	3	275	
MPM MOTORS	-	-	-	1	
NISSAN	340	440	857	1,336	
OPEL	1,285	448	3,501	1,385	
PEUGEOT	737	378	2,997	1,126	
PEUGEOT ²	-	-	1	-	
PORSCHE	22	37	58	118	
RANGE ROVER	11	4	30	12	
RELIANT	-	-	-	1	
RENAULT	459	747	1,086	2,141	
RIMOR	-	1	-	1	
SAAB	-	1	-	4	
SEAT	264	77	588	186	
SKODA	392	194	773	532	
SMART	8	107	15	327	
SUBARU	10	5	23	28	
SUZUKI	506	147	1,338	431	
TESLA	336	2	477	11	
ΤΟΥΟΤΑ	1,586	525	3,992	1,563	
TRIGANO CL, ROLLER TEAM, CHALLENGER, CHAUSSON	-	2	-	2	
VOLKSWAGEN	997	326	2,204	993	
VOLVO	166	19	492	53	
ZHIDOU, ZD, ELARIS	1	-	1	-	
TOTAL	13,284	6,604	33,772	19,308	

1 : With 2nd/3rd stage manufacturer in Greece.

2 : With 2nd/3rd stage manufacturer abroad.



Graph 8. Sales of new passenger cars by make (March 2023)



Graph 9. Sales of new passenger cars by make (January – March 2023)

Table 5Sales of new and used lorries by make: March 2023 and January - March 2023

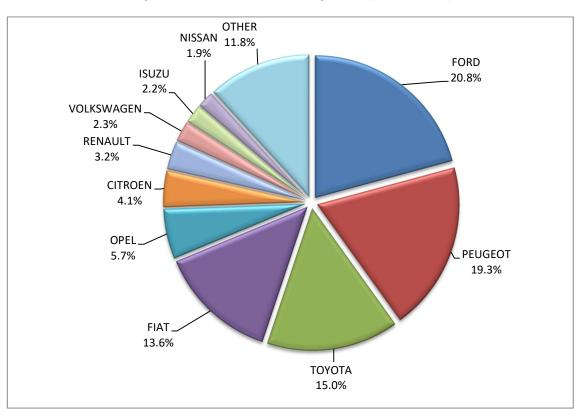
	Lorries					
D RYSLER ROEN CIA F HATSU NNIS EAGLE DGE AUS LLC T T DUCATO 1 T-IVECO RD RD 1 IAF UPIL, MEGA, POLARIS, GEM JNDAI ZU CO	Ma	rch	January	- March		
	new	used	new	used		
BMC Otomotiv Sanayi ve Ticaret Α.Ş. ΗΦΑΙΣΤΟΣ ΣΤΕΦΑΝΟΣ	1	-	1	-		
BYD	6	-	6	-		
CHRYSLER	-	-	-	1		
CITROEN	46	42	206	125		
DACIA	-	11	-	18		
DAF	-	48	-	136		
DAF ¹	6	-	10	_		
DAIHATSU	-	-	-	1		
DENNIS EAGLE	-	-	-	1		
DODGE	-	2	-	3		
FCA US LLC	-	-	-	1		
FIAT	151	127	361	362		
FIAT DUCATO ¹	-	-	1	-		
FIAT-IVECO	-	-	-	6		
FORD	231	221	773	635		
FORD ¹	-	-	4	-		
GINAF	-	-	-	1		
GOUPIL, MEGA, POLARIS, GEM	1	-	2	-		
HYUNDAI	-	2	-	7		
ISUZU	24	22	56	61		
IVECO	1	35	5	116		
IVECO ¹	6		23	-		

Table 5 (cont)Sales of new and used lorries by make: March 2023 and January - March 2023

		Lor	ries		
Make	Ma	rch	January	- March	
	new	used	new	used	
IVECO ²	3	-	3	-	
IVECO MAGIRUS	-	-	-	2	
IVECO MAGIRUS ¹	-	-	3		
JEEP	5	2	19	2	
LAND ROVER	-	-	1	1	
LEVC	-	-	1	-	
MAN	-	97	-	295	
MAN ¹	4	-	5	1	
MAXUS, LDV	3	-	6	-	
MAZDA	-	-	-	1	
MERCEDES	12	404	43	1,080	
MERCEDES ¹	20	-	72	1	
MITSUBISHI	2	36	5	102	
MITSUBISHI ¹	5	-	23	-	
NISSAN	21	46	41	156	
OAF	-	-	-	2	
OPEL	63	42	146	138	
PEUGEOT	214	56	455	137	
PEUGEOT 1	-	-	22	-	
PIAGGIO	3	7	8	15	
PIAGGIO ¹	3	-	6	-	
RENAULT	36	102	70	283	
SAAB	-	-	-	1	
SCANIA	1	85	8	272	
SCANIA ¹	1	-	3	-	
SEAT	-	1	-	5	
SUZUKI	20	-	41	1	
TECMEC	4	-	7	-	
ΤΟΥΟΤΑ	167	23	453	82	
VOLKSWAGEN	26	72	120	180	
VOLVO	18	130	22	388	
VOLVO ¹	6	-	9	-	
TOTAL	1,110	1,613	3,040	4,619	

1 : With 2nd/3rd stage manufacturer in Greece.

2 : With 2nd/3rd stage manufacturer abroad.



Graph 10. Sales of new lorries by make (March 2023)

Graph 11. Sales of new lorries by make (January – March 2023)

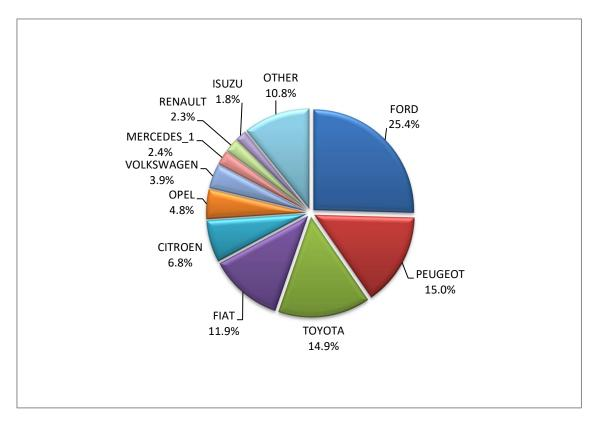
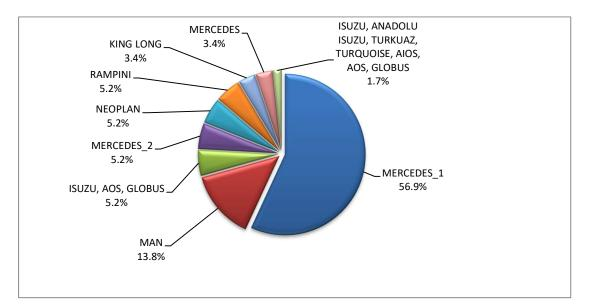


Table 6Sales of new and used buses by make: March 2023 and January - March 2023

		Buses						
ORD SUZU, ANADOLU ISUZU, TURKUAZ, TURQUOISE, AIOS, AOS, GLOBUS SUZU, AOS, GLOBUS VECO ING LONG MAN MAN/NEOPLAN MAN/NEOPLAN MERCEDES MERCEDES ¹ MERCEDES ² IEOPLAN DTOKAR AMPINI CANIA ETRA EMSA AN HOOL	Ma	arch	January - March					
	new	used	new	used				
BOVA	-	4	-	11				
FORD	-	1	-	5				
ISUZU, ANADOLU ISUZU, TURKUAZ, TURQUOISE, AIOS, AOS, GLOBUS	1	-	1	-				
ISUZU, AOS, GLOBUS	-	-	3	-				
IVECO	-	-	-	2				
KING LONG	-	-	2	-				
MAN	1	3	8	32				
MAN/NEOPLAN	-	2	-	2				
MERCEDES	2	34	2	161				
MERCEDES 1	9	-	33	1				
MERCEDES ²	1	1	3	2				
NEOPLAN	-	2	3	4				
OTOKAR	-	-	-	2				
RAMPINI	-	-	3	-				
SCANIA	-	1	-	1				
SETRA	-	6	-	13				
TEMSA	-	3	-	6				
VAN HOOL	-	-	-	2				
VOLKSWAGEN	-	-	-	1				
VOLVO	-	-	-	2				
TOTAL	14	57	58	247				

1 : With 2nd/3rd stage manufacturer in Greece.

2 : With 2nd/3rd stage manufacturer abroad.



Graph 12. Sales of new buses by make (January – March 2023)

Table 7

	Motorcycles					
Make	Mar	ch	January	- March		
	new	used	new	used		
AEON MOTOR	-	-	-	1		
AJP	1	-	1	-		
ALRENDO		-	1	-		
APRILIA	46	6	116	7		
ARIIC, JINLANG	1	-	1	-		
ARMONY, ARORA, BUKE, BULL MOTORS	1	_	2	_		
BAJAJ	5	-	11	-		
BAOTIAN, SUPERKING, WALTON, HONDA	-	-	1			
BASHAN, AMGroup, AMGroup Bike, DON, IRBIS, WORKER BEAR, Nomik ATV 2	7	_	8			
BENELLI	62	3	100	3		
BETA	22	2	49	2		
BMW			-			
	87	29	235	90		
BOMBARDIER RECREATIONAL PRODUCTS ING (BRP)	1	2	1	4		
BRIXTON	18	-	33	-		
BRP	-	1	-	1		
BUELL	-	1	-	1		
САКЕ	1	-	1	-		
СЕМОТО	228	-	376	2		
CHANGJIANG	-	4	-	4		
CLUB CAR, LLC	-	1	-	1		
DAYANG, DAYTONA MOTORS, NIPPONIA, DOCKER, WAYEL, SUMCO, VEEROAD,	-	-	1	-		
CETUR, RUTEC						
DAYANG, DAYTONA MOTORS, NIPPONIA, DYMOTO, DOCKER, VEEROAD, EVO MOTORS, SUMCO, CETUR, HANSOM	5	-	15	-		
DAYANG, DAYTONA MOTORS, NIPPONIA, DYMOTO, VEEROAD, EVO MOTORS, MH MOTORCYCLES, FKM, FKMOTORS	10	-	26	-		
DAYANG, DAYTONA MOTORS, NIPPONIA, KUBA, VEEROAD, SUMCO, CETUR, RUTEC	64	-	156	1		
DAYANG, DAYTONA MOTORS, NIPPONIA, VEEROAD	166	-	452	1		
DAYANG, DAYTONA MOTORS, NIPPONIA, VEEROAD, DOCKER	75	-	187	-		
DAYANG, ECOCREMO, ECOOTER, ECOOTOR, AGM, ORCAL, SUMCO	1	-	2	-		
DAYANG, DAYTONA MOTORS, NIPPONIA, DOCKER, WAYEL, SUMCO, VEEROAD,						
CETUR, RUTEC, ZENKO	1	-	10	-		
DAYTONA MOTORS, DAYANG, NIPPONIA, DYMOTO, DOCKER, VEEROAD, EVO MOTORS, SUMCO, CETUR, HANSOM, RUTEC	6	-	12	1		
DAYTONA MOTORS, EVO MOTRORS, LONGJIA, ORCAL, NECO, VGA, ROMET MOTORS, DRAX, MONDIAL, JUNAK, ONLINE	10	-	17	-		
DAYTONA MOTORS, YINGANG, KUBA, RKS, SKYJET, MAGPOWER, MITT, VENTUR, ARCHIVE MOTORCYCLE	4	-	6	-		
DAYTONA MOTORS, ZONTES, TAYO, KIDEN, Haojiang, ZHONGYU, Sharpon, TANNY,	1	-	1	-		
TYAN, SENKE, B BETA				1		
DERBI	-	-	-	1		
	14	4	38	19		
E TUK FACTORY	-	-	1	-		
E-BROH	-	-	1	-		
ECOOTER, ETRIX, AGM, DRAX, ORCAL, SUMCO	1	-	1	-		
EFUN, ZAP	22	-	40	-		
EMBUGGY, EVANGEL, The Original BeachBuggy, Beach Buggy	5	-	9	-		
FANGPOWER, Kontio Motors	4	-	4	-		
FANTIC MOTOR	2	-	2	-		
FD MOTORS, FASPIDER, Daytona Motors, EVO Motors, Veeroad	2	-	3	-		
FD MOTORS, FASPIDER, DAYTONA MOTORS, NIPPONIA, QUANTYA	1	-	8	-		

Table 7 (cont)

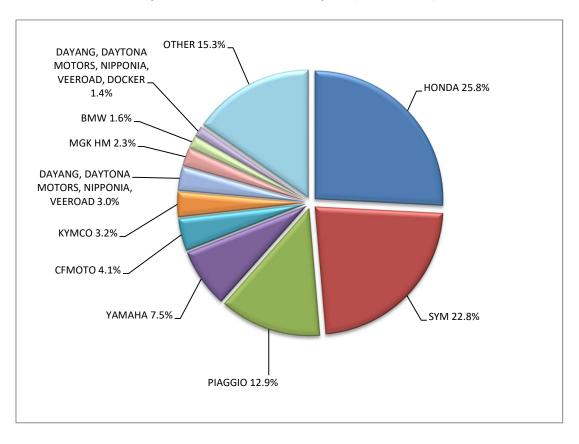
			Motorcycles			
Make	Mar	ch	January	- March		
	new	used	new	used		
FELQ	1	-	2	-		
FENGCHENG, FULLCHEER, Barman-pakro, NITSURO, VOLDORK, SPIMRI, Elektra EV, EKOe, BITMART	2	-	3	-		
GASGAS	3	1	5	3		
GENERIC, EXPLORER, MALANCA, KSR Moto Austria, Motron Motorrad	1	-	2	-		
GILERA, PIAGGIO	-	-	-	2		
GOLDEN LION, SAKURA, ARTISAN, ETALIAN, E-mio, Fauro, Kito, Varaneo, Viverra	-	-	3	-		
GPX	5	-	23	-		
GUSITE, RKS, KUBA, KOKO, KAVIR, BECANE, EVO MOTORS, Daytona MOTORS, SUMCO, SKYJET	19	-	24	-		
Haojiang,ZONTES,TAYO,Sharpon,IFINO,KIDEN,ZHONGYU,CUBTOM,DIYUN,NAMIN,TIM DERVI,VUKA,THUMP,R-ipper	7	-	19	-		
HARLEY DAVIDSON	1	9	2	21		
HONDA	1,425	49	3,165	137		
HORWIN	2	-	2	-		
HUSQVARNA	10	4	27	11		
INDIAN MOTORCYCLE	3	-	9	-		
ITALJET	-	-	1	-		
JAWA	-	-	1	-		
JCADI, TILGREEN, Grupo Invicta MOTOR, e-broh, FAURO	1	-	1	-		
JIAJI, HUATIAN, FEILING, LINTEX, GOMAX, SOMOTO, TECHMOOVE, TAURIS	1	1	1	1		
JIANSHE	1	-	1	-		
JIAYUAN	13	-	29	-		
JNEN, JUNENG, ZIPP, MOTORAN, HORS	6	-	8	-		
JNEN, JUNENG, ZIPP, MOTORAN, HORS, FLEX TECH, RAZZO, TOROS, ONE, JUNAK	2	-	3	-		
JONWAY, JMSTAR, SHENKE, HUIBANG	-	1	-	1		
KAWASAKI	12	6	20	23		
KEEWAY	-	1	-	2		
KSR MOTO AUSTRIA, MOTRON MOTORRAD	2	-	6	-		
KTM	23	25	74	48		
KUBA, MH MOTORCYCLES, MGB, SHINERAY, DAYTONA MOTORS, MASH	7	-	7	-		
КҮМСО	178	37	348	97		
LAMBRETTA	1	-	2	-		
LIFAN, HONLEI, SKYGO, BISAN-LIFAN	1	-	1	-		
LINGZHIDA, LINZDA, LINDN, LINYI, LONGMAO, NLIGHT	2	-	3	-		
LINHAI	-	1	-	1		
LOJO, SUNPULSE	1	-	1	-		
LOJO, SUNPULSE, YGM	9	-	13	-		
LONCIN, KINLON, LONGTING, KUBA, YUKI, MONDIAL, STMAX, KANUNI, MOTORAN, ASYA, QUSWA, PUMAREX, RALLY USA, MOD, CCM	9	-	28	-		
LONCIN, KUBA, RKS, ITALIKA, VOGE, SUNRACE, SKY, MALAGUTI, ROCKET, SUPERBIKE, NOVELBAT, TRIDIAMOND	22	-	63	-		
LONCIN, VOGE	32	-	39	-		
LONCIN, VOGE, KUBA, RKS , ITALIKA, SUNRACE, SKY, MALAGUTI, SUPERBIKE, ROCKET, NOVELBAT, TIGREMOTO, GREEN	11	-	17	-		
LONGJIA, ITALJET, ORCAL, BEELINE, ROMET MOTORS, GEMINI, LEXMOTO, JAHANRO, VGA, DAYTONA MOTORS	1	-	1	-		
LONGJIA, ORCAL, NECO	4	-	5	-		
LONGJIA, ORCAL, NECO, ALFASCOOTERS, VGA, ROMET MOTORS, BARTON MOTORS,						
OVER, CAROLYN, KANUNI, BTC	16	-	16	-		

Table 7 (cont)

	Motorcycles						
Make	Mar	ch	January - March				
	new	used	new	used			
LONGJIA, ORCAL, NECO, ALFASCOOTERS, VGA, ROMET MOTORS, RYMCO, ASUS, OVER, CAROLYN, KANUNI, BTC, TURBHO, ITALMOTO	20	1	36	1			
LONGJIA, ORCAL, NECO, VGA, GEMINI	-	-	2	-			
LONGJIA, ORCAL, NECO, VGA, ROMET MOTORS, ROUTER, lexmoto, Gemini, MH,							
motorcycles	-	-	1	-			
LVNENG	3	-	6	-			
MACBOR, RVM, COLOVE, ORCAL, DAYTONA MOTORS, ZF-KY, LEXMOTO,OVER BIKES,YUKI, AJS	8	-	23	-			
MALAGUTI	16	2	47	4			
MBK	-	1	-	1			
MGK HM	128	-	363	1			
MINSK, ZONGSHEN, IRIBIS, MONDIAL, LEXMOTO, JUNAK, HONLEY, OVERBIKES	-	-	3	-			
MOTO GUZZI	8	-	19	-			
MOTO MORINI	-	-	4	-			
MOTO MOTARAD, ZONGSHEN	1	_	1	-			
MV AGUSTA	-	3	1	3			
NIU, NUUV	2	-	5	-			
OPAI	1		1				
ORCAL, SOMOTO, AJS, SENKE, HERALD, ITALJET, WACCO, MOTOBI, CLEVELAND	1	-	1	-			
CYCLEWERKS ACE, MERCURY, SAXXX, SFM	-	1	-	1			
PEUGEOT	_	_	_	3			
PIAGGIO	714	30	1,528	78			
PILOTCAR	1	50	1,528	70			
POLARIS	-	-		-			
PURSANG	19	1	32	2			
	-	-	1	-			
QJ, QJIANG, KEEWAY, LEONE, KUBA, RKS, BENELLI, VENGO,QJMOTOR, B MOTOBI, ONLINE	4	-	8	-			
QJ, QJIANG, KEEWAY, LEONE, KUBA, RKS, QJMOTOR, B MOTOBI	3	-	4	-			
QJ, QJIANG, KEEWAY, LEONE, RKS, BENELLI, EMPIRE KEEWAY, KUBA	-	-	4	-			
QJ, QJIANG, QJMOTOR, B MOTOBI	10	-	13	-			
RAY ELECTRIC MOTORS	1	-	1	-			
REDMOTO	4	1	6	1			
RENLI	2	-	2	-			
ROYAL ENFIELD	17	-	50	1			
Royalloy, Royal Alloy, RA	1	-	1	-			
SANYANG	-	-	-	1			
SCUTUM, ETRIX, SILENCE	1	-	2	-			
SEGWAY	9	-	14	-			
SHANYANG, ATLAS PANTHER, YAMAZUKI MOTO, MOTORKING, Hirlee, XB	1	-	4	-			
SHERCO	3	-	7	-			
SHINERAY, SWM	1	-	6	-			
SILENCE, SCUTUM, ETRIX	3	-	12	-			
SUZUKI	19	14	49	34			
SYM	1,260	16	2,836	44			
TARO, JUNAK, BARTON MOTORS ,ORCAL, Lexmoto	12		32	-			
TARO, JUNAK, BARTON MOTORS, ORCAL, Lexmoto, MITT, NECO, WOTTAN,	1	-	2	-			
MAGPOWER, ADAMOTO MOTORCYCLES TARO, JUNAK, BARTON MOTORS, ORCAL, Lexmoto, MITT, NECO, WOTTAN,	5	_	13	-			
MAGPOWER, ADAMOTO, MAXON, MAX-ON, TRMOTOR, CHUANL TARO,TRMOTOR, CHUANL, JUNAK, BARTON MOTORS, ORCAL, Lexmoto, MITT, NECO,	1		2				
WOTTAN, MAGPOWER, ADAMOTO MOTORCYCLES	T	-	2	-			

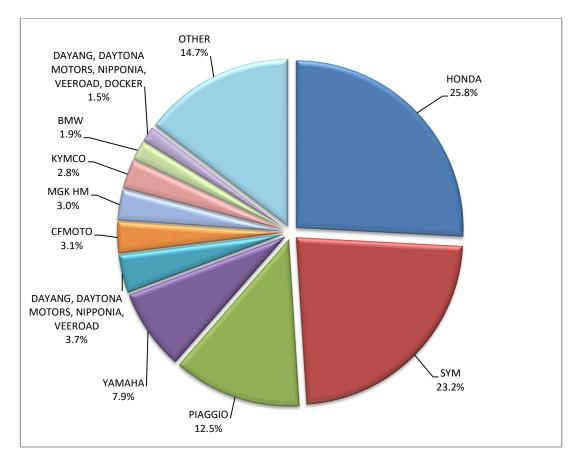
Table 7 (cont)

Make	Motorcycles			
	March		January - March	
	new	used	new	used
TAYO, HAOJIANG, ZHONGYU, THUMP, THUMPSTAR, KIDEN, ZONTES, Junak	2	-	8	-
TAYO, HAOJIANG, ZHONGYU, THUMP, THUMPSTAR, KIDEN, ZONTES, Junak, SENKE, TANNY, TYAN, ROMET	15	-	35	-
TAYO, HAOJIANG, ZHONGYU, THUMP, THUMPSTAR, KIDEN, ZONTES, Junak, SENKE, TANNY, TYAN, ROMET, ROMET MOTORS, ROUTER	4	-	17	-
TAYO, ZONTES, KIDEN, Haojiang, ZHONGYU, Sharpon, TANNY, TYAN, Senke, B BETA, Daytona Motors	7	-	22	-
TAZZARI	1	-	1	-
TGB	1	-	1	-
TIANYING, RIYA, HONGYUNDA, TYM, HONLING, SANBEN, XINBEN, TAMCO, ALISON, DMK MOTORS	-	-	5	-
TINBOT, KOLLTER, MASAI, INTO, VIARELLI, EDRIVE, DuroCar, MGK HM, Fauro, BRINCO	-	-	2	-
TINBOT, KOLLTER, MASAI, MS ENERGY	-	-	1	-
TM RACING	-	-	-	1
TODAY SUNSHINE	-	-	1	-
TRIUMPH	22	3	41	11
UM	2	-	2	-
VMOTO-SOCO, E-MAX, VMOTO, SUPER SOCO	3	-	15	-
VOLTA, VTA, REVOLT	2	-	5	-
WANGYE, SANBEN, UM, KENOS, SUPERBYKE, MDC, MISTRAL	2	-	2	-
WG TRIKE	-	-	-	1
WONJAN,THRUST MOTOR, WMOTO, KEEWAY, TD	15	-	22	-
WOW!	-	-	1	-
XINRI, SUNRA ,APACHI, ISILDAR, ISILDAR APACHI, WAYSCRAL, KRAL	2	-	7	-
YADEA	5	-	5	-
УАМАНА	413	55	962	144
ҮАМАНА, МВК	-	3	-	3
YASAN MOTOR, KITO	-	-	1	-
YINXIANG, KENBO	1	-	1	-
YINXIANG, MONDIAL, GEMINI, TCB	-	-	1	-
YIYING	-	-	2	-
ZERO MOTORCYCLES	1	-	4	-
ZHIDOU , ZD, RKS	35	-	39	-
ZHONGNENG, ZNEN, AGM, BTC, CLS, COLIBRI	-	-	1	-
ZONGSHEN	-	-	1	-
TOTAL	5,520	319	12,250	821



Graph 13. Sales of new motorcycles (March 2023)

Graph 14. Sales of new motorcycles (January – March 2023)



EXPLANATORY NOTES

Survey on the issuing of new road motor vehicle circulation licenses

The survey on the issuing of new motor vehicle circulation licenses is a census survey. The released data give information, at country level, on the brand and type of the motor vehicle, as well as whether it is new or used. The survey does not include vehicles that move on rails, trolley busses, agricultural tractors and machinery. In addition, the following are excluded: all motor vehicles of the Armed Forces, Police, Fire Brigade, State Services, Diplomatic Corps, Foreign Missions, and Invalids of Wars, as well as motorcycles with a cylinder capacity less than 50 cc.

Legal basis Law 3832/2010

Reference Period March 2023

Coverage The production of monthly data is based on the registers held by the Ministry of Infrastructure, Transport and Networks, which records all the monthly changes observed in the vehicle registration licenses at country level.

Definitions Road motor vehicle is any vehicle that, irrespective of the number of wheels, is moved by an engine and is designed to transport persons or cargo or both of them, either they are on the same single vehicle or on a trailer carried by the main motor vehicle.

New road motor vehicle is any motor vehicle that is registered for the first time in Greece during the reference month and has not been put into circulation in any other country.

Used motor vehicle is any motor vehicle that is registered for the first time in Greece and has been imported as a used one from abroad

Passenger motor vehicle: it is a motor vehicle designed to carry mostly people, having no more than 9 seats, including the driver's seat.

Bus: it is a motor vehicle, which is designed to carry mostly people, having more than 10 seats, including the driver's seat. In the corresponding tables of this announcement, this category also includes articulated buses.

Lorry: it is motor vehicle designed to carry mostly cargo. In the corresponding tables of this announcement, this category also includes tractors, tow trucks, articulated tractors, and trucks with trailers.

Motorcycle: any two-wheeled motor vehicle, with or without sidecar, with maximum authorized design speed over 45 km/h, or in case it is powered by a combustion engine, with a cylinder capacity of 50 cc or over. In the corresponding tables of this announcement, this category also includes the three-wheeled motor vehicles – motor tricycles.

Tricycle motor vehicle: it is a motor vehicle with three symmetrical wheels with maximum authorized design speed over 45 km/h, or in case it is powered by a combustion engine, with a cylinder capacity over the 50 cc. This category also includes four-wheel vehicles, except the light four-wheel motorcycles, whose empty vehicle tare (excluding the weight of the fuel or mixture of fuel-oil or the weight of the batteries for electric cars) is up to 400 kg in the case the vehicle is designed for passenger use or up to 550 kg in case the vehicle is designed to carry cargo and whose engine is up to 15KW.

- **Methodology** Exhaustive Survey. The primary data derive from the Ministry of Infrastructure, Transport and Networks and are based on the issuing of new circulation licenses as they are registered by the Regional Offices for Transport and Communications.
 - **References** More information (graphs, tables) concerning the survey on the issuing of new motor vehicle circulation licenses are available on the webpage of ELSTAT, www.statistics.gr, under the link<u>http://www.statistics.gr/en/statistics/-/publication/SME24/-</u>