

Piraeus, April 11, 2024

ISSUING OF MOTOR VEHICLE LICENSES: MARCH 2024

The Hellenic Statistical Authority announces that in March 2024, 20,747 road motor cars (both new and used from abroad) were put into circulation for the first time, recording a decrease 8.5% compared with the corresponding month of 2023 when the number of road motor cars was 22,682. In March 2023, a 28.4% increase had been observed in comparison with the corresponding month of 2022 (Table 1, Graphs 1,2,3,5). A total number of 13,285 new cars were put into circulation in March 2024 compared with 14,408 in March 2023, recording a decrease 7.8%.

The new motorcycles over 50cc (both new and used from abroad) that were put into circulation for the first time in March 2024 amounted to 5,162, against 5,839 in March 2023, thus recording an 11.6% decrease. In March 2023, a 44.0% increase had been observed in comparison with the corresponding month of 2022 (Table 1, Graph 4). Out of the above motorcycles 4,877 were new, while the corresponding figure in March 2023 was 5,520, recording an 11.6% decrease.

During the period January - March 2024, 63,492 road motor cars (both new and used from abroad) were put into circulation for the first time, representing an increase of 4.0% compared to the corresponding period of 2023 when the number of road motor cars was 61,044. During the period January - March 2023 an increase of 21.5% had been observed in comparison with the corresponding period of 2022 (Table 3, Graphs 6,7). Out of the above number of road motor cars that were put into circulation from January to March 2024 39,371 were new, while the corresponding number during the respective period of 2023 was 36,870, recording an increase of 6.8%.

During the period January - March 2024 the circulation of new motorcycles over 50cc (both new and used from abroad) amounted to 14,487 against 13,071 in the respective period of 2023, thus representing a 10.8% increase. An increase of 31.3% had been observed during the period January - March 2023 in comparison with the corresponding period of 2022 (Table 3, Graphs 6,7). A total number of 13,575 new motorcycles were put into circulation, from January to March 2024, compared with 12,250 during the corresponding period of 2023, recording a 10.8% increase.

Information on methodological issues: Information for data provision: Sectoral Statistics Division Tel: +30 213 135 2022

Transport Statistics Section e-mail: data.dissem@statistics.gr

Elpida Kleftogianni, Konstantinos Menexes Tel: +30 213 135 3087, +30 213 135 3055

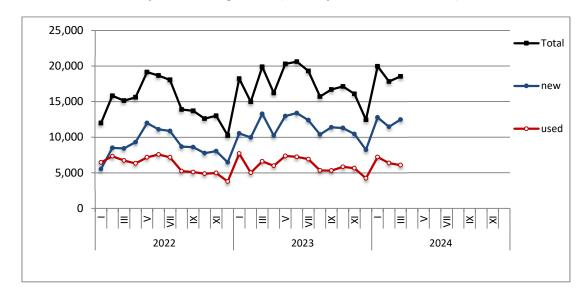
e-mail: e.kleftogianni@statistics.gr, k.menexes@statistics.gr

	Table 1.	Road mot	or vehicle	es, both n	ew and u	sed, put ii	nto circul	ation for 1	the first ti	me in Gr	eece: Ma	rch 2022 -	2024		
					March							Chan	ge (%)		
		2022			2023			2024			2023/202	2	2024/2023		
Category of Road Motor Vehicles	Total	New	Used	Total	New	Used	Total	New	Used	Total	New	Used	Total	New	Used
						Gre	ece, total							,	
Road Motor Vehicles,total	21,717	12,979	8,738	28,521	19,928	8,593	25,909	18,162	7,747	31.3%	53.5%	-1.7%	-9.2%	-8.9%	-9.8%
1. Road motor cars	17,661	9,255	8,406	22,682	14,408	8,274	20,747	13,285	7,462	28.4%	55.7%	-1.6%	-8.5%	-7.8%	-9.8%
Passenger Cars	15,137	8,413	6,724	19,888	13,284	6,604	18,537	12,476	6,061	31.4%	57.9%	-1.8%	-6.8%	-6.1%	-8.2%
Buses	109	22	87	71	14	57	65	19	46	-34.9%	-36.4%	-34.5%	-8.5%	35.7%	-19.3%
Lorries	2,415	820	1,595	2,723	1,110	1,613	2,145	790	1,355	12.8%	35.4%	1.1%	-21.2%	-28.8%	-16.0%
2. Motorcycles > 50 cc	4,056	3,724	332	5,839	5,520	319	5,162	4,877	285	44.0%	48.2%	-3.9%	-11.6%	-11.6%	-10.7%
						Prefect	ure of At	ica							
Road Motor Vehicles,total	11,720	8,283	3,437	16,482	12,950	3,532	14,733	11,620	3,113	40.6%	56.3%	2.8%	-10.6%	-10.3%	-11.9%
1. Road motor cars	9,680	6,326	3,354	13,563	10,136	3,427	12,142	9,106	3,036	40.1%	60.2%	2.2%	-10.5%	-10.2%	-11.4%
Passenger Cars	8,690	5,807	2,883	12,317	9,366	2,951	11,340	8,698	2,642	41.7%	61.3%	2.4%	-7.9%	-7.1%	-10.5%
Buses	41	7	34	31	9	22	34	13	21	-24.4%	28.6%	-35.3%	9.7%	44.4%	-4.5%
Lorries	949	512	437	1,215	761	454	768	395	373	28.0%	48.6%	3.9%	-36.8%	-48.1%	-17.8%
2. Motorcycles > 50 cc	2,040	1,957	83	2,919	2,814	105	2,591	2,514	77	43.1%	43.8%	26.5%	-11.2%	-10.7%	-26.7%

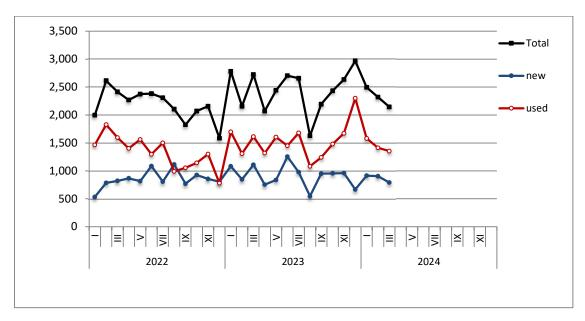
Table 2. Road motor vehicles, both new and used, put into circulation for the first time in Greece: April 2022 – March 2024

Category of Road Motor Vehicles	Average	2023	22 - Mar.	Average	2024	23 - Mar.	Change (%) Average Apr. 2023 - Mar. 2024 / Average Apr. 2022 - Mar. 2023				
motor veinales	Total	New	Used	Total	New	Used	Total	New	Used		
	Greece, total										
Road Motor Vehicles,total	23,247	15,569	7,678	25,951	17,942	8,009	11.6%	15.2%	4.3%		
1. Road motor cars	17,996	10,660	7,336	20,048	12,348	7,700	11.4%	15.8%	5.0%		
Passenger Cars	15,666	9,713	5,953	17,568	11,449	6,119	12.1%	17.9%	2.8%		
Buses	102	23	79	89	23	66	-12.7%	0.0%	-16.5%		
Lorries	2,228	924	1,304	2,391	876	1,515	7.3%	-5.2%	16.2%		
2. Motorcycles > 50 cc	5,251	4,909	342	5,903	5,594	309	12.4%	14.0%	-9.6%		

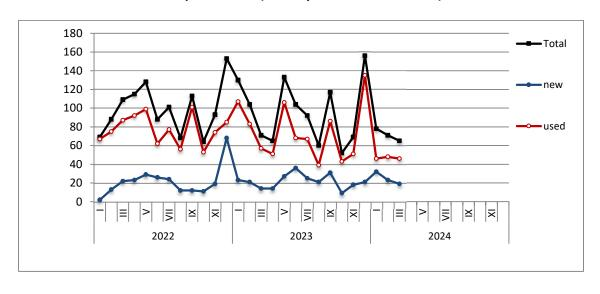
Graph 1: Passenger Cars (January 2022 - March 2024)



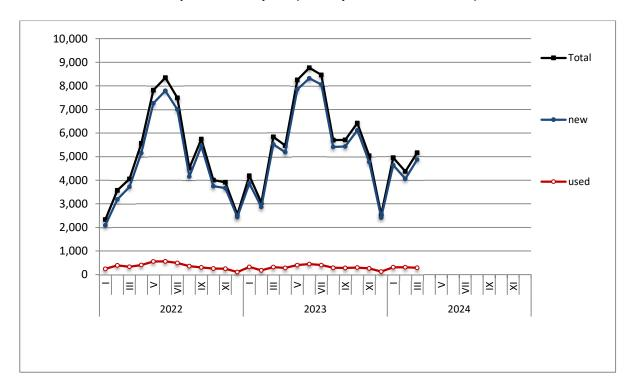
Graph 2: Lorries (January 2022 - March 2024)



Graph 3: Buses (January 2022 - March 2024)



Graph 4: Motorcycles (January 2022 - March 2024)



Graph 5: New Registrations of Motor Vehicles (March 2024)

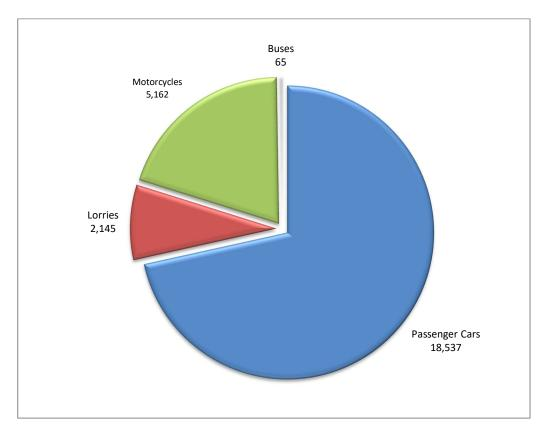
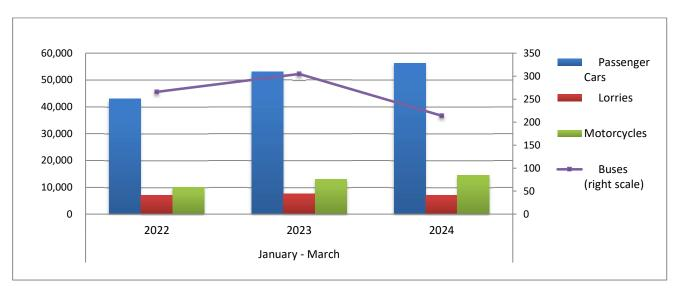


Table 3. Road m	notor veh	icles, bot	h new a	nd used,	put into	circulatio	n for the	first time	e in Gree	ce: Janua	ary - Ma	rch, yea	rs 2022 1	till 2024	
				Jan	uary - Ma	rch				Change (%)					
		2022			2023			2024		2	2023/2022	2	2	024/2023	3
Category of Road Motor Vehicles	Total	New	Used	Total	New	Used	Total	New	Used	Total	New	Used	Total	New	Used
			,			Greece,	total						•		
Road Motor Vehicles,total	60,184	33,613	26,571	74,115	49,120	24,995	77,979	52,946	25,033	23.1%	46.1%	-5.9%	5.2%	7.8%	0.2%
1. Road motor cars	50,226	24,612	25,614	61,044	36,870	24,174	63,492	39,371	24,121	21.5%	49.8%	-5.6%	4.0%	6.8%	-0.2%
Passenger Cars	42,934	22,437	20,497	53,080	33,772	19,308	56,319	36,688	19,631	23.6%	50.5%	-5.8%	6.1%	8.6%	1.7%
Buses	266	37	229	305	58	247	214	74	140	14.7%	56.8%	7.9%	-29.8%	27.6%	-43.3%
Lorries	7,026	2,138	4,888	7,659	3,040	4,619	6,959	2,609	4,350	9.0%	42.2%	-5.5%	-9.1%	-14.2%	-5.8%
2 14-1	9,958	9.001	957	12.071	12,250	821	14.487	13.575	912	31.3%	36.1%	-14.2%	10.8%	10.8%	11 10/
2. Motorcycles > 50 cc	9,956	9,001	957	13,071		Prefecture		13,373	912	31.3%	30.1%	-14.2%	10.6%	10.6%	11.1%
Road Motor Vehicles.total	31.651	21,371	10.280	42.433	32,270	10,163	43.834	33,986	9.848	34.1%	51.0%	-1.1%	3.3%	5.3%	-3.1%
				,			,						0.07.5	0.0,1	
1. Road motor cars	26,438	16,494	9,944	35,596	25,704	9,892	36,329	26,769	9,560	34.6%	55.8%	-0.5%	2.1%	4.1%	-3.4%
Passenger Cars	23,664	15,170	8,494	32,155	23,682	8,473	33,499	25,186	8,313	35.9%	56.1%	-0.2%	4.2%	6.4%	-1.9%
Buses	104	15	89	156	41	115	118	55	63	50.0%	173.3%	29.2%	-24.4%	34.1%	-45.2%
Lorries	2,670	1,309	1,361	3,285	1,981	1,304	2,712	1,528	1,184	23.0%	51.3%	-4.2%	-17.4%	-22.9%	-9.2%
2. Motorcycles > 50 cc	5,213	4,877	336	6,837	6,566	271	7,505	7,217	288	31.2%	34.6%	-19.3%	9.8%	9.9%	6.3%

Graph 6. New Motor Vehicles Circulation Licenses: January – March, years 2022 till 2024



Graph 7. New Registrations of Motor Vehicles: January – March 2024

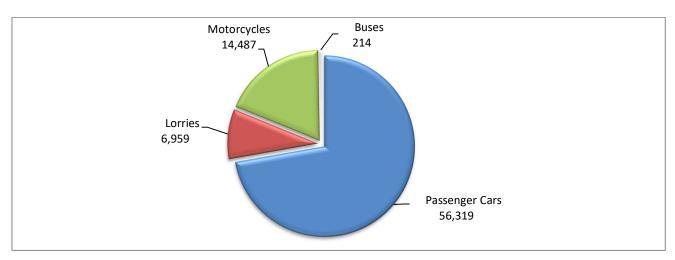


Table 4
Sales of new and used passenger cars by make: March 2024 and January - March 2024

		Passenger cars							
Make	Marc	ch	January - March						
	new	used	new	used					
ADRIA	-	1	-	1					
ADRIA, SUN LIVING, ELIOS	2	-	2	_					
ALFA ROMEO	11	40	86	117					
ASTON MARTIN	-	-	-	2					
AUDI	378	130	1,130	431					
BENTLEY	1	4	2	4					
BMW	537	213	1,563	723					
BURSTNER	-	-	-	4					
BYD	6	_	6	_					
CAPRON	2	_	11	4					
CHEVROLET	-	8	-	36					
CITROEN	201	219	783	668					
CITROEN / DS	586	35	2,285	92					
CUPRA	130	2	285	6					
DACIA	417	153	707	478					
DAIHATSU	-	-	-	1					
DETHLEFFS	-	_	-	4					
DODGE	_	-	-	3					
DS	29	11	151	26					
EURA MOBIL	1	-	1	1					
FERRARI	-	1	-	4					
FIAT	594	229	1,527	822					
FORD	296	410	947	1,342					
FORD ²	-	_	1	-					
HOBBY	-	_	-	1					
HONDA	32	45	77	154					
HYMER	1	-	1	3					
HYUNDAI	856	519	2,521	1,722					
INFINITI	-	8	-	17					
JAGUAR	9	26	23	61					
JEEP	110	35	406	125					
KIA	307	90	1,115	375					
KNAUS	-	-	-	2					
LADA	-	-	-	1					
LAMBORGHINI	-	2	-	7					
LANCIA	-	4	-	8					
LAND ROVER	54	63	159	192					
LEXUS	20	5	57	17					
LOTUS	-	1	-	1					
MASERATI	2	1	4	6					
MAXUS, LDV	-	-	3	-					
MAZDA	106	27	518	88					
MCLAREN	-	-	-	1					
MERCEDES	344	487	900	1,551					
MERCEDES ¹	2	-	2	-					
MG	18	2	73	2					
MG, ROEWE	269	3	856	5					
MINI	126	51	377	171					
	120	91	3,7	1,1					

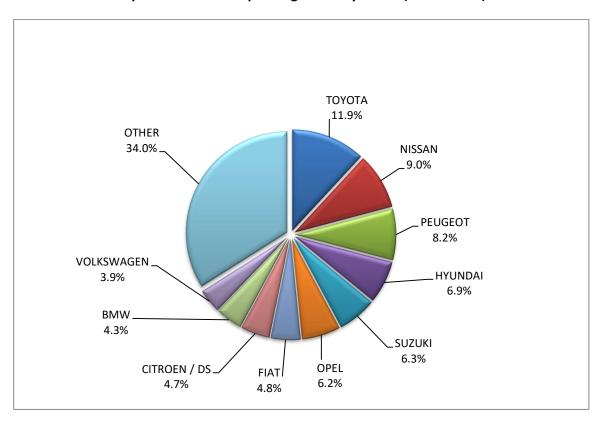
Table 4 (cont)
Sales of new and used passenger cars by make: March 2024 and January - March 2024

	Passenger cars							
Make	Marc	h	January - March					
	new	used	new	used				
MITSUBISHI	78	72	106	235				
MORRIS	-	1	-	1				
NISSAN	1,120	438	1,857	1,439				
NISSAN 1	-	-	8	-				
OPEL	775	391	2,410	1,306				
PEUGEOT	1,025	387	3,298	1,217				
PEUGEOT ²	9	-	19	-				
PORSCHE	35	41	55	158				
PSA AUTOMOBILES	-	1	-	2				
RANGE ROVER	-	3	1	10				
RENAULT	378	617	692	1,923				
RENAULT ¹	-	-	1	-				
ROLLER TEAM	2	-	2	1				
SEAT	91	61	431	169				
SERES, DFSK, SOKON, AITO	2	-	9	-				
SKODA	454	178	1,192	549				
SMART	10	97	26	338				
SUBARU	2	4	16	22				
SUZUKI	781	123	2,470	393				
TESLA	184	9	503	20				
ТОУОТА	1,483	493	5,231	1,569				
TRIGANO	-	1	1	4				
VOLKSWAGEN	483	292	1,440	914				
VOLVO	112	27	336	82				
VOYAH	-	-	1	-				
YODO, YUN	5	-	5	-				
TOTAL	12,476	6,061	36,688	19,631				

^{1:} With 2nd/3rd stage manufacturer in Greece.

^{2:} With 2nd/3rd stage manufacturer abroad.

Graph 8. Sales of new passenger cars by make (March 2024)



Graph 9. Sales of new passenger cars by make (January - March 2024)

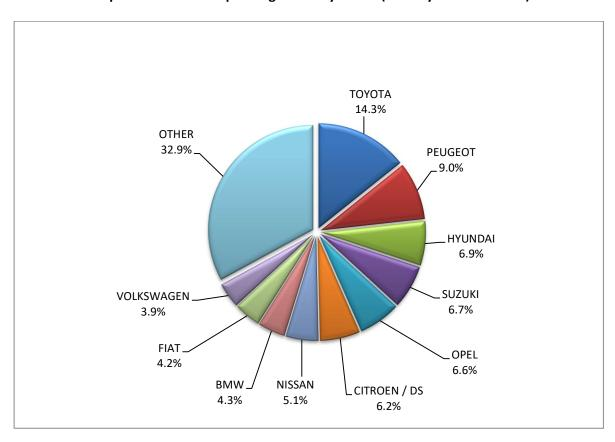


Table 5
Sales of new and used lorries by make: March 2024 and January - March 2024

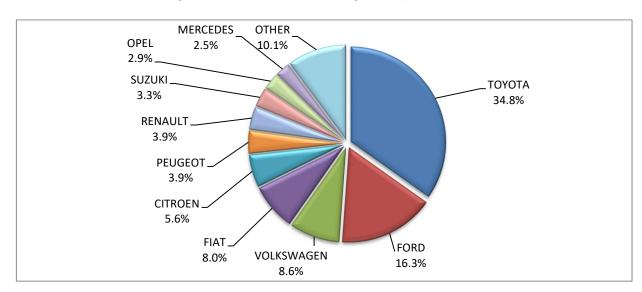
		Lorri	es	
Make	Mar			- March
	new	used	new	used
ADDAX MOTORS, ISEKI, STAMA	-	-	-	3
CHRYSLER	_	-	_	3
CITROEN	44	42	217	127
DACIA	-	6	1	19
DAF	-	29		91
DAF ¹	-	-	1	_
DAIHATSU	-	1	-	2
DENNIS EAGLE	-	-	-	1
DODGE	-	-	-	5
FCA US LLC	-	1	-	1
FIAT	63	109	255	322
FIAT-IVECO	-	1	-	3
FORD	129	249	463	785
GOUPIL, MEGA, POLARIS, GEM	1	-	1	-
HYUNDAI	-	3	-	6
ISUZU	10	19	62	65
IVECO	5	38	12	90
IVECO ¹	2	-	8	_
JEEP	_	2	6	5
KIA		1	-	2
	-		-	
LAND ROVER	-	-	-	2
MAGIRUS	-	1	-	1
MAN	-	72	1	243
MAN ¹	3	-	9	1
MAXUS, LDV	7	1	17	1
MERCEDES	20	351	56	1,079
MERCEDES ¹	6	-	14	-
MERCEDES ²	1	1	2	1
MITSUBISHI	-	24	3	106
MITSUBISHI ¹	3	_	9	_
NISSAN	19	31	28	129
NISSAN ¹	-	-	20	123
				110
OPEL	23	43	140	140
PEUGEOT	31	41	200	158
PFAU	-	1	-	1
PIAGGIO	1	5	3	11
PIAGGIO ¹	1	-	2	•
PIAGGIO ²	1	-	3	-
RENAULT	31	103	88	298
SCANIA	_	28	18	115
SCANIA ¹	1	-	1	
SCATTOLINI, NISSAN			1	1
	-	-	-	
SKODA	-	-	1	12
SSANGYONG	-	-	-	1

Table 5 (cont)
Sales of new and used lorries by make: March 2024 and January - March 2024

		Lorries				
Make	Mai	ch	January - March			
	new	used	new	used		
STEYER	-	1	-	1		
SUZUKI	26	-	67	-		
ТОУОТА	275	43	694	144		
TOYOTA ¹	-	-	1	-		
VOLKSWAGEN	68	58	169	197		
VOLVO	11	50	40	173		
VOLVO ¹	8	-	15	5		
TOTAL	790	1,355	2,609	4,350		

- 1: With 2nd/3rd stage manufacturer in Greece.
- 2: With 2nd/3rd stage manufacturer abroad.

Graph 10. Sales of new lorries by make (March 2024)



Graph 11. Sales of new lorries by make (January – March 2024)

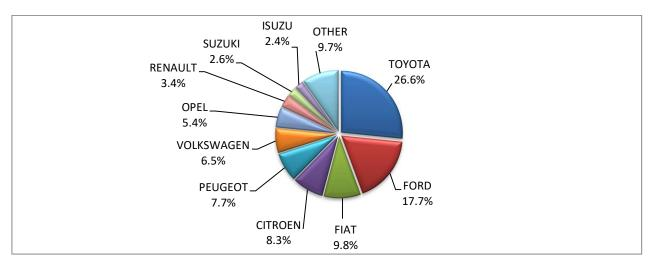


Table 6
Sales of new and used buses by make: March 2024 and January - March 2024

	Buses							
Make	Ma	arch	January	/ - March				
	new	used	new	used				
BOVA	-	3	1	8				
EVOBUS	-	1	-	1				
FORD	1	1	1	5				
ISUZU	-	1	ı	1				
ISUZU, AOS, GLOBUS	-	ı	1	ı				
IVECO	1	1	1	1				
IVEKO ²	-	ı	1	ı				
KARSAN	-	ı	4	ı				
MAN	-	6	14	10				
MAN/NEOPLAN	-	-	-	2				
MERCEDES	2	26	5	90				
MERCEDES ¹	14	-	44	ı				
MERCEDES ²	1	ı	1	1				
NEOPLAN	-	4	ı	7				
OTOKAR	-	ı	ı	1				
RENAULT	-	ı	ı	1				
SETRA	-	2	1	10				
TEMSA	-	ı	1	•				
VOLKSWAGEN	-	1	•	1				
VOLVO	-	1	ı	1				
TOTAL	19	46	74	140				

- 1: With 2nd/3rd stage manufacturer in Greece.
- 2: With 2nd/3rd stage manufacturer abroad.

Graph 12. Sales of new buses by make (January – March 2024)

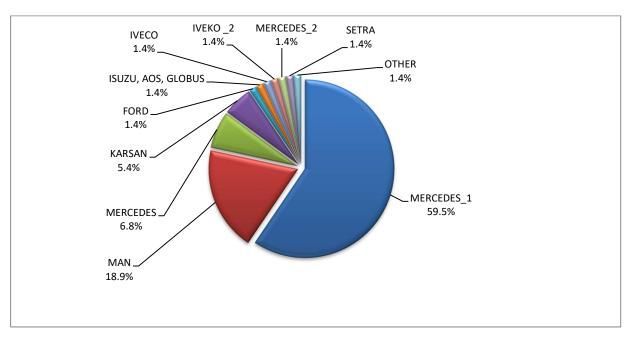


Table 7
Sales of new and used motorcycles by make or manufacturer: March 2024 and January - March 2024

		Moto	rcycles		
Make	Mar			January - March	
	new	used	new	used	
AEON MOTOR	-	1	-	1	
AJP	-	-	1	-	
APRILIA	31	2	92	12	
APRILIA, SCARABEO	-	_	-	1	
ARENA, ELYX, MIFUN, VMOTO	1	_	2		
ARIIC, JINLANG	3	_	4	_	
ARMONY, ARORA, BUKE, BULL MOTORS	7	_	17	-	
ASUS, YUKI, RATO, DOCKER, MIGLIORI, VICTORY, AVETA	7	_	7	_	
BAJAJ	6	_	12	_	
BASHAN, AMGroup, AMGroup Bike, DON, IRBIS, WORKER BEAR, Nomik ATV 2	2	_	5	1	
BAW, NIEVE, RELIVE		-	20	т	
BENELLI	57	-	238	1	
		-		5	
BETA	17	1	41		
BMW	79	25	228	101	
BOMBARDIER RECREATIONAL PRODUCTS ING (BRP)	1	-	1	1	
BRIXTON	4	-	19	-	
CF MOTO, CSR, QUAZILLA	-	-	-	1	
CFMOTO	151	1	303	1	
CFMOTO, KEEWAY	7	-	19	-	
CFMOTO, WHITE KNUCKLE, MONDIAL, JUNAK	-	1	-	1	
CFMOTO, ZEEHO	1	-	2	-	
DAYANG, DAYTONA MOTORS, NIPPONIA, DOCKER, WAYEL, SUMCO, VEEROAD,	1	_	1	_	
CETUR, RUTEC	-		_		
DAYANG, DAYTONA MOTORS, NIPPONIA, DYMOTO, DOCKER, VEEROAD, EVO	2	_	2	_	
MOTORS, SUMCO, CETUR, HANSOM	_		_		
DAYANG, DAYTONA MOTORS, NIPPONIA, DYMOTO, VEEROAD, EVO MOTORS, MH	10	_	34	_	
MOTORCYCLES, FKM, FKMOTORS, KUBA					
DAYANG, DAYTONA MOTORS, NIPPONIA, KUBA, VEEROAD, SUMCO, CETUR,	52	-	186	-	
RUTEC	70		242		
DAYANG, DAYTONA MOTORS, NIPPONIA, VEEROAD, DOCKER	78	-	248	-	
DAYANG, DAYTONA MOTORS, NIPPONIA, VEEROAD, RUTEC, CETUR	89	-	233	-	
DAYANG, DYMOTO, DAYTONA MOTORS, NIPPONIA, MH MOTORCYCLES, ORCAL,	7	-	20	-	
SUMCO, KUBA, RKS, RUTEC			2		
DAYANG, ECOCREMO, ECOOTER, ECOOTOR, AGM, ORCAL, SUMCO	1	-	3	-	
DAYANG, NIPPONIA, DAYTONA MOTORS, VEEROAD, SUMCO, DOCKER, MH	1	-	4	-	
MOTORCYCLES DAVANG DAVIONA MOTORS AURRONIA POSKER MAYEL SUMSO VEEDOAR					
DAYANG,DAYTONA MOTORS, NIPPONIA, DOCKER, WAYEL, SUMCO, VEEROAD, CETUR, RUTEC, ZENKO	-	-	2	-	
	1		16		
DAYTONA DAYTONA MOTORS, DAYANG, DYMOTO, NIPPONIA, MH MOTORCYCLES, ORCAL,	4	-	16	-	
SUMCO, RUTEC, AJS	-	-	6	-	
DAYTONA MOTORS, DAYANG, NIPPONIA, DYMOTO, DOCKER, VEEROAD, EVO					
MOTORS, SUMCO, CETUR, HANSOM, RUTEC	2	-	11	-	
DAYTONA MOTORS, EVO MOTRORS, LONGJIA, ORCAL, NECO, VGA, ROMET					
MOTORS, DRAX, MONDIAL, JUNAK, ONLINE	-	-	2	-	
DAYTONA MOTORS, YINGANG, KUBA, RKS, SKYJET, MAGPOWER, MITT, VENTUR,					
ARCHIVE MOTORCYCLE	2	-	3	-	
DAYTONA MOTORS, ZONTES, TAYO, KIDEN, Haojiang, ZHONGYU, Sharpon, TANNY,					
TYAN, Senke, B BETA	6	-	37	-	
DERBI	-	1	-	1	
DIVINE STAR&MOON, GSMOON	-	-	-	1	
DIVINE STANGINOON, GONOON	_	_	-		

Table 7 (cont) Sales of new and used motorcycles by make or manufacturer: March 2024 and January - March 2024

		Motor	cycles	
Make	Mar	ch	January	- March
	new	used	new	used
DMEMOTO, Elyx Smart, OPAI, DME	-	-	1	-
DONGBEN, GANCIN, DIRONG, KRAL	-	-	3	-
DUCATI	13	5	33	21
E.F.O., GOLDEN LION, SAKURA, ARTISAN, Fauro, ETALIAN, Viverra, Varaneo, Kito,			4	
E-mio, velca, E-KUMA, BOLIDE	-	-	1	-
ECOOTER, ETRIX, AGM, DRAX, ORCAL, SUMCO	4	-	7	-
EFUN, ZAP	2	-	9	-
EFUN, ZAP, FRISON, easy-watts	10	-	21	-
FANGPOWER, Kontio Motors	1	-	1	-
FANTIC MOTOR	1	-	5	-
FD MOTORS, FASPIDER, Daytona Motors, EVO Motors, Veeroad	1	-	3	-
FD MOTORS, FASPIDER, DAYTONA MOTORS, NIPPONIA, QUANTYA	1	-	8	-
GASGAS	3	1	9	1
GENERIC, QJ, QJIANG, EXPLORER, RIDE	-	-	-	1
GENERIC, EXPLORER, MALANCA, KSR Moto Austria, Motron Motorrad	2	-	8	-
GPX	3	-	28	_
GUSITE, RKS, KUBA, KOKO, KAVIR, BECANE, EVO MOTORS, Daytona MOTORS, SUMCO, SKYJET	6	-	20	-
HAOJIANG, ZONTES, TAYO, Sharpon, IFINO, KIDEN, ZHONGYU, CUBTOM, DIYUN, NAMIN, TIM DERVI, VUKA, THUMP, R-ipper	5	-	19	-
	4	12	5	50
HARLEY DAVIDSON HONDA	1,132	43	2,938	125
		43		125
HOOOON, PICKMAN	1	-	1	
HORWIN	1	- 7	4	10
HUSQVARNA	3	7	27	19
HYOSUNG	-	-	1	-
INDIAN MOTORCYCLE	4	-	7	1
ITALIET	1	-	1	-
JIAYUAN JINMA, RUNHORSE, FARAD, hopster, DuroCar	6	-	23	-
, , , , , , , , , , , , , , , , , , , ,		-		
JNEN, JUNENG, ZIPP, MOTORAN, HORS	3	-	14	-
JNEN, JUNENG, ZIPP, MOTORAN, HORS, FLEX TECH, RAZZO, TOROS, ONE, JUNAK	11	-	20	-
JNEN, JUNENG, ZIPP, MOTORAN, ONE, RAZZO, FLEX TECH, TOROS, JUNAK, TURBHO, PEZAL, ALPHA-MOBIL	20	-	55	-
JONWAY, DAYTONA MOTORS, EVO MOTORS	1	_	1	_
JONWAY, SHENKE, HUIBANG, JMSTA	1	-	2	-
	-	-	1	-
KAMAX	12	10	40	33
KAWASAKI KEEWAY	3	10	7	33
		-	•	-
KEEWAY, KUBA	4	-	11	
KEEWAY, LONGJIA	9	-	31	-
KSR MOTO AUSTRIA, MOTRON MOTORRAD	2	- 47	6	- 74
KTM KURA MUMOTORCYCLES MCR. SUINERAY, Routore Maters MASU	30	17	142	71
KUBA, MH MOTORCYCLES, MGB, SHINERAY, Daytona Motors, MASH	6	-	12	-
KWANG YANG	450	-	-	1
KYMCO	152	29	466	81
LIGIER	-	-	-	1
LINGZHIDA, LINZDA, LINDN, LINYI, LONGMAO, NLIGHT	-	-	2	-
LOJO, RAINWOLL	2	-	7	-
LONCIN, KINLON, LONGTING, KUBA, YUKI, MONDIAL, STMAX, KANUNI, MOTORAN, ASYA, QUSWA, PUMAREX, RALLY USA, MOD, CCM	6	-	27	-

Table 7 (cont) Sales of new and used motorcycles by make or manufacturer: March 2024 and January - March 2024

		Moto	rcycles	
Make	Mar			y - March
	new	used	new	used
LONCIN, KUBA, RKS, ITALIKA, SUNRACE, SKY, MALAGUTI, SUPERBIKE, ROCKET, NOVELBAT, TIGREMOTO, GREEN	-	-	3	-
LONCIN, KUBA, RKS, ITALIKA, VOGE, SUNRACE, SKY, MALAGUTI, ROCKET, SUPERBIKE, NOVELBAT, TRIDIAMOND	17	-	54	-
LONCIN, VOGE	8	-	14	1
LONCIN, VOGE, KUBA, RKS , ITALIKA, SUNRACE, SKY, MALAGUTI, SUPERBIKE, ROCKET, NOVELBAT, TIGREMOTO, GREEN	1	-	6	-
LONCIN, VOGE, VOGEPRO	137	-	226	-
LONGJIA, ORCAL, NECO, ALFASCOOTERS, VGA, ROMET MOTORS, BARTON	22		CO	
MOTORS, OVER, CAROLYN, KANUNI, BTC	22	-	68	-
LONGJIA, ORCAL, NECO, VGA, ROMET MOTORS	5	-	32	-
LONGJIA, VICTORIA, VICTORIA MOTORRAD, ORCAL, NECO, VGA, BTC, ALFASCOOTERS, ROMET MOTORS	9	1	65	1
LONGJIA, Zündapp, VGA, NECO, BTC, AGM, ALFASCOOTERS, ROMET MOTORS, Kudaki, BARTON MOTORS, OVER BIKES	1	-	1	-
LVNENG	2	-	6	-
LONGJIA, ZUNDAPP, VGA, NECO, BTC, ALFASCOOTERS, ROMET MOTORS	-	-	5	-
MACBOR, RVM, COLOVE, ORCAL, DAYTONA MOTORS, ZF-KY, Lexmoto, OVER BIKES, YUKI, AJS	5	-	14	-
MALAGUTI	38	1	117	2
MBK	-	1	-	3
MGK HM	143	-	410	1
MICRO	-	-	1	-
MODENAS	-	-	-	1
MONTESA	-	-	-	1
MOTO GUZZI	9	1	19	2
MOTO MORINI	2	-	7	-
MOTRON MOTORRAD	2	-	2	-
MV AGUSTA	-	-	-	1
NACIONAL MOTOR SAU	-	1	-	1
NERVA	2	-	2	-
NEWBOT	1	-	1	-
NIU, NUUV	1	-	5	-
ODES	7	-	10	-
ORCAL, SOMOTO, AJS, SENKE, HERALD, ITALJET, WACCO, MOTOBI, CLEVELAND CYCLEWERKS ACE, MERCURY, SAXXX, SFM	1	-	1	-
PEUGEOT	26	-	58	2
PIAGGIO	590	22	1,573	64
PILOTCAR	-	-	1	-
POLARIS	18	-	22	3
QJ , QJIANG, KEEWAY, LEONE	-	-	-	1
QJ, QJIANG, QJMOTOR, B MOTOBI, QJTEC	60	-	145	-
REDMOTO	-	-	1	
REGIS	-	-	-	1
RENLI	7	-	8	-
RIEJU, DRAC	2	-	3	-
ROYAL ENFIELD	16	-	57	2
Royalloy, Royal Alloy, RA	-	-	4	
SAKURA, GOLDEN LION, ARTISAN, Fauro, ETALIAN, Viverra, Varaneo, Kito	12	-	12	-
SAKURA, GOLDEN LION, ARTISAN, Fauro, ETALIAN, Viverra, Varaneo, Kito, E-mio, velca, E.F.O,E-KUMA, BOLIDE, LINZE	-	-	4	-

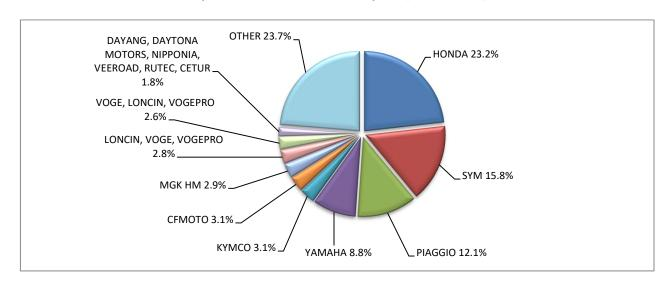
Table 7 (cont)
Sales of new and used motorcycles by make or manufacturer: March 2024 and January - March 2024

		Motor	rcycles	
Make	Mar	ch	January	- March
	new	used	new	used
SCUTUM, ETRIX, SILENCE	2	-	8	
SEGWAY	12	_	19	_
SHANYANG, ATLAS PANTHER, YAMAZUKI MOTO, MOTORKING, Hirlee, XB	2	_	5	
SHERCO	4	1	8	6
SHINERAY, SWM	4	1	1	0
SILENCE, SCUTUM, ETRIX	12	-	23	
SKYTEAM, SACIN, CSR, METALCO, SOKUDO, BAZUKA, MINICO, MOTOSBASI,	12	-	23	-
MOTOS BORDOY, SUMKO, ROXON, MONKEY BIKES	3	1	6	1
SURRON	2		3	
SUZUKI		20		54
	66	20	142	
SYM	770	11	2,493	41
TARO, JUNAK, BARTON MOTORS ,ORCAL, Lexmoto	13	-	39	-
TARO, JUNAK, BARTON MOTORS, ORCAL, Lexmoto, MITT, NECO, WOTTAN, MAGPOWER, ADAMOTO, MAXON, MAX-ON, TRMOTOR, CHUANL	5	-	15	-
TARO, TRMOTOR, CHUANL, JUNAK, BARTON MOTORS, Lexmoto, MITT, NECO, MAXON, MAX-ON, MOTOBI, MOTO B, OVER BIKES	-	-	1	-
TARO, TRMOTOR, CHUANL, JUNAK, BARTON MOTORS, ORCAL, Lexmoto, MITT, NECO, WOTTAN, MAGPOWER, ADAMOTO MOTORCYCLES	-	-	2	-
TARO, TRMOTOR, CHUANL, JUNAK, BARTON MOTORS, ORCAL, Lexmoto, MITT, NECO, WOTTAN, MAXON, MAX-ON, MOTOBI	2	-	7	-
TAYO, HAOJIANG, ZHONGYU, THUMP, THUMPSTAR, KIDEN, ZONTES, Junak, SENKE	5	-	23	-
TAYO, HAOJIANG, ZHONGYU, THUMP, THUMPSTAR, KIDEN, ZONTES, Junak,	_			
SENKE, TANNY, TYAN, ROMET, ROMET MOTORS, ROUTER	8	-	18	-
TAYO, ZONTES, KIDEN, Haojiang, ZHONGYU, Sharpon, TANNY, TYAN, Senke, B BETA, Daytona Motors	56	-	151	-
TEYIN, TIANYING, XINBEN, SANBEN, ALFASCOOTERS, Alpha Motors, APACHI	3	-	12	_
TGB	-	-	-	1
TIANYING, RIYA, HONGYUNDA, TYM, HONLING, SANBEN, XINBEN, TAMCO,				
ALISON, DMK MOTORS	1	-	2	-
TIANYING, RIYA, HONGYUNDA, TYM, SANBEN, XINBEN, TAMCO, ALISON, DMK MOTORS, WLIE, LEEWAY, WLXQ	3	-	8	-
TIANYING, RIYA, SANBEN, TEYIN, TYM, Alfascooters, JORDON, YUKI, YAMASAKI, IVA, SENZO, KillerBee	1	-	2	-
TIANYING, RIYA, SANBEN, TEYIN, TYM, BERMOTO, Capirelli, Gemini, KENTOYA, LGW MOTO, Masaru, Romet, VENTO	1	-	1	-
TINBOT, KOLLTER, MASAI, INTO, VIARELLI, EDRIVE, DuroCar, MGK HM, Fauro,	2	-	3	-
BRINCO TM PACING			1	
TM RACING	-	-		-
TRIUMPH	46	1	124	4
UM	11	-	30	-
VELIMOTOR, VOLTAMP, ALTUX, KKL HITECH, WHEELNWATER TECH, ALTUS,	-	-	2	-
NUVEAU MONDE, EN MOTO, YOUBEE MOTORS, KKL	_			
VMOTO-SOCO, E-MAX, VMOTO, SUPER SOCO	7	-	14	-
VOGE, LONCIN, VOGEPRO	127	-	132	-
VOLTA, VTA, REVOLT	-	-	1	-
VONROAD WJM 150	-	1	-	1
WANGYE, SANBEN, UM, KENOS, SUPERBYKE, MDC, MISTRAL	6	-	19	-
WONJAN,THRUST MOTOR, WMOTO, KEEWAY, TD	18	-	57	-
XEV, X, XEV YOYO	5	-	23	1
XINRI, SUNRA ,APACHI, ISILDAR, ISILDAR APACHI, Wayscral, KRAL	2	-	9	-
YADEA	-	-	1	-
YAMAHA	430	68	1,332	183

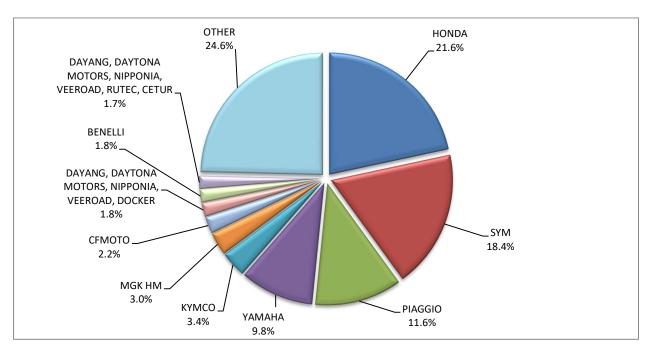
Table 7 (cont)
Sales of new and used motorcycles by make or manufacturer: March 2024 and January - March 2024

Make	Motorcycles			
	March		January - March	
	new	used	new	used
ZERO MOTORCYCLES	1	-	3	-
ZHIDOU , ZD, RKS	1	-	1	-
ZHONGNENG, ZNEN, AGM, BTC, CLS, COLIBRI, DAYTONA MOTORS, DERRACE, DOCKER, JM MOTORS, KUBA, La souris, LEXMOTO	9	-	26	-
ZHONGNENG, ZNEN, AGM, YUKI, COLIBRI, LEXMOTO, Minimoto, NECO, ROMET MOTORS	2	-	2	-
ZUNDAPP	-	-	-	1
ZXMCO, NIJ, DAYTONA MOTORS, PINK	1	-	2	-
TOTAL	4,877	285	13,575	912

Graph 13. Sales of new motorcycles (March 2024)



Graph 14. Sales of new motorcycles (January – March 2024)



EXPLANATORY NOTES

Survey on the issuing of new road motor vehicle circulation licenses

The survey on the issuing of new motor vehicle circulation licenses is a census survey. The released data give information, at country level, on the brand and type of the motor vehicle, as well as whether it is new or used. The survey does not include vehicles that move on rails, trolley busses, agricultural tractors and machinery. In addition, the following are excluded: all motor vehicles of the Armed Forces, Police, Fire Brigade, State Services, Diplomatic Corps, Foreign Missions, and Invalids of Wars, as well as motorcycles with a cylinder capacity less than 50 cc.

Legal basis Law 3832/2010

Reference Period March 2024

Coverage

The production of monthly data is based on the registers held by the Ministry of Infrastructure, Transport and Networks, which records all the monthly changes observed in the vehicle registration licenses at country level.

Definitions

Road motor vehicle is any vehicle that, irrespective of the number of wheels, is moved by an engine and is designed to transport persons or cargo or both of them, either they are on the same single vehicle or on a trailer carried by the main motor vehicle.

New road motor vehicle is any motor vehicle that is registered for the first time in Greece during the reference month and has not been put into circulation in any other country.

Used motor vehicle is any motor vehicle that is registered for the first time in Greece and has been imported as a used one from abroad

Passenger motor vehicle: it is a motor vehicle designed to carry mostly people, having no more than 9 seats, including the driver's seat.

Bus: it is a motor vehicle, which is designed to carry mostly people, having more than 10 seats, including the driver's seat. In the corresponding tables of this announcement, this category also includes articulated buses.

Lorry: it is motor vehicle designed to carry mostly cargo. In the corresponding tables of this announcement, this category also includes tractors, tow trucks, articulated tractors, and trucks with trailers.

Motorcycle: any two-wheeled motor vehicle, with or without sidecar, with maximum authorized design speed over 45 km/h, or in case it is powered by a combustion engine, with a cylinder capacity of 50 cc or over. In the corresponding tables of this announcement, this category also includes the three-wheeled motor vehicles - motor tricycles.

Tricycle motor vehicle: it is a motor vehicle with three symmetrical wheels with maximum authorized design speed over 45 km/h, or in case it is powered by a combustion engine, with a cylinder capacity over the 50 cc. This category also includes four-wheel vehicles, except the light four-wheel motorcycles, whose empty vehicle tare (excluding the weight of the fuel or mixture of fuel-oil or the weight of the batteries for electric cars) is up to 400 kg in the case the vehicle is designed for passenger use or up to 550 kg in case the vehicle is designed to carry cargo and whose engine is up to 15KW.

Methodology

Exhaustive Survey. The primary data derive from the Ministry of Infrastructure, Transport and Networks and are based on the issuing of new circulation licenses as they are registered by the Regional Offices for Transport and Communications.

References More information (graphs, tables) concerning the survey on the issuing of new motor vehicle circulation licenses are available on the webpage of ELSTAT, www.statistics.gr, under the linkhttp://www.statistics.gr/en/statistics/-/publication/SME24/-