Piraeus, 12 February 2024

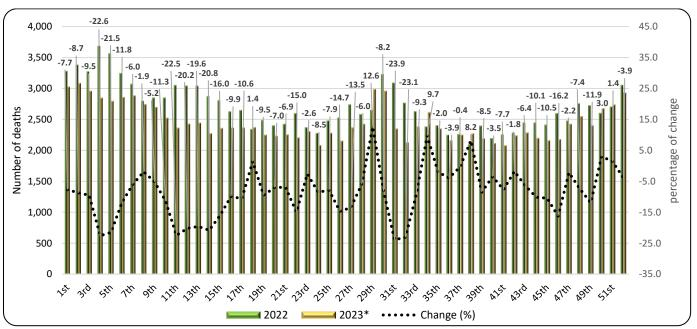


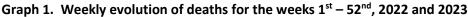
HELLENIC STATISTICAL AUTHORITY

DATA ON WEEKLY DEATHS: Period 1st to 52nd week, 2023

The Hellenic Statistical Authority (ELSTAT) announces the provisional statistical data depicting the weekly evolution of death counts for the period from the first (1^{st}) to the last (52^{nd}) week of 2023 (2/1/2023 - 31/12/2023). Data refer to the deaths that occurred in the Greek territory during that period due to various causes including deaths attributed to Covid-19.

The data included in this publication are compiled within the framework of the Vital Statistics Survey, are drawn from civil registry acts as submitted by Municipal Authorities and refer to vital events declared and registered until the date of data transmission. Overdue registrations of deaths are integrated at a later stage on the date of occurrence. According to these data, the number of deaths in Greece during the fifty-two (52) weeks of 2023 (2/1/2023 – 31/12/2023) amounted to 127,581 (64,655 men and 62,926 women), whereas during the corresponding period of 2022 (3/1/2022 – 1/1/2023) had amounted to 140,342 (70,588 men and 69,754 women) recording a decrease of 12,761 deaths (-9.1%). A decrease of 2,894 deaths (-2.2%) is recorded compared to the average of the fifty-two (52) week cumulative deaths for the six-year period 2017 – 2022 (130,475 deaths). The corresponding annual rates of change for the period 2017 - 2022 amount to -2.3% in 2022 compared to 2021 (143,668), 10.3% in 2021 compared to 2020 (130,283), 4.6% in 2020 compared to 2019 (124,538), 3.8% in 2019 compared to 2018 (119,952) and -3.3% in 2018 compared to 2017 (124,069). Comparisons to previous years are based on 52 weeks totals, given that according to the ISO8601 international standard of dates, the years 2017, 2018, 2019, 2021, 2022 and 2023 enumerate 52 weeks, whereas the year 2020 enumerates 53 weeks. (Tables 1, 2, 3 and 4).





*Provisional data

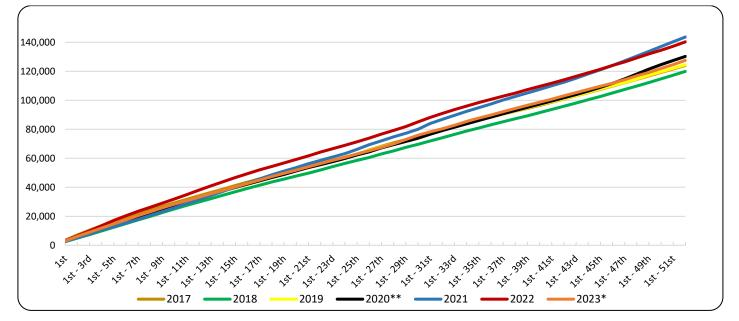
Information on methodological issues: Population, Employment and Cost of Living Statistics Division Population and Migration Statistics Section Thymoglou Georgia, tel: +30 213 135 2175, *e-mail: <u>a.thymoglou@statistics.gr</u>* Christou Christos, tel: +30 213 135 2884, *e-mail : <u>c.christou@statistics.gr</u>* Information on data provision: tel: +30 213 135 2022, 2308, 2310 e-mail: <u>data.dissem@statistics.gr</u>

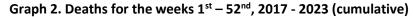
Week 1 st 2 nd 3 rd 4 th 5 th 6 th 7 th 8 th 9 th 10 th 11 th 12 th 15 th 16 th 17 th 12 th 13 th 12 th	2022 3,276 3,378 3,270 3,679 3,561 3,242 3,069 2,797 2,847 2,848 3,049 3,042 3,400 2,486 3,242 3,402 2,423 3,042 3,402 3,423 3,4	2023* 3,025 3,085 2,960 2,848 2,797 2,858 2,858 2,858 2,854 2,743 2,698 2,525 2,363 2,428 2,424 2,424 2,274 2,359 2,365 2,366 2,372	Change (%) -7.7 -8.7 -9.5 -22.6 -21.5 -21.5 -11.8 -6.0 -1.9 -5.2 -11.3 -5.2 -11.3 -22.5 -20.2 -19.6 -20.8 -16.0 -9.9 -10.6
3rd 4th 5th 6th 7th 8th 9th 10th 11th 12th 13th 14th 15th 16th 17th 18th 19th 20th	3,378 3,270 3,679 3,561 3,242 3,069 2,797 2,847 2,848 3,049 3,042 3,038 2,872 2,807 2,626 2,647 2,340 2,486 2,399	3,085 2,960 2,848 2,797 2,858 2,858 2,884 2,743 2,698 2,525 2,363 2,428 2,428 2,444 2,274 2,359 2,365 2,365 2,366	-9.5 -22.6 -21.5 -11.8 -6.0 -1.9 -5.2 -11.3 -22.5 -20.2 -19.6 -20.8 -20.8 -16.0 -9.9
3rd 4th 5th 6th 7th 8th 9th 10th 11th 12th 13th 14th 15th 16th 17th 18th 19th 20th	3,270 3,679 3,561 3,242 3,069 2,797 2,847 2,848 3,049 3,042 3,038 2,872 2,807 2,626 2,647 2,340 2,486 2,399	2,960 2,848 2,797 2,858 2,884 2,743 2,698 2,525 2,363 2,428 2,424 2,444 2,274 2,359 2,365 2,365	-9.5 -22.6 -21.5 -11.8 -6.0 -1.9 -5.2 -11.3 -22.5 -20.2 -19.6 -20.8 -20.8 -16.0 -9.9
4 th 5 th 6 th 7 th 8 th 9 th 10 th 11 th 12 th 13 th 15 th 16 th 17 th 18 th 19 th	3,679 3,561 3,242 3,069 2,797 2,847 2,848 3,049 3,042 3,038 2,872 2,807 2,626 2,647 2,340 2,486 2,399	2,848 2,797 2,858 2,884 2,743 2,698 2,525 2,363 2,428 2,428 2,444 2,274 2,359 2,365 2,365 2,365	-22.6 -21.5 -11.8 -6.0 -1.9 -5.2 -11.3 -22.5 -20.2 -19.6 -20.8 -16.0 -9.9
5 th 6 th 7 th 8 th 9 th 10 th 11 th 12 th 13 th 15 th 16 th 17 th 18 th 19 th 20 th	3,561 3,242 3,069 2,797 2,847 2,848 3,049 3,042 3,038 2,872 2,807 2,626 2,647 2,340 2,486 2,399	2,797 2,858 2,884 2,743 2,698 2,525 2,363 2,428 2,428 2,444 2,274 2,359 2,365 2,365 2,366	-21.5 -11.8 -6.0 -1.9 -5.2 -11.3 -22.5 -20.2 -19.6 -20.8 -16.0 -9.9
6 th 7 th 8 th 9 th 10 th 11 th 12 th 13 th 14 th 15 th 16 th 17 th 18 th 19 th 20 th	3,242 3,069 2,797 2,847 2,848 3,049 3,042 3,038 2,872 2,807 2,626 2,647 2,340 2,340 2,486 2,399	2,858 2,884 2,743 2,698 2,525 2,363 2,428 2,424 2,444 2,274 2,359 2,365 2,365 2,366	-11.8 -6.0 -1.9 -5.2 -11.3 -22.5 -20.2 -19.6 -20.8 -16.0 -9.9
7 th 8 th 9 th 10 th 11 th 12 th 13 th 15 th 16 th 17 th 18 th 19 th 20 th	3,069 2,797 2,847 2,848 3,049 3,042 3,038 2,872 2,807 2,626 2,647 2,340 2,486 2,399	2,884 2,743 2,698 2,525 2,363 2,428 2,424 2,444 2,274 2,359 2,365 2,365 2,366	-6.0 -1.9 -5.2 -11.3 -22.5 -20.2 -19.6 -20.8 -20.8 -16.0 -9.9
8th 9th 10th 11th 12th 13th 14th 15th 16th 17th 18th 19th 20th	2,797 2,847 2,848 3,049 3,042 3,038 2,872 2,807 2,626 2,647 2,340 2,486 2,399	2,743 2,698 2,525 2,363 2,428 2,444 2,274 2,359 2,365 2,365 2,366	-1.9 -5.2 -11.3 -22.5 -20.2 -19.6 -20.8 -16.0 -9.9
9 th 10 th 11 th 12 th 13 th 13 th 14 th 15 th 16 th 17 th 18 th 19 th 20 th	2,847 2,848 3,049 3,042 3,038 2,872 2,807 2,626 2,647 2,340 2,486 2,399	2,698 2,525 2,363 2,428 2,444 2,274 2,359 2,365 2,365 2,366 2,372	-5.2 -11.3 -22.5 -20.2 -19.6 -20.8 -16.0 -9.9
10 th 11 th 12 th 13 th 13 th 14 th 15 th 16 th 17 th 18 th 19 th 20 th	2,848 3,049 3,042 3,038 2,872 2,807 2,626 2,647 2,340 2,486 2,399	2,525 2,363 2,428 2,444 2,274 2,359 2,365 2,366 2,372	-11.3 -22.5 -20.2 -19.6 -20.8 -16.0 -9.9
11th 12th 13th 14th 15th 16th 17th 18th 19th 20th	3,049 3,042 3,038 2,872 2,807 2,626 2,647 2,340 2,486 2,399	2,363 2,428 2,444 2,274 2,359 2,365 2,366 2,372	-22.5 -20.2 -19.6 -20.8 -16.0 -9.9
12 th 13 th 14 th 15 th 16 th 17 th 18 th 19 th 20 th	3,042 3,038 2,872 2,807 2,626 2,647 2,340 2,486 2,399	2,428 2,444 2,274 2,359 2,365 2,366 2,372	-20.2 -19.6 -20.8 -16.0 -9.9
13 th 14 th 15 th 16 th 17 th 18 th 19 th 20 th	3,038 2,872 2,807 2,626 2,647 2,340 2,486 2,399	2,444 2,274 2,359 2,365 2,366 2,372	-19.6 -20.8 -16.0 -9.9
14 th 15 th 16 th 17 th 18 th 19 th 20 th	2,872 2,807 2,626 2,647 2,340 2,486 2,399	2,274 2,359 2,365 2,366 2,372	-20.8 -16.0 -9.9
15 th 16 th 17 th 18 th 19 th 20 th	2,807 2,626 2,647 2,340 2,486 2,399	2,359 2,365 2,366 2,372	-16.0 -9.9
16 th 17 th 18 th 19 th 20 th	2,626 2,647 2,340 2,486 2,399	2,365 2,366 2,372	-9.9
17 th 18 th 19 th 20 th	2,647 2,340 2,486 2,399	2,366 2,372	
18 th 19 th 20 th	2,340 2,486 2,399	2,372	
19 th 20 th	2,486 2,399		1.4
20 th	2,399	2,250	-9.5
		2,231	-7.0
	2.423	2,255	-6.9
22 nd	2,597	2,207	-15.0
23 rd	2,369	2,308	-2.6
24 th	2,276	2,083	-8.5
25 th	2,477	2,282	-7.9
26 th	2,526	2,154	-14.7
27 th	2,740	2,369	-13.5
28 th	2,580	2,425	-6.0
29 th	2,652	2,987	12.6
30 th	3,224	2,959	-8.2
31 st	3,089	2,350	-23.9
32 nd	2,766	2,126	-23.1
33 rd	2,627	2,383	-9.3
34 th	2,383	2,615	9.7
35 th	2,399	2,350	-2.0
36 th	2,248	2,160	-3.9
37 th	2,261	2,251	-0.4
38 th	2,098	2,270	8.2
39 th	2,394	2,190	-8.5
40 th	2,193	2,116	-3.5
41 st	2,253	2,080	-7.7
42 nd	2,282	2,240	-1.8
43 rd	2,444	2,287	-6.4
44 th	2,447	2,199	-10.1
45 th	2,414	2,160	-10.5
46 th	2,597	2,177	-16.2
47 th	2,479	2,425	-2.2
48 th	2,754	2,549	-7.4
49 th	2,724	2,400	-11.9
50 th	2,599	2,678	3.0
50°	2,703	2,740	1.4
52 nd	3,051	2,931	-3.9
Total	140,342	127,581	-9.1

Table 1. Weekly evolution of deaths, 2022 and 2023

According to the above data, for the fifty-two (52) weeks of 2023 compared to the corresponding period of 2022, a decrease of deaths is observed for 46 weeks, and an increase for 6 weeks. The most notable decreases are observed for the 31^{st} (31/7/2023 - 6/8/2023), the 32^{nd} (7/8/2023 - 13/8/2023) and the 4^{th} week (23/1/2023 - 6/8/2023).

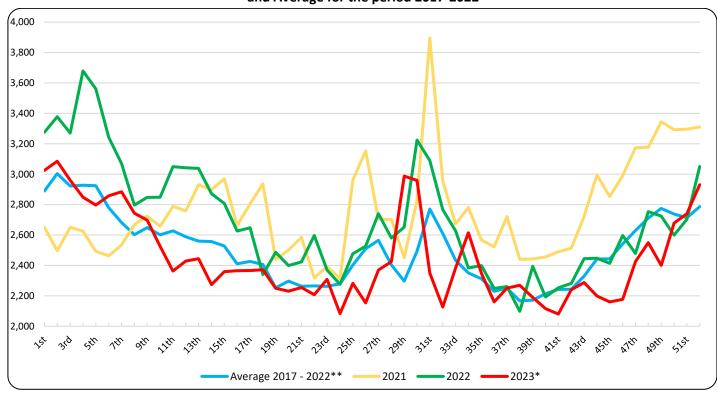
29/1/2023) by 23.9%, 23.1% and 22.6% respectively, whereas the most notable increases are observed for the 29th (17/7/2023 - 23/7/2023), the 34th (21/8/2023 - 27/8/2023) and the 38th week (18/9/2023 - 24/9/2023) by 12.6%, 9.7% and 8.2% respectively. It should be noted that data are updated after integration of more recent data or upon revision of already transmitted data by the Registry Offices. Consequently, data may differ from those already announced in previous publications.





*Provisional data

**Calculations are based on 52 weeks totals as, according to the ISO8601 international standard of dates, the years 2017, 2018, 2019, 2021, 2022 and 2023 enumerate 52 weeks, whereas the year 2020 enumerates 53 weeks.



Graph 3. Deaths by week for the weeks 1st – 52nd, 2021, 2022, 2023 and Average for the period 2017-2022

*Provisional data

**Calculations are based on 52 weeks totals as, according to the ISO8601 international standard of dates, the years 2017, 2018, 2019, 2021, 2022 and 2023 enumerate 52 weeks, whereas the year 2020 enumerates 53 weeks.

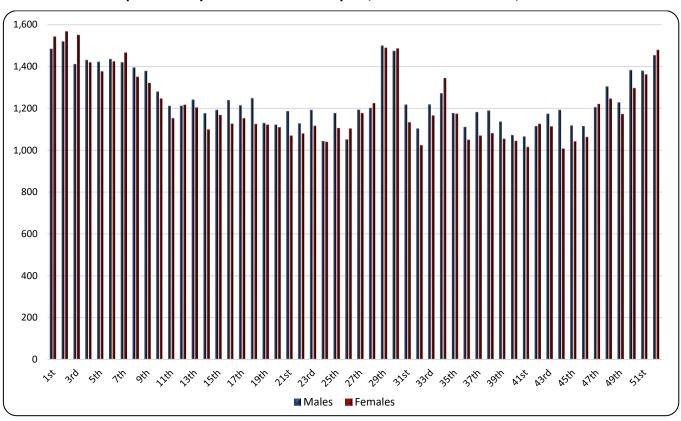
Table 2. Deaths for the weeks $1^{st} - 52^{nd}$, 2017 - 2023 (cumulative)

Week	2017	2018	2019	2020**	2021	2022	2023*	Average 2017 - 2022
1 st	3,425	2,533	2,706	2,749	2,650	3,276	3,025	2,890
1 st - 2 nd	7,105	4,986	5,811	5,659	5,147	6,654	6,110	5,894
1 st - 3 rd	10,469	7,331	8,850	8,522	7,798	9,924	9,070	8,816
1 st - 4 th	13,551	9,879	11,710	11,294	10,423	13,603	11,918	11,743
1 st - 5 th	16,553	12,484	14,603	14,284	12,916	17,164	14,715	14,667
1 st - 6 th	19,343	15,041	17,375	17,133	15,379	20,406	17,573	17,446
1 st - 7 th	22,018	17,510	19,938	19,915	17,914	23,475	20,457	20,128
1 st - 8 th	24,541	20,003	22,598	22,385	20,582	26,272	23,200	22,730
1 st - 9 th	26,940	22,613	25,367	24,928	23,306	29,119	25,898	25,379
1 st - 10 th	29,345	25,145	27,886	27,572	25,963	31,967	28,423	27,980
1 st - 11 th	31,789	27,560	30,356	30,168	28,751	35,016	30,786	30,607
1 st - 12 th	34,247	29,890	32,747	32,718	31,510	38,058	33,214	33,195
1 st - 13 th	36,500	32,255	35,079	35,157	34,440	41,096	35,658	35,755
1 st - 14 th	38,863	34,596	37,492	37,611	37,338	43,968	37,932	38,311
1 st - 15 th	41,226	36,945	39,804	39,973	40,309	46,775	40,291	40,839
1 st - 16 th	43,593	39,264	42,024	42,241	42,972	49,401	42,656	43,249
1 st - 17 th	45,918	41,439	44,427	44,446	45,777	52,048	45,022	45,676
1 st - 18 th	48,183	43,665	46,787	46,753	48,714	54,388	47,394	48,082
1 st - 19 th	50,342	45,645	49,110	48,880	51,153	56,874	49,644	50,334
1 st - 20 th	52,372	47,757	51,378	51,352	53,654	59,273	51,875	52,631
1 st - 21 st	54,385	49,778	53,588	53,681	56,238	61,696	54,130	54,894
1 st - 22 nd	56,597	52,001	55,869	55,644	58,556	64,293	56,337	57,160
1 st - 23 rd	58,718	54,303	58,154	57,745	60,949	66,662	58,645	59,422
1 st - 24 th	60,854	56,491	60,700	59,956	63,263	68,938	60,728	61,700
1 - 24 1 st - 25 th	63,024	58,571	63,076	62,308	66,223	71,415	63,010	64,103
1 - 25 1 st - 26 th	65,756	60,616	65,495				65,164	66,612
1 st - 20 th				64,488	69,377	73,941		
1 - 27 1 st - 28 th	68,298	62,977	67,872	67,158	72,080	76,681	67,533	69,178
1 st - 29 th	70,716	65,137	70,130	69,462	74,782	79,261	69,958	71,581
1 - 29 1 st - 30 th	72,806 74,949	67,493 69,688	72,227 74,564	71,598	77,233	81,913 85 127	72,945 75,904	73,878
1 st - 31 st			-	73,835	80,060	85,137		76,372
1 st - 31 nd	77,256	71,919	76,950	76,549 79,078	83,955	88,226	78,254	79,143
1 st - 33 rd	79,982	74,207	79,341		86,909	90,992	80,380	81,752
	82,270	76,492	81,702	81,446	89,582	93,619	82,763	84,185
1 st - 34 th 1 st - 35 th	84,322	78,752	83,966	83,807	92,363	96,002	85,378	86,535
1 st - 36 th	86,398	80,930	86,322	86,105	94,930	98,401	87,728	88,848
	88,374	83,126	88,444	88,421	97,452	100,649	89,888	91,078
1 st - 37 th	90,474	85,189	90,528	90,695	100,173	102,910	92,139	93,328
1 st - 38 th	92,454	87,289	92,638	92,970	102,613	105,008	94,409	95,495
1 st - 39 th	94,380	89,311	94,725	95,126	105,055	107,402	96,599	97,667
1 st - 40 th	96,456	91,487	96,883	97,350	107,511	109,595	98,715	99,880
1 st - 41 st	98,641	93,731	98,953	99,563	110,000	111,848	100,795	102,123
1 st - 42 nd	100,871	95,895	101,076	101,707	112,514	114,130	103,035	104,366
1 st - 43 rd	103,028	98,156	103,246	103,931	115,236	116,574	105,322	106,695
1 st - 44 th	105,242	100,457	105,529	106,344	118,231	119,021	107,521	109,137
1 st - 45 th	107,552	102,689	107,832	108,893	121,084	121,435	109,681	111,581
1 st - 46 th	109,818	105,081	110,048	111,678	124,074	124,032	111,858	114,122
1 st - 47 th	112,137	107,519	112,264	114,827	127,248	126,511	114,283	116,751
1 st - 48 th	114,473	109,831	114,659	118,125	130,425	129,265	116,832	119,463
1 st - 49 th	116,751	112,282	117,171	121,463	133,769	131,989	119,232	122,238
1 st - 50 th	119,206	114,785	119,634	124,578	137,062	134,588	121,910	124,976
1 st - 51 st	121,573	117,320	122,079	127,516	140,358	137,291	124,650	127,690
1 st - 52 nd	124,069	119,952	124,538	130,283	143,668	140,342	127,581	130,475
1 st – 53 rd	-	-	-	132,969	-	-	-	-
Change (%)** *Provisional data		-3.3	3.8	4.6	10.3	-2.3	-9.1	

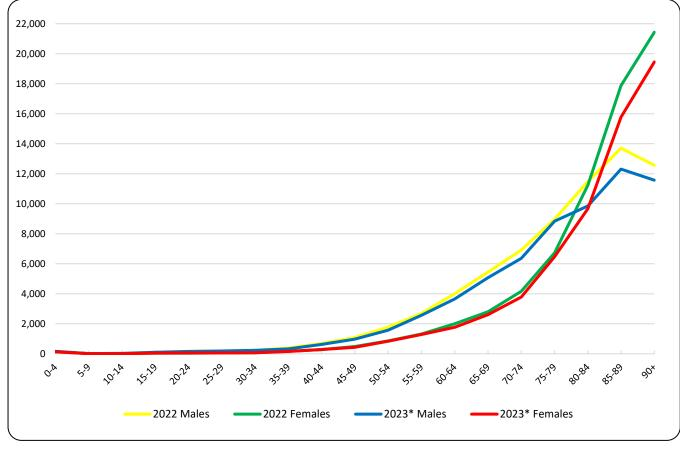
**Calculations are based on 52 weeks totals as, according to the ISO8601 international standard of dates, the years 2017, 2018, 2019, 2021, 2022 and 2023 enumerate 52 weeks whereas, the year 2020 enumerates 53 weeks.

Week	Total	Males	Females
1 st	3,025	1,483	1,542
2 nd	3,085	1,518	1,567
3 rd	2,960	1,410	1,550
4 th	2,848	1,429	1,419
5 th	2,797	1,421	1,376
6 th	2,858	1,434	1,424
7 th	2,884	1,418	1,466
8 th	2,743	1,393	1,350
9 th	2,698	1,377	1,321
10 th	2,525	1,278	1,247
11 th	2,363	1,210	1,153
12 th	2,428	1,211	1,217
13 th	2,444	1,240	1,204
14 th	2,274	1,175	1,099
15 th	2,359	1,191	1,168
16 th	2,365	1,238	1,127
17 th	2,366	1,213	1,153
18 th	2,372	1,247	1,125
19 th	2,372	1,128	1,123
20 th	2,230	1,121	1,110
20 21 st	2,255	1,121	1,070
21 nd	2,207	1,127	1,080
23 rd	2,207	1,121	1,080
23 24 th	2,083	1,043	1,040
25 th			
25 th	2,282 2,154	1,176 1,050	1,106 1,104
20 ²⁰			
28 th	2,369	1,192	1,177
28 29 th	2,425 2,987	1,200	1,225
30 th		1,498	1,489
31 st	2,959	1,473	1,486
32 nd	2,350	1,216 1,102	1,134
33 rd	2,126		1,024
34 th	2,383	1,217 1,271	1,166
35 th	2,615		1,344
35 36 th	2,350	1,176	1,174
30 th	2,160	1,110	1,050
37 th	2,251	1,181	1,070
39 th	2,270	1,188	1,082
40 th	2,190	1,135	1,055
	2,116	1,071	1,045
41 st 42 nd	2,080	1,064	1,016
	2,240	1,114	1,126
43 rd	2,287	1,173	1,114
44 th	2,199	1,191	1,008
45 th	2,160	1,117	1,043
46 th	2,177	1,114	1,063
47 th	2,425	1,204	1,221
48 th	2,549	1,303	1,246
49 th	2,400	1,227	1,173
50 th	2,678	1,381	1,297
51 st	2,740	1,378	1,362
52 nd	2,931	1,452	1,479
Total	127,581	64,655	62,926
*Provisional data	127,501	04,055	02,920

Table 3. Weekly evolution of deaths by sex, for the weeks $1^{st} - 52^{nd}$, 2023*



Graph 4. Weekly evolution of deaths by sex, for the weeks 1st – 52nd, 2023*



Graph 5. Deaths by age group and sex, $1^{st} - 52^{nd}$ week, 2022 and 2023

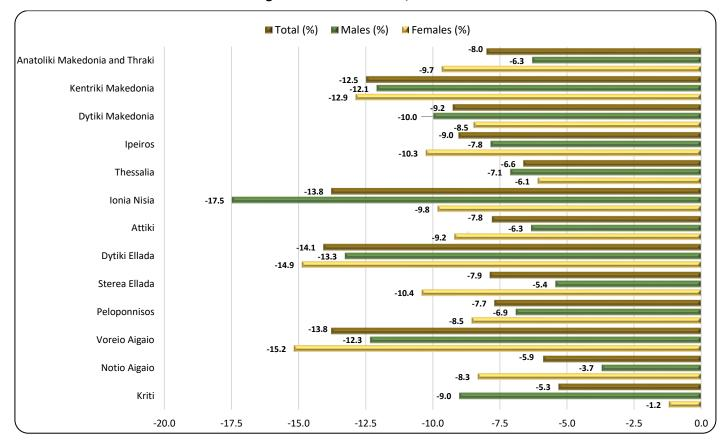
*Provisional data

	2022			2023*				
Age Group	Total	Males	Females	Total	Males	Females		
0 - 4	295	156	139	306	172	134		
5 - 9	30	15	15	26	17	9		
10 - 14	42	27	15	37	25	12		
15 - 19	129	94	35	148	99	49		
20 - 24	208	168	40	215	158	57		
25 - 29	250	185	65	241	185	56		
30 - 34	305	232	73	307	232	75		
35 - 39	559	387	172	487	327	160		
40 - 44	978	690	288	912	626	286		
45 - 49	1,570	1,087	483	1,417	980	437		
50 - 54	2,643	1,783	860	2,407	1,573	834		
55 - 59	4,005	2,687	1,318	3,853	2,567	1,286		
60 - 64	6,010	4,009	2,001	5,420	3,655	1,765		
65 - 69	8,243	5,443	2,800	7,690	5,077	2,613		
70 - 74	11,086	6,918	4,168	10,154	6,370	3,784		
75 - 79	15,705	8,972	6,733	15,319	8,845	6,474		
80 - 84	22,713	11,470	11,243	19,525	9,854	9,671		
85 - 89	31,576	13,705	17,871	28,082	12,310	15,772		
90+	33,995	12,560	21,435	31,018	11,567	19,451		
Unknown	0	0	0	17	16	1		
Total	140,342	70,588	69,754	127,581	64,655	62,926		

Table 4. Deaths by age group and sex, weeks 1st – 52nd 2022 and 2023

As regards the breakdown of data by age group, during the fifty-two (52) weeks of 2023 compared to the corresponding period of 2022, a decrease of deaths is observed for most age groups, with the highest decreases, in absolute figures, being observed for the age groups 85 to 89 (-3,494 deaths), 80 to 84 (-3,188 deaths) and over 90 (-2,977 deaths) (Table 4).

Graph 6. Annual change of deaths 2023*/2022 (%) by sex and Region of usual residence, weeks 1st – 52nd



*Provisional data

Table 5. Annual change of deaths 2023/2022 (%) by sex and Region of usual residence, weeks 1st – 52nd

Desien	2022			2023*			Change (%)		
Region	Total	Males	Females	Total	Males	Females	Total	Males	Females
Anatoliki Makedonia and Thraki	8,338	4,145	4,193	7,672	3,884	3,788	-8.0	-6.3	-9.7
Kentriki Makedonia	24,890	12,478	12,412	21,785	10,970	10,815	-12.5	-12.1	-12.9
Dytiki Makedonia	3,850	1,985	1,865	3,494	1,787	1,707	-9.2	-10.0	-8.5
Ipeiros	4,538	2,295	2,243	4,128	2,115	2,013	-9.0	-7.8	-10.3
Thessalia	10,113	5,202	4,911	9,444	4,832	4,612	-6.6	-7.1	-6.1
Ionia Nisia	2,933	1,517	1,416	2,529	1,252	1,277	-13.8	-17.5	-9.8
Attiki	47,496	23,371	24,125	43,798	21,890	21,908	-7.8	-6.3	-9.2
Dytiki Ellada	9,250	4,650	4,600	7,949	4,033	3,916	-14.1	-13.3	-14.9
Sterea Ellada	7,625	3,886	3,739	7,025	3,675	3,350	-7.9	-5.4	-10.4
Peloponnisos	8,497	4,400	4,097	7,843	4,096	3,747	-7.7	-6.9	-8.5
Voreio Aigaio	2,577	1,265	1,312	2,222	1,109	1,113	-13.8	-12.3	-15.2
Notio Aigaio	3,215	1,700	1,515	3,026	1,637	1,389	-5.9	-3.7	-8.3
Kriti	7,020	3,694	3,326	6,647	3,361	3,286	-5.3	-9.0	-1.2
Unknown	0	0	0	19	14	5	-	-	-
Total	140,342	70,588	69,754	127,581	64,655	62,926	-9.1	-8.4	-9.8
Abroad	879	578	301	922	624	298	4.9	8.0	-1.0

*Provisional data

As regards the breakdown of data by place of usual residence of the deceased person, during the fifty-two (52) weeks of 2023, a decrease of deaths is observed in all thirteen (13) Regions of the Country, compared to the corresponding period of 2022. The most notable decreases, in absolute figures, are observed in the Regions of Attiki, Kentriki Makedonia and Dytiki Ellada by 3,698, 3,105 and 1,301 deaths respectively (Graph 6, Table 5).

EXPLANATORY NOTES

Vital For the Vital statistics Survey, data are drawn from civil registry acts edited by the Municipal
 Statistics- Authorities. Data presented in this publication refer to the weekly evolution of death counts according to the international standard of weeks ISO8601. This is a data processing for the purpose of depicting, even using provisional data, the evolution of deaths in the Country and timely recording deaths of mortality levels in relation to basic demographic variables.

 Reference
 2022: 3/1/2022 - 1/1/2023

 periods
 2023: 2/1/2023 - 31/12/2023

other causes, Covid-19 included.

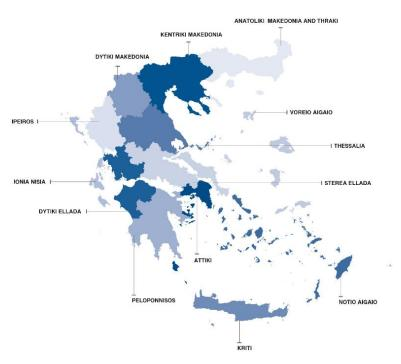
LegalLaw 344/76 concerning the "Registration of vital events" which lays down the obligations of the CivilFrameworkRegister Offices to collect and then transmit the data, as well as by Law 3832/2010 on the "Greek
Statistical System", both as amended.

Coverage The Vital Statistics survey is an exhaustive survey and covers all deaths of usual resident population that occur in the Greek territory.

Definitions All deaths of usual residents taking place in the Greek territory are recorded, regardless of the cause of death. Deaths of usual resident population of other countries are also recorded but not counted. The deaths of migrant-refugees during their attempt to approach European countries are not included.
 Causes of death are defined according to the International Statistical Classification of Diseases and Related Health Problems (ICD-10) and basic categories are Diseases of the Circulatory System, Diseases of the Respiratory System, Neoplasms, Infectious and Parasitic Diseases, Violent deaths and

Methodology Data on deaths and vital statistics undergo the necessary quality checks, are processed, and presented in the form of tables.

Geographical Geographical classification is based on the Nomenclature of Territorial Units for Statistics (NUTS). **classification** Data are disseminated at Country and Region (NUTS2) level.



Map of the Regions (NUTS2) of Greece

International Standard of

According to the international standard ISO8601 the fifty-two (52) weeks of 2022 and 2023 are defined as follows:

Dates

WEEK	2022	2023
1 st	3/1/2022 - 9/1/2022	2/1/2023 - 8/1/2023
2 nd	10/1/2022 - 16/1/2022	9/1/2023 - 15/1/2023
3 rd	17/1/2022 - 23/1/2022	16/1/2023 - 22/1/2023
4 th	24/1/2022 - 30/1/2022	23/1/2023 - 29/1/2023
5 th	31/1/2022 - 6/2/2022	30/1/2023 - 5/2/2023
6 th	7/2/2022 - 13/2/2022	6/2/2023 - 12/2/2023
7 th	14/2/2022 - 20/2/2022	13/2/2023 - 19/2/2023
8 th	21/2/2022 - 27/2/2022	20/2/2023 - 26/2/2023
9 th	28/2/2022 - 6/3/2022	27/2/2022 - 5/3/2023
10 th	7/3/2022 - 13/3/2022	6/3/2023 - 12/3/2023
10 11 th	14/3/2022 - 20/3/2022	13/3/2023 - 19/3/2023
12 th	21/3/2022 - 27/3/2022	20/3/2023 - 26/3/2023
12 13 th	28/3/2022 - 3/4/2022	27/3/2023 - 2/4/2023
14 th	4/4/2022 - 10/4/2022	3/4/2023 - 9/4/2023
14 15 th	11/4/2022 - 17/4/2022	
15 th		10/4/2023 - 16/4/2023
16 17 th	18/4/2022 - 24/4/2022	17/4/2023 - 23/4/2023
	25/4/2022 - 1/5/2022	24/4/2023 - 30/4/2023
18 th	2/5/2022 - 8/5/2022	1/5/2023 - 7/5/2023
19 th	9/5/2022 - 15/5/2022	8/5/2023 - 14/5/2023
20 th	16/5/2022 - 22/5/2022	15/5/2023 - 21/5/2023
21 st	23/5/2022 - 29/5/2022	22/5/2023 - 28/5/2023
22 nd	30/5/2022 - 5/6/2022	29/5/2023 - 4/6/2023
23 rd	6/6/2022 - 12/6/2022	5/6/2023 - 11/6/2023
24 th	13/6/2022 - 19/6/2022	12/6/2023 - 18/6/2023
25 th	20/6/2022 - 26/6/2022	19/6/2023 - 25/6/2023
26 th	27/6/2022 - 3/7/2022	26/6/2023 - 2/7/2023
27 th	4/7/2022 - 10/7/2022	3/7/2023 - 9/7/2023
28 th	11/7/2022 - 17/7/2022	10/7/2023 - 16/7/2023
29 th	18/7/2022 - 24/7/2022	17/7/2023 - 23/7/2023
30 th	25/7/2022 - 31/7/2022	24/7/2023 - 30/7/2023
31 st	1/8/2022 - 7/8/2022	31/7/2023 - 6/8/2023
32 nd	8/8/2022 - 14/8/2022	7/8/2023 - 13/8/2023
33 rd	15/8/2022 - 21/8/2022	14/8/2023 - 20/8/2023
34 th	22/8/2022 - 28/8/2022	21/8/2023 - 27/8/2023
35 th	29/8/2022 - 4/9/2022	28/8/2023 - 3/9/2023
36 th	5/9/2022 - 11/9/2022	4/9/2023 - 10/9/2023
37 th	12/9/2022 - 18/9/2022	11/9/2023 - 17/9/2023
38 th	19/9/2022 - 25/9/2022	18/9/2023 - 24/9/2023
39 th	26/9/2022 - 2/10/2022	25/9/2023 - 1/10/2023
40 th	3/10/2022 - 9/10/2022	2/10/2023 - 8/10/2023
41 st	10/10/2022 - 16/10/2022	9/10/2023 - 15/10/2023
42 nd	17/10/2022 - 23/10/2022	16/10/2023 - 22/10/2023
43 rd	24/10/2022 - 30/10/2022	23/10/2023 - 29/10/2023
44 th	31/10/2022 - 6/11/2022	30/10/2023 - 5/11/2023
45 th	7/11/2022 - 13/11/2022	6/11/2023 - 12/11/2023
46 th	14/11/2022 - 20/11/2022	13/11/2023 - 19/11/2023
47 th	21/11/2022 - 27/11/2022	20/11/2023 - 26/11/2023
48 th	28/11/2022 - 4/12/2022	27/11/2023 - 3/12/2023
40 th	5/12/2022 - 11/12/2022	4/12/2023 - 10/12/2023
50 th	12/12/2022 - 18/12/2022	11/12/2023 - 17/12/2023
50 51 st	12/12/2022 - 18/12/2022	18/12/2023 - 24/12/2023
52 nd	26/12/2022 - 23/12/2022	25/12/2023 - 31/12/2023
-	20/12/2022 - 1/1/2023	

References

More information on deaths and Vital Statistics is available on the website of ELSTAT: <u>https://www.statistics.gr/en/home/</u> following the link: Statistics, Population and Social Conditions, Demography.