

GREEK MERCHANT FLEET: November 2023 (Provisional data)

The Hellenic Statistical Authority (ELSTAT) announces data on the Greek Merchant Fleet (for vessels of 100 GRT¹) for November 2023. Particularly:

- The Greek Merchant Fleet decreased by 0.1% in November 2023 compared with November 2022. A decrease of 0.6% was recorded in November 2022 compared with November 2021 (Table 1).
- The gross tonnage of the Greek Merchant Fleet, for vessels of 100 GRT and over, recorded a decrease of 2.8% in November 2023 compared with November 2022. A decrease of 2.3% was recorded in November 2022 compared with November 2021 (Table 1).

1,845 44,000 43,500 1,840 43,000 42,500 1,835 42,000 1,830 **Number of Ships** 41,500 41,000 1,825 40,500 1,820 40,000 39,500 1,815 39,000 1,810 38,500 38,000 1,805 37,500 1,800 37,000 2021 Number of Ships Tonnage

Graph 1: Greek Merchant ships of 100 GRT and over: January 2021- November 2023

Information on methodological issues:

Division of Sectoral Statistics Section of Transport Statistics E. Kleftogianni, F. Georgakopoulou Tel: +30 213 135 3087, +30 213 135 3090

E mail: e.kleftogianni@statistics.gr f.georgakopoulou@statistics.gr

¹**GRT:** Gross Tonnage

Information for data provision:

Tel. +30 213 135 2023

E mail:data.dissem@statistics.gr

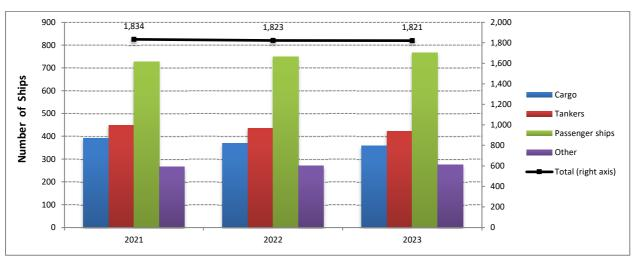
1

Table 1: Number and tonnage of Greek Merchant ships of 100 GRT and over, by types of ships, November 2021 – 2023

November											
	2021		2022*		Change % 2022/2021		2023		Change % 2023/2022		
Types of ships	Number of Ships	Tonnage (GRT)	Number of Ships	Tonnage (GRT)	Number of Ships	Tonnage (GRT)	Number of Ships	Tonnage (GRT)	Number of Ships	Tonnage (GRT)	
Total:	1,834	39,297,191	1,823	38,396,981	-0.6	-2.3	1,821	37,333,478	-0.1	-2.8	
Cargo	391	11,445,647	369	10,808,900	-5.6	-5.6	358	10,290,442	-3.0	-4.8	
Tankers	449	26,451,345	436	26,176,321	-2.9	-1.0	423	25,643,365	-3.0	-2.0	
Passenger ships	728	1,284,498	748	1,270,583	2.7	-1.1	766	1,255,658	2.4	-1.2	
Other	266	115,701	270	141,177	1.5	22.0	274	144,013	1.5	2.0	

^{*} revised data

Graph 2a: Number of Greek Merchant ships of 100 GRT and over, by types of ships, November 2021 – 2023



Graph 2b: Tonnage of Greek Merchant Ships of 100 GRT and over, by types of ships, November 2021 – 2023

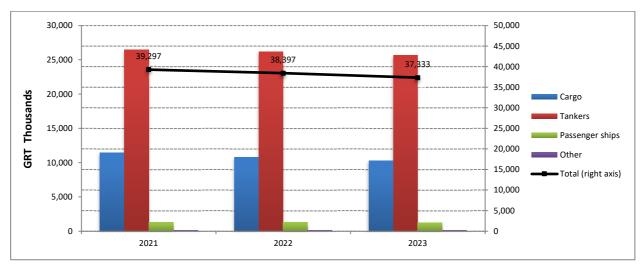


Table 2: Distribution of the Greek Merchant ships of 100 GRT and over, by tonnage groups, November 2021 – 2023

November											
	2	2021	2022*		Change % 2022/2021		2023		Change % 2023/2022		
Tonnage	Number	Tonnage	Number	Tonnage	Number	Tonnage	Number	Tonnage	Number	Tonnage	
Groups	of Ships	(GRT)	of Ships	(GRT)	of Ships	(GRT)	of Ships	(GRT)	of Ships	(GRT)	
Total:	1,834	39,297,191	1,823	38,396,981	-0.6	-2.3	1,821	37,333,478	-0.1	-2.8	
[100-500)	836	205,341	855	208,997	2.3	1.8	869	211,867	1.6	1.4	
[500-3,000)	353	444,599	342	429,480	-3.1	-3.4	346	437,388	1.2	1.8	
[3,000-7,000)	75	335,068	77	340,980	2.7	1.8	78	348,332	1.3	2.2	
[7,000-10,000)	23	195,082	25	209,666	8.7	7.5	24	200,542	-4.0	-4.4	
[10,000-20,000)	50	729,861	49	709,898	-2.0	-2.7	48	688,045	-2.0	-3.1	
[20,000-30,000)	61	1,605,640	63	1,669,686	3.3	4.0	57	1,509,540	-9.5	-9.6	
[30,000+	436	35,781,600	412	34,828,274	-5.5	-2.7	399	33,937,764	-3.2	-2.6	

^{*} revised data

Graph 3: Distribution of Greek Merchant ships of 100 GRT and over, by tonnage groups, November 2021 – 2023

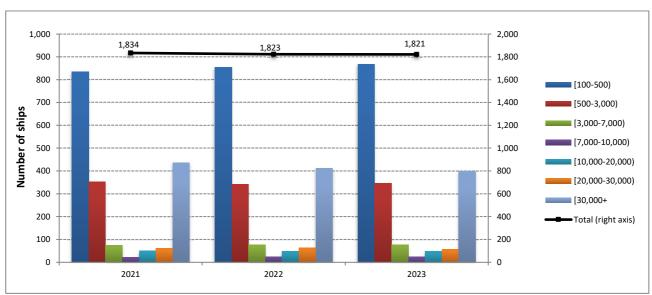
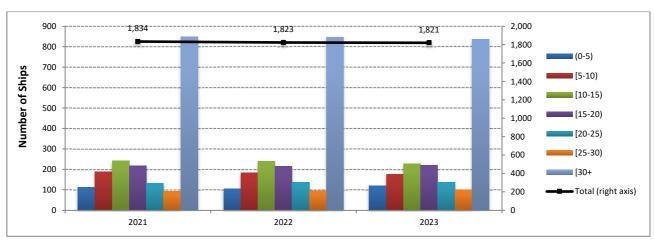


Table 3: Distribution of Greek Merchant ships of 100 GRT and over, by age groups, November 2021 – 2023

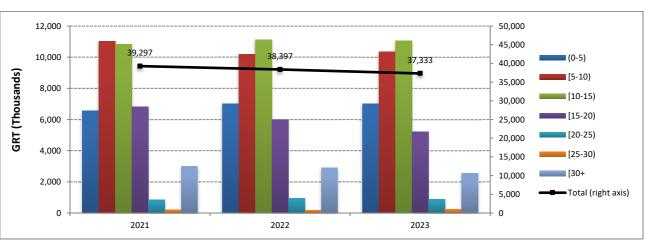
November											
2021			2022*		Change % 2022/2021		2023		Change % 2023/2022		
Age Groups	Number of Ships	Tonnage (GRT)	Number of Ships	Tonnage (GRT)	Number of Ships	Tonnage (GRT)	Number of Ships	Tonnage (GRT)	Number of Ships	Tonnage (GRT)	
Total:	1,834	39,297,191	1,823	38,396,981	-0.6	-2.3	1,821	37,333,478	-0.1	-2.8	
(0-5)	112	6,572,445	105	7,024,472	-6.3	6.9	121	7,009,265	15.2	-0.2	
[5-10)	188	11,023,031	183	10,199,185	-2.7	-7.5	177	10,359,934	-3.3	1.6	
[10-15)	242	10,837,387	239	11,132,202	-1.2	2.7	228	11,049,586	-4.6	-0.7	
[15-20)	218	6,812,422	215	5,992,771	-1.4	-12.0	220	5,226,769	2.3	-12.8	
[20-25)	133	862,418	138	957,955	3.8	11.1	137	878,816	-0.7	-8.3	
[25-30)	93	201,608	96	179,711	3.2	-10.9	101	241,190	5.2	34.2	
[30+	848	2,987,880	847	2,910,685	-0.1	-2.6	837	2,567,918	-1.2	-11.8	

^{*} revised data

Graph 4a: Distribution of Greek Merchant ships 100 GRT and over, by age groups, November 2021 – 2023



Graph 4b: Tonnage of Greek Merchant ships of 100 GRT and over, by age groups, November 2021–2023



METHODOLOGICAL NOTES

Survey

Greek The Survey on the Greek Merchant Fleet is conducted on a monthly basis since 1964 without Merchant Fleet any major methodological changes ever since. The purpose of the survey is to fully record statistical data on the number and basic characteristics of the Greek merchant ships, thus depicting the evolution over the course of time of the Greek merchant fleet.

Legal Framework

The survey is conducted in compliance with the joint Ministerial Decision (No 6792/G-81/11-4-97), signed by the Minister of National Economy and the Minister of Mercantile Marine.

Reference Period

The results of the survey refer to the end of November 2023.

Coverage The survey covers all domestic Port Authorities, as well as Greek Consular Port Authorities abroad, which keep ship registers. These Authorities have to send a report on a monthly basis to the Hellenic Statistical Authority (ELSTAT), pertaining to the changes in the Greek merchant ships registered in their ship registers.

Definitions

Merchant ship: Seagoing self-propelled vessel, at least of 10 GRT, designed for the carriage of goods, transport of passengers, for fishing, towing or specially fitted out for other commercial maritime activities.

Greek merchant fleet: The total number of the merchant ships under Greek flag. The Greek flag carried by these ships means that all their maritime activities (subsidies for ship building, cargo limitations and other tax provisions) are governed by commercial and economic rules which are laid down by the respective Greek authorities.

Gross Register Tonnage (GRT): Refers to the spaces within the hull and of the enclosed spaces above the deck which are available for carrying goods, food, passengers and crew, GRT is equal to the volume of 100 cubic feet or 2.83 m³.

Net Register Tonnage (NRT): It is derived from the gross tonnage by deducting allowances in respect of spaces used for the crew, navigating and propelling machinery, fuel and water ballasts, and other spaces not used for passengers or cargo.

Age of ship: indicated by the year of original construction of the hull or that of the hull containing the engine room.

Methodology

It is an exhaustive survey conducted by all domestic Port Authorities and Greek Consular Port Authorities abroad, which report to ELSTAT, on a monthly basis, on changes in the ships pertaining to: a) new registrations of ships in the ship registers, b) change in the name of a ship, c) change of ownership, d) transfers to or from a different port, e) deletion of a ship from a ship' s register, f) final measurement – remeasurement of ships, g) replacement of the ship's engine.

All these data, after being dully processed, are used to update, through a specially designed software application, the Official Register of Greek Merchant Ships. This Register is used for the production of monthly and annual statistical results.

References

Further information (tables, charts) concerning the Survey on the Greek Merchant Fleet can on the webpage of ELSTAT (www.statistics.gr),under https://www.statistics.gr/el/statistics/-/publication/SMA27