Piraeus, 31 August 2023



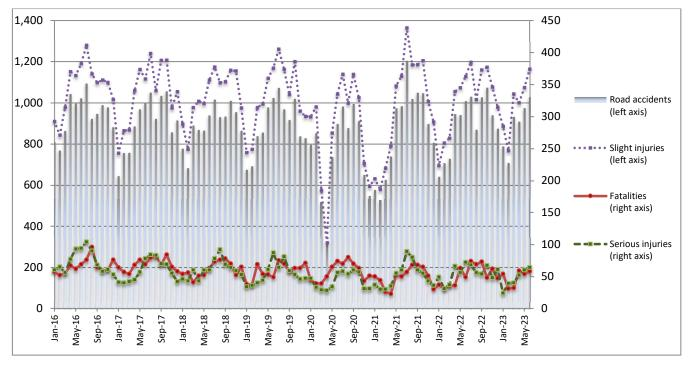


HELLENIC REPUBLIC HELLENIC STATISTICAL AUTHORITY

### ROAD TRAFFIC ACCIDENTS: June 2023

The Hellenic Statistical Authority (ELSTAT) announces provisional<sup>1</sup> data from the survey on "Road Traffic Accidents" for June 2023. In particular, the road traffic accidents which occurred in Greece, resulting in death or injury, increased by 1.9% in comparison with the corresponding month of 2022 (1,028 road accidents in June 2023, against 1,009 road accidents in June 2022).

The casualties of the injury-causing accidents that occurred in June 2023 were as follows: 62 deaths, 64 serious injuries and 1,164 slight injuries. In contrast, in June 2022 the corresponding figures were: 58 deaths, 72 serious injuries and 1,128 slight injuries. Therefore, road traffic accident casualties in June 2023 increased by 6.9% for deaths, by 3.2% for slight injuries and decreased by 11.1% for serious injuries.



#### Graph 1: Road traffic accidents and casualties, January 2016 - June 2023

Provisional data for the period July 2022 – June 2023

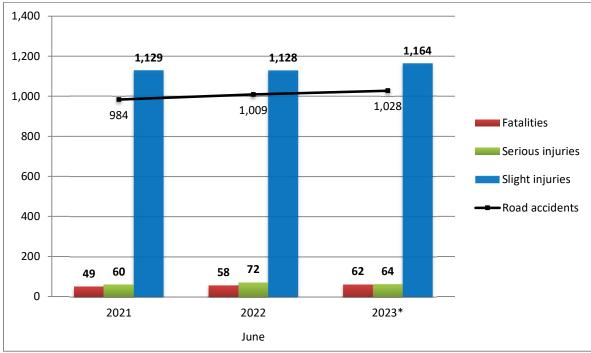
Information on methodological issues: Sectoral Statistics Division Transport Statistics Section L. Miliara Tel: +30 213 135 3095 e-mail: <u>l.miliara@statistics.gr</u> Information for data provision: Tel: +30 213 135 2022, 2308, 2310 e-mail: <u>data.dissem@statistics.gr</u>

<sup>&</sup>lt;sup>[1]</sup> Data for the reference year is provisional until the finalization of the annual data, which takes place 12 months after the end of the reference year and is published in the corresponding announcement of the following year. During these 12 months the provisional data is updated on the basis of the data of the Road Accident Forms of that year which is transmitted to ELSTAT by Police Authorities (see explanatory notes).

Table 1: Road traffic accidents and casualties	, June 2021 - 2023*
--	---------------------

	June								
	2021	2022	2022/2021 (%)	2023*	2023*/2022 (%)				
Road accidents	984	1,009	2.5	1,028	1.9				
Fatalities	49	58	18.4	62	6.9				
Total injuries	1,189	1,200	0.9	1,228	2.3				
Serious injuries	60	72	20.0	64	-11.1				
Slight injuries	1,129	1,128	-0.1	1,164	3.2				

\* Provisional data



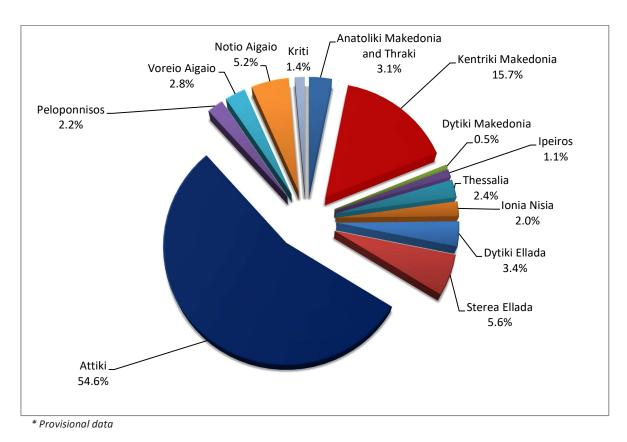
# Graph 2: Road traffic accidents and casualties, June 2021 - 2023\*

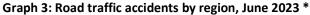
## Table 2: Road traffic accidents and casualties, by region and department, June 2022 and 2023\*

Region and	Road accidents			Fatalities			Serious injuries			Slight injuries		
department	2022	2023*	%	2022	2023*	%	2022	2023*	%	2022	2023*	%
Greece Total	1,009	1,028	1.9	58	62	6.9	72	64	-11.1	1,128	1,164	3.2
Anatoliki Makedonia and Thraki (East Macedonia and Thrace)	32	32	0.0	7	4	-42.9	5	5	0.0	35	35	0.0
Drama	2	2	0.0	0	0		0	0		3	4	
Evros	12	11	-8.3	0	1		2	0		11	13	
Kavala	6	6	0.0	5	2		0	1		7	5	
Xanthi	8	8	0.0	2	1		2	2		11	9	
Rodopi	4	5	25.0	0	0		1	2		3	4	
Kentriki Makedonia (Central Macedonia)	186	161	-13.4	11	5	-54.5	7	4	-42.9	213	188	-11.7
Imathia	5	2	-60.0	2	0		1	0		2	2	
Thessaloniki	148	127	-14.2	5	1		3	1		173	152	
Kilkis	9	3	-66.7	0	0		2	0		10	4	
Pella	2	5	150.0	0	1		0	0		4	6	
Pieria	1	3	200.0	0	0		0	0		1	4	
Serres	7	4	-42.9	1	2		0	1		7	1	
Chalkidiki	14	17	21.4	3	1		1	2		16	19	
Dytiki Makedonia (West Macedonia)	3	5	66.7	0	1	-	1	0	-100.0	3	4	33.3
Grevena	0	0	-	0	0		0	0		0	0	
Kastoria	1	0	-100.0	0	0		0	0		1	0	
Kozani	2	3	50.0	0	0		1	0		2	3	
Florina	0	2	-	0	1		0	0		0	1	
lpeiros (Epirus)	17	11	-35.3	2	0	-100.0	2	2	0.0	19	13	-31.6
Arta	4	1	-75.0	2	0		0	1		6	0	
Thesprotia	4	3	-25.0	0	0		0	0		4	4	
Ioannina	8	3	-62.5	0	0		1	0		9	5	
Preveza	1	4	300.0	0	0		1	1		0	4	
Thessalia (Thessaly)	27	25	-7.4	2	6	200.0	2	6	200.0	30	18	-40.0
Karditsa	3	7	133.3	0	2		0	2		5	5	
Larissa	12	5	-58.3	2	1		0	1		12	4	
Magnissia	8	9	12.5	0	3		1	3		9	3	
Trikala	4	4	0.0	0	0		1	0		4	6	
Ionia Nisia (Ionian Islands)	19	21	10.5	0	1	-	4	5	25.0	19	24	26.3
Zakynthos	7	7	0.0	0	0		1	4		7	5	
Kerkyra	8	3	-62.5	0	0		2	0		7	5	
Kefallinia	1	5	400.0	0	0		0	1		2	8	
Lefkada	3	6	100.0	0	1		1	0		3	6	

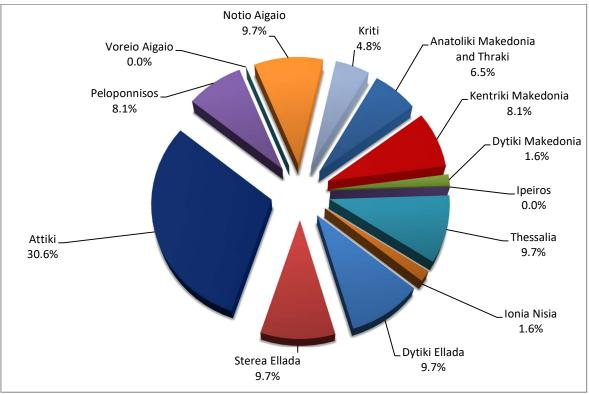
## Table 2: Road traffic accidents and casualties, by region and department, June 2022 and 2023\* (Continued)

Region and	Road accidents			Fatalities			Serious injuries			Slight injuries		
department	2022	2023*	%	2022	2023*	%	2022	2023*	%	2022	2023*	%
Dytiki Ellada (West Greece)	39	35	-10.3	4	6	50.0	1	2	100.0	44	33	-25.0
Etolia & Akarnania	15	18	20.0	1	3		1	2		19	16	
Achaia	12	11	-8.3	2	0		0	0		13	13	
Ilia	12	6	-50.0	1	3		0	0		12	4	
Sterea Ellada	40	58	45.0	1	6	500.0	5	6	20.0	48	68	41.7
Viotia	7	11	57.1	0	2		1	3		8	10	
Evia	21	29	38.1	0	4		3	3		25	36	
Evrytania	1	1	0.0	0	0		0	0		1	1	
Fthiotida	9	10	11.1	1	0		1	0		12	13	
Fokida	2	7	250.0	0	0		0	0		2	8	
Attiki (Attica)	538	561	4.3	17	19	11.8	15	15	0.0	619	655	5.8
Peloponnisos (Peloponnese)	21	23	9.5	3	5	66.7	5	5	0.0	20	26	30.0
Argolida	5	2	-60.0	0	1		1	0		9	1	
Arkadia	1	1	0.0	0	1		0	2		1	3	
Korinthia	7	11	57.1	0	3		1	1		6	11	
Lakonia	2	1	-50.0	0	0		1	0		1	1	
Messinia	6	8	33.3	3	0		2	2		3	10	
Voreio Aigaio (North Aegean)	20	29	45.0	1	0	-100.0	1	1	0.0	23	35	52.2
Lesvos	11	16	45.5	1	0		1	1		12	18	
Samos	8	12	50.0	0	0		0	0		10	16	
Chios	1	1	0.0	0	0		0	0		1	1	
Notio Aigaio (South Aegean)	50	53	6.0	6	6	0.0	14	12	-14.3	46	47	2.2
Dodekanissos	22	23	4.5	3	4		8	7		17	14	
Kyklades	28	30	7.1	3	2		6	5		29	33	
Kriti (Crete)	17	14	-17.6	4	3	-25.0	10	1	-90.0	9	18	100.0
Iraklio	7	6	-14.3	1	2		1	0		6	8	
Lassithi	1	3	200.0	0	0		0	1		1	5	
Rethymno	2	2	0.0	1	1		3	0		2	2	
Chania	7	3	-57.1	2	0		6	0		0	3	



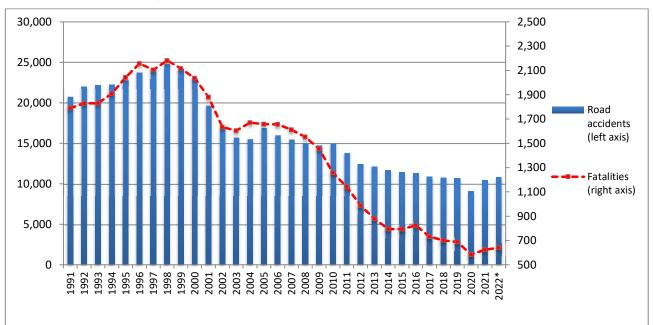






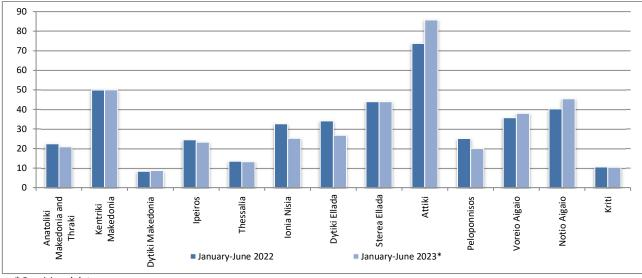
	2021		2022	2023 *		
	January - June Total year		January - June	Total year*	January - June	
<b>Road Accidents</b>	4,430 <b>10,454</b>		4,975	10,791	5,342	
Annual Change (%)			12.3	3.2	7.4	
Fatalities	251 <b>624</b>		288	641	281	
Annual Change (%)			14.7	2.7	-2.4	
Serious injuries	247	610	311	665	279	
Annual Change (%)			25.9	9.0	-10.3	
Slight injuries	4,893	11,746	5,582	12,183	5,934	
Annual Change (%)			14.1	3.7	6.3	

Table 3: Road traffic accidents and casualties for the period January - June 2021, 2022 and 2023\*

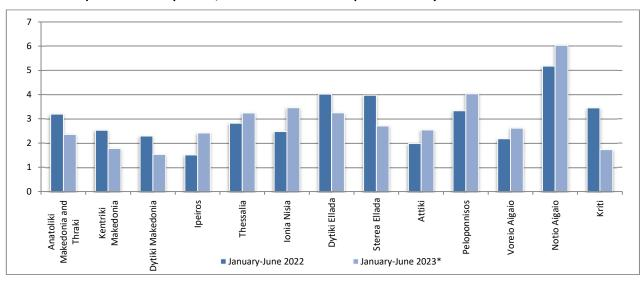


Graph 5: Total road traffic accidents and fatalities, 1991-2022\*

\* Provisional data for the period July 2022 – December 2022

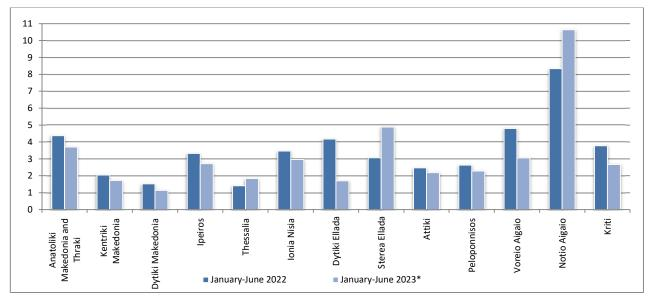


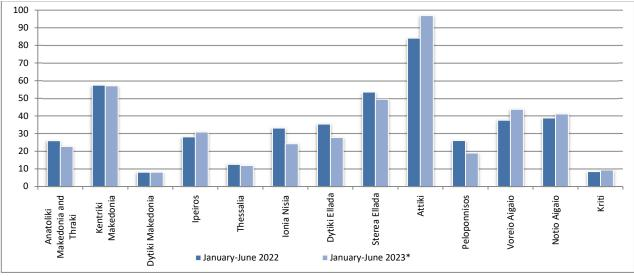




Graph 7: Fatalities per 100,000 inhabitants for the period January - June 2022 and 2023\*







Graph 9: Slight injuries per 100,000 inhabitants for the period January - June 2022 and 2023\*

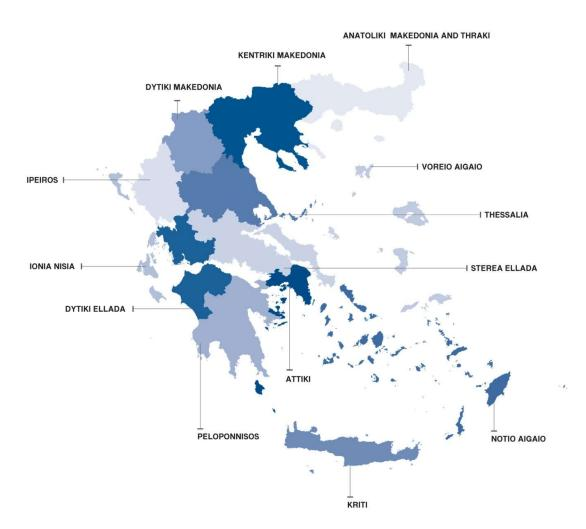
#### **EXPLANATORY NOTES**

Survey on Road Traffic Accidents

The Survey on Road Traffic Accidents is conducted on a monthly basis and it records, for each
region (see map) and department of Greece and for each month separately, the number of
accidents resulting in death or injury, as well as the number of persons injured by categories (drivers, passengers, pedestrians).

On a yearly basis, road traffic accidents are further analyzed. The competent agencies for filling in/collecting the forms on road accidents are the local Police Authorities and the local Port Authorities of Greece.

The lower level of analysis for the place where an injury road accident occurred is the settlement. Data are collected on a monthly basis. The main variables are the following: place of accident, kind of road, casualties, conditions of road surface and type of road.



**Legal basis** The Survey on Road Traffic Accidents is governed by Council Decision 93/704 of the European Community.

Reference Monthly. period

**Availability** Provisional data are available 2 months after the reference month.

of data Final data are available 12 months after the reference year.

**Definitions** Road accident (injury accident): Any accident involving at least one road motor vehicle in motion on a public road or square to which the public has access (excluding yards, industrial sites or vehicle depot of public transport enterprises), resulting in at least one injured or killed person. Accidents with only material damages are not included.

**Fatality (Death):** Any person killed immediately or dying within 30 days as a result of an injury accident (This national definition applies since 01.01.1996)

**Person injured:** Any person who sustained an injury as result of an injury accident, and who normally needs medical treatment.

**Serious injury:** Any person who sustained an injury as result of an injury accident, such as brain damages, mutilation, multiple injuries, which may result in lack of awareness or which are life-threatening.

Slight injury: Any person injured who sustained minor and not life-threatening injuries.

**Vehicle**: Include motor vehicles, trolleybuses, motorcycles, bicycles, motorbikes, agricultural and road making machines, animal and hand-drawn vehicles. Railway vehicles are excluded, unless the road accident involves at least one of the aforementioned types of vehicles and therefore, railway vehicles are considered vehicles.

- **Methodology** The forms of the survey are filled in by the local Police Authorities and the local Port Authorities as well.
  - **References** More information about Road Traffic Accidents is available on ELSTAT's website and more specifically at the link: <u>https://www.statistics.gr/en/statistics/-/publication/SDT03/-</u>.