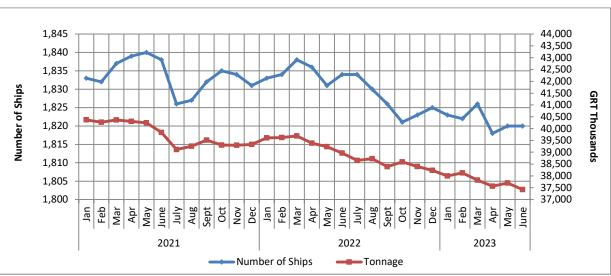
Piraeus, August 31, 2023



GREEK MERCHANT FLEET: June 2023 (Provisional data)

The Hellenic Statistical Authority (ELSTAT) announces data on the Greek Merchant Fleet (for vessels of 100 GRT¹) for June 2023. Particularly:

- The Greek Merchant Fleet decreased by 0.8% in June 2023 compared with June 2022. A decrease of 0.2% was recorded in June 2022 compared with June 2021 (Table 1).
- The gross tonnage of the Greek Merchant Fleet, for vessels of 100 GRT and over, recorded a decrease of 4.0% in June 2023 compared with June 2022. A decrease of 2.2% was recorded in June 2022 compared with June 2021 (Table 1).



Graph 1: Greek Merchant ships of 100 GRT and over: January 2021– June 2023

Information on methodological issues:

Division of Sectoral Statistics Section of Transport Statistics E. Kleftogianni, F. Georgakopoulou Tel : +30 213 135 3087 , +30 213 135 3090 E mail: <u>e.kleftogianni@statistics.gr</u> <u>f.georgakopoulou@statistics.gr</u>

Information for data provision:

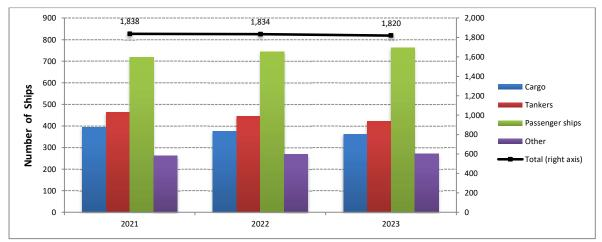
Tel. +30 213 135 2023 E mail:data.dissem@statistics.gr

Table 1: Number and tonnage of Greek Merchant ships of 100 GRT and over, by types of ships,June 2021 – 2023

June											
	2021		2022*		Change % 2022/2021		2023		Change % 2023/2022		
Types of ships	Number of Ships	Tonnage (GRT)	Number of Ships	Tonnage (GRT)	Number of Ships	Tonnage (GRT)	Number of Ships	Tonnage (GRT)	Number of Ships	Tonnage (GRT)	
Total:	1,838	39,835,419	1,834	38,963,825	-0.2	-2.2	1,820	37,419,966	-0.8	-4.0	
Cargo	395	11,695,758	375	11,163,274	-5.1	-4.6	362	10,519,137	-3.5	-5.8	
Tankers	463	26,755,144	446	26,406,121	-3.7	-1.3	423	25,502,176	-5.2	-3.4	
Passenger ships	718	1,285,200	744	1,261,717	3.6	-1.8	763	1,256,452	2.6	-0.4	
Other	262	99,317	269	132,713	2.7	33.6	272	142,201	1.1	7.1	

* revised data

Graph 2a: Number of Greek Merchant ships of 100 GRT and over, by types of ships, June 2021 – 2023



Graph 2b: Tonnage of Greek Merchant Ships of 100 GRT and over, by types of ships, June 2021 – 2023

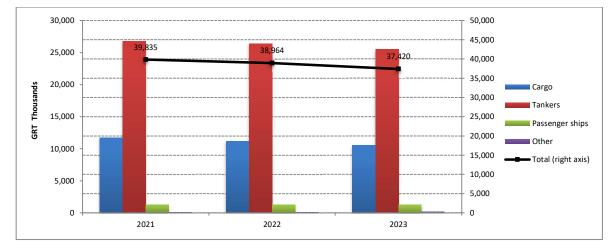


Table 2: Distribution of the Greek Merchant ships of 100 GRT and over, by tonnage groups,June 2021 – 2023

June												
	2	2021	2022*		Change % 2022/2021		2023		Change % 2023/2022			
Tonnage	Number	Tonnage	Number	Tonnage	Number	Tonnage	Number	Tonnage	Number	Tonnage		
Groups	of Ships	(GRT)	of Ships	(GRT)	of Ships	(GRT)	of Ships	(GRT)	of Ships	(GRT)		
Total:	1,838	39,835,419	1,834	38,963,825	-0.2	-2.2	1,820	37,419,966	-0.8	-4.0		
[100-500)	828	204,941	853	207,720	3.0	1.4	865	209,696	1.4	1.0		
[500-3,000)	355	444,404	345	433,763	-2.8	-2.4	349	438,409	1.2	1.1		
[3,000-7,000)	75	337,164	75	333,312	0.0	-1.1	78	345,794	4.0	3.7		
[7,000-10,000)	24	204,176	24	202,584	0.0	-0.8	24	200,542	0.0	-1.0		
[10,000-20,000)	49	718,122	50	721,835	2.0	0.5	48	691,499	-4.0	-4.2		
[20,000-30,000)	64	1,682,148	64	1,692,657	0.0	0.6	58	1,539,323	-9.4	-9.1		
[30,000+	443	36,244,464	423	35,371,954	-4.5	-2.4	398	33,994,703	-5.9	-3.9		

* revised data

Graph 3: Distribution of Greek Merchant ships of 100 GRT and over, by tonnage groups, June 2021 – 2023

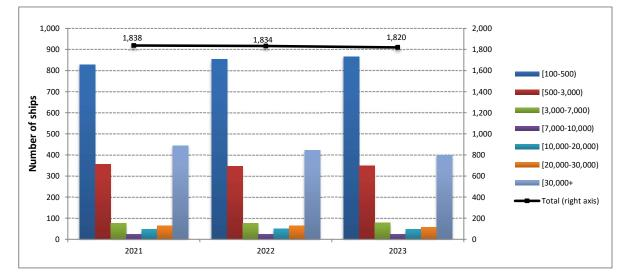
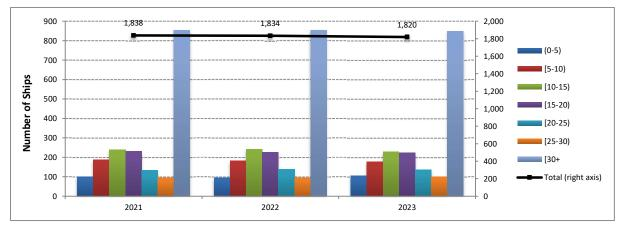


Table 3: Distribution of Greek Merchant ships of 100 GRT and over, by age groups,
June 2021 – 2023

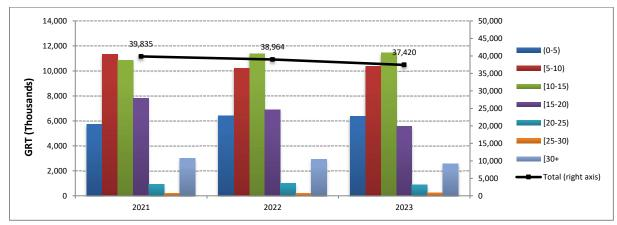
June											
2021			2022*		Change % 2022/2021		2023		Change % 2023/2022		
Age Groups	Number of Ships	Tonnage (GRT)	Number of Ships	Tonnage (GRT)	Number of Ships	Tonnage (GRT)	Number of Ships	Tonnage (GRT)	Number of Ships	Tonnage (GRT)	
Total:	1,838	39,835,419	1,834	38,963,825	-0.2	-2.2	1,820	37,419,966	-0.8	-4.0	
(0-5)	101	5,714,103	96	6,413,630	-5.0	12.2	105	6,361,925	9.4	-0.8	
[5-10)	187	11,331,236	182	10,198,770	-2.7	-10.0	178	10,363,087	-2.2	1.6	
[10-15)	240	10,852,412	241	11,365,690	0.4	4.7	229	11,450,142	-5.0	0.7	
[15-20)	230	7,811,039	226	6,872,618	-1.7	-12.0	224	5,553,534	-0.9	-19.2	
[20-25)	132	922,475	138	1,010,063	4.5	9.5	136	875,890	-1.4	-13.3	
[25-30)	94	210,702	96	187,217	2.1	-11.1	100	241,297	4.2	28.9	
[30+	854	2,993,452	855	2,915,837	0.1	-2.6	848	2,574,091	-0.8	-11.7	

* revised data

Graph 4a: Distribution of Greek Merchant ships 100 GRT and over, by age groups, June 2021 – 2023



Graph 4b: Tonnage of Greek Merchant ships of 100 GRT and over, by age groups, June 2021–2023



METHODOLOGICAL NOTES

GreekThe Survey on the Greek Merchant Fleet is conducted on a monthly basis since 1964 withoutMerchant Fleetany major methodological changes ever since. The purpose of the survey is to fully recordSurveystatistical data on the number and basic characteristics of the Greek merchant ships, thus
depicting the evolution over the course of time of the Greek merchant fleet.

LegalThe survey is conducted in compliance with the joint Ministerial Decision (No 6792/G-81/11-Framework4-97), signed by the Minister of National Economy and the Minister of Mercantile Marine.

- **Reference** The results of the survey refer <u>to the end of June 2023</u>. **Period**
- **Coverage** The survey covers all domestic Port Authorities, as well as Greek Consular Port Authorities abroad, which keep ship registers. These Authorities have to send a report on a monthly basis to the Hellenic Statistical Authority (ELSTAT), pertaining to the changes in the Greek merchant ships registered in their ship registers.
- **Definitions** Merchant ship: Seagoing self-propelled vessel, at least of 10 GRT, designed for the carriage of goods, transport of passengers, for fishing, towing or specially fitted out for other commercial maritime activities.

Greek merchant fleet: The total number of the merchant ships under Greek flag. The Greek flag carried by these ships means that all their maritime activities (subsidies for ship building, cargo limitations and other tax provisions) are governed by commercial and economic rules which are laid down by the respective Greek authorities.

Gross Register Tonnage (GRT): Refers to the spaces within the hull and of the enclosed spaces above the deck which are available for carrying goods, food, passengers and crew, GRT is equal to the volume of 100 cubic feet or 2.83 m³.

Net Register Tonnage (NRT): It is derived from the gross tonnage by deducting allowances in respect of spaces used for the crew, navigating and propelling machinery, fuel and water ballasts, and other spaces not used for passengers or cargo.

Age of ship: indicated by the year of original construction of the hull or that of the hull containing the engine room.

Methodology It is an exhaustive survey conducted by all domestic Port Authorities and Greek Consular Port Authorities abroad, which report to ELSTAT, on a monthly basis, on changes in the ships pertaining to: a) new registrations of ships in the ship registers, b) change in the name of a ship, c) change of ownership, d) transfers to or from a different port, e) deletion of a ship from a ship' s register, f) final measurement – remeasurement of ships, g) replacement of the ship's engine.

All these data, after being dully processed, are used to update, through a specially designed software application, the Official Register of Greek Merchant Ships. This Register is used for the production of monthly and annual statistical results.

References Further information (tables, charts) concerning the Survey on the Greek Merchant Fleet can be found on the webpage of ELSTAT (<u>www.statistics.gr</u>),under the link: <u>https://www.statistics.gr/el/statistics/-/publication/SMA27</u>