

# HELLENIC REPUBLIC HELLENIC STATISTICAL AUTHORITY

# SURVEY ON MUSEUMS AND ARCHAEOLOGICAL SITES ATTENDANCE APRIL 2023

The Hellenic Statistical Authority (ELSTAT) announces the results of the *Survey on Museums and Archaeological Sites Attendance* for April 2023. More specifically:

- During April 2023 compared with the corresponding month of 2022, museums recorded an 37.6% increase in the number of visitors and a 18.6% increase in the number of free admission visitors, as well as a 93.7% increase in their receipts (Table 1).
- As regards archaeological sites, in April 2023 compared with the corresponding month of 2022, an increase of 43.2% was recorded in the number of visitors, of 25.4% in the number of free admission visitors and of 60.6% in the corresponding receipts (Table 1).
- During the four month period from January to April 2023, compared to the corresponding period of 2022, an increase of 68.2% was recorded in the number of visitors of Museums, of 67.2% in the number of free admission visitors and of 113.7% in the relevant receipts (Table 2).
- As regards Archaeological sites, during the four month period from January to April 2023, compared to the corresponding period of 2022, an increase of 60.3% was recorded in the number of visitors, while an increase of 50.4% was observed in the number of free admission visitors and of 73.3% in the relevant receipts (Table 2).

3,000,000
2,500,000
1,500,000
1,000,000
1,000,000
500,000

Apr-20

Graph 1: Visitors of Museums and Archaeological sites (January 2018 - April 2023)

# Information on methodological issues:

Sectoral Statistics Division
Tourism and Culture Statistics Section
Head of Section: Eleni Papadopoulou
Tol: 130 313 135 3169

Tel: +30 213 135 2168

e-mail: <u>e.papadopoulou@statistics.gr</u>

Information for data provision:

Tel. +30 213 135 2022, 2308, 2310 e-mail: <a href="mailto:data.dissem@statistics.gr">data.dissem@statistics.gr</a>

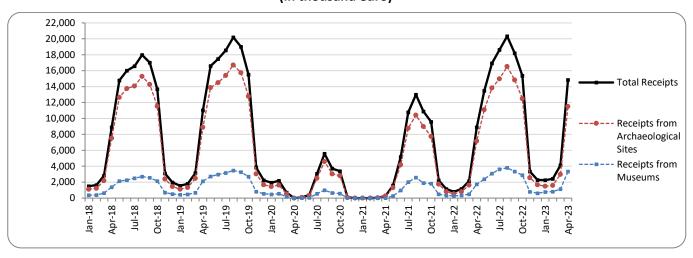
TABLE 1: VISITORS OF MUSEUMS AND ARCHAEOLOGICAL SITES - TOTAL RECEIPTS (APRIL 2022 & APRIL 2023)

Museums and Archaeological sites   2022   2023   2023   2023/2022   2023/2022   2023   2023/2022	(AI III 2022 & AI III	2023)		
Total number of visitors (A+B)	I. NUMBER OF VISITORS			
A. Museums (C+E)   384,041   528,454   37.6%   Acropolis Museum   121,165   174,104   43.7%   National Archaeological   39,778   646,647   62.5%   Ancient Olympia   11,880   10,373   -12.7%   Palace of the Grand Master (Rhodes)   16,081   27,113   68.6%   Herakleion Archaeological (Crete)   16,317   22.500   53.3%   White Tower   14,474   27,995   93.4%   Delphi   14,012   26,213   87.1%   Other museums   150,334   173,003   151.3%   Other museums   150,334   173,003   151.3%   B. Archaeological Sites (D+F)   864,924   1,238,654   43.2%   Epidavos   41,818   68,935   64.8%   17,236   17,236	Museums and Archaeological sites	2022	2023	
Acropolis Museum	Total number of visitors (A+B)	1,248,965	1,767,108	41.5%
National Archaeological   39,778   64,647   62.5%   Ancient Olympia   11,880   10,373   -12.7%   Palace of the Grand Master (Rhodes)   16,081   27,113   68.6%   Herakleion Archaeological (Crete)   16,317   25,006   53.3%   White Tower   14,474   27,995   93.4%   Delphi   14,012   26,213   871,140   Other museums   150,334   173,003   15.1%   B. Archaeological Sites (D+F)   864,924   1,238,654   43.2%   Epidavros (1)   41,818   68,935   64.8%   The Acropolis of Mycenae & Atreus' Treasure   39,452   70,576   78.9%   The Acropolis of Athens   246,409   362,727   47.2%   Sounio   27,311   40,998   50.1%   The Acropolis of Lindos   30,681   45,169   47.2%   Royal Tombs of Vergina   16,467   23,136   40,5%   Ancient Olympia   28,046   41,631   48.4%   Knossos (Crete)   58,297   84,855   45,6%   Phalstos (Crete)   58,297   84,855   45,6%   Phalstos (Crete)   5,053   7,926   56,9%   Ancient Korinthos (1)   13,723   23,500   71,33   Mystras (1)   16,121   20,877   29,5%   Delphi   29,614   56,017   89,2%   Other archaeological sites   31,932   392,305   25,8%   IV. VISITORS WHO PAID TICKET    Total number of visitors who paid ticket (C+D)   727,532   1,125,840   54,7%   C. Museums   199,704   30,9829   55,1%   D. Archaeological sites   184,337   218,625   18,6%   F. Archaeological sites   333,096   422,643   23,0%   E. Museums   184,337   218,625   18,6%   F. Archaeological sites   333,096   422,643   23,0%   E. Museums   184,337   218,625   18,6%   F. Archaeological sites   333,096   422,643   25,0%   F. Archaeological sites   333,096   426	A. Museums (C+E)	384,041	528,454	37.6%
Ancient Olympia 11,880 10,373 -12.7% Palace of the Grand Master (Rhodes) 16,081 27,113 68,6% Herakletion Archaeological (Crete) 16,317 25,006 53,3% White Tower 114,474 27,995 93,4% Delphi 14,012 26,213 87,1% Other museums 150,334 173,003 15.1% B. Archaeological Sites (D+F) 884,924 1,238,654 43,2% Epidavros (I) 41,818 68,935 64,8% The Acropolis of Mycenae & Atreus' Treasure 39,452 70,576 78,9% Sounio 27,311 40,998 50,1% The Acropolis of Mycenae & Atreus' Treasure 39,452 70,576 78,9% Sounio 27,311 40,998 50,1% The Acropolis of Lindos 30,681 45,169 47,2% Sounio 27,311 40,998 50,1% Acropolis of Lindos 30,681 45,169 47,2% Arcient Olympia 28,046 41,631 48,4% Knossos (Crete) 58,297 84,855 45,6% Ancient Olympia 28,046 41,631 48,4% Knossos (Crete) 58,297 84,855 45,6% Ancient Korinthos (I) 13,723 23,502 71,3% Mystras (II) 120,877 29,5% Delphi 29,614 56,017 89,2% II. VISITORS WHO PAID TICKET 2022 2023 Change 2023/2022 Total number of visitors who paid ticket (C+D) 727,532 1,125,840 54,7% C. Museums 199,704 309,829 55,1% D. Archaeological sites 110, VISITORS WITH FREE ADMISSION TICKETS 2022 2023 Change 2023/2022 Total number of visitors with free admission ticket (E+F) 521,433 641,268 23,0% E. Museums 184,337 218,625 18,6% F. Archaeological sites 184,337 218,625 18,6% F. Archaeological sites 337,096 422,643 25,4% U. KREEPITS (curos) 1,729,365 3,349,395 93,7% G. Museums	Acropolis Museum	121,165	174,104	43.7%
Palace of the Grand Master (Rhodes)	National Archaeological	39,778	64,647	62.5%
Herakleion Archaeological (Crete)	Ancient Olympia	11,880	10,373	-12.7%
White Tower	Palace of the Grand Master (Rhodes)	16,081	27,113	68.6%
Delphi	Herakleion Archaeological (Crete)	16,317	25,006	53.3%
Other museums         150,334         173,003         15.1%           B. Archaeological Sites (D+F)         864,924         1,238,654         43.2%           Epidavros (1)         41,818         68,935         64.8%           The Acropolis of Mycenae & Atreus' Treasure         39,452         70,576         78.9%           The Acropolis of Athens         246,409         362,727         47.2%           Sounio         27,311         40,998         50.1%           The Acropolis of Lindos         30,681         45,169         47.2%           Royal Tombs of Vergina         16,467         23,136         40.5%           Ancient Olympia         28,046         41,631         48.4%           Knossos (Crete)         58,297         84,855         45.6%           Phaistos (Crete)         58,297         84,855         45.6%           Phaistos (Crete)         58,297         84,855         45.6%           Mystras (1)         13,723         23,502         71.3%           Mystras (2)         10,21         20,877         29.5%           Delphi         29,614         56,017         89.2%           Other archaeological sites         31,232         39,305         25.8% <th< td=""><td>White Tower</td><td>14,474</td><td>27,995</td><td>93.4%</td></th<>	White Tower	14,474	27,995	93.4%
B. Archaeological Sites (D+F)         864,924         1,238,654         43.2%           Epidavros (I)         41,818         68,935         64.8%           The Acropolis of Mycenae & Atreus' Treasure         39,452         77,576         78.9%           The Acropolis of Athens         226,409         362,727         47.2%           Sounio         27,311         40,998         50.1%           The Acropolis of Lindos         30,681         45,169         47.2%           Royal Tombs of Vergina         16,467         23,336         40.5%           Ancient Olympia         28,046         41,631         48.4%           Knossos (Crete)         58,297         84,855         45.6%           Phaistos (Crete)         5,053         7,926         56.9%           Ancient Korinthos (I)         13,723         23,502         71.3%           Mystras (II)         16,121         20,877         29.5%           Other archaeological sites         311,932         392,305         25.8%           II. VISITORS WHO PAID TICKET         2022         2023         Change 2023/2022           Total number of visitors who paid ticket (C+D)         727,532         1,125,840         54.7%           II. VISITORS WITH FREE ADMISSION TICKETS	Delphi	14,012	26,213	87.1%
Epidavros (1)	Other museums	150,334	173,003	15.1%
The Acropolis of Mycenae & Atreus' Treasure The Acropolis of Athens The Acropolis of Athens 246,409 362,727 47.2% Sounio 27,311 40,998 50.1% The Acropolis of Lindos 30,681 45,169 47.2% Royal Tombs of Vergina 16,467 23,136 40.5% Ancient Olympia 28,046 41,631 48.4% Knossos (Crete) 58,297 84,855 45.6% Phaistos (Crete) 5,053 7,926 56.9% Ancient Korinthos (1) 13,723 23,502 71,3% Mystras (1) 20,877 29.5% Delphi 29,614 56,017 89.2% Other archaeological sites 11,VISITORS WHO PAID TICKET  Total number of visitors who paid ticket (C+D) 727,532 1,125,840 7,366 11,VISITORS WITH FREE ADMISSION TICKETS  Total number of visitors with free admission ticket (E+F) 521,433 641,268 23.0% E. Museums 184,337 218,625 18.6% F. Archaeological sites 134,337 218,625 18.6% F. Archaeological sites 337,096 422,643 25.4% V. RECEIPTS (euros)  Total Receipts (G+H) 8,890,535 14,851,322 67.0% G. Museums 194,347 218,625 18.6% Change 2023/2022 Total Receipts (G+H) 8,890,535 14,851,322 67.0% G. Museums	B. Archaeological Sites (D+F)	864,924	1,238,654	43.2%
The Acropolis of Athens	Epidavros <sup>(1)</sup>	41,818	68,935	64.8%
Sounio   27,311   40,998   50.1%     The Acropolis of Lindos   30,681   45,169   47.2%     Royal Tombs of Vergina   16,467   23,136   40.5%     Ancient Olympia   28,046   41,631   48.4%     Knossos (Crete)   58,297   84,855   45.6%     Phaistos (Crete)   5,053   7,926   56.9%     Ancient Korinthos (1)   13,723   23,502   71.3%     Mystras (1)   16,121   20,877   29.5%     Delphi   29,614   56,017   89.2%     Other archaeological sites   311,932   392,305   25.8%     II. VISITORS WHO PAID TICKET     2022   2023   Change 2023/2022     Total number of visitors who paid ticket (C+D)   727,532   1,125,840   54.7%     C. Museums   199,704   309,829   55.1%     D. Archaeological sites   527,828   816,011   54.6%     III. VISITORS WITH FREE ADMISSION TICKETS     2022   2023   Change 2023/2022     Total number of visitors with free admission ticket (E+F)   521,433   641,268   23.0%     E. Museums   184,337   218,625   18.6%     F. Archaeological sites   337,096   422,643   25.4%     IV. RECEIPTS (euros)   2022   2023   Change 2023/2022     Total Receipts (G+H)   8,890,535   14,851,322   67.0%     G. Museums   1,729,365   3,349,935   93.7%	The Acropolis of Mycenae & Atreus' Treasure	39,452	70,576	78.9%
The Acropolis of Lindos Royal Tombs of Vergina Royal Tombs of Vergina 16,467 23,136 40.5% Ancient Olympia 28,046 41,631 48.4% Knossos (Crete) 58,297 84,855 45.6% Phaistos (Crete) 5,053 7,926 56.9% Ancient Korinthos (1) 13,723 23,502 71,3% Mystras (2) 16,121 20,877 29.5% Delphi 29,614 56,017 89.2% Other archaeological sites 311,932 392,305 25.8% II. VISITORS WHO PAID TICKET  Total number of visitors who paid ticket (C+D) 727,532 D. Archaeological sites 199,704 309,829 55.1% D. Archaeological sites 110,121 2022 2023 Change 2023/2022 Total number of visitors with free admission ticket (E+F) 2022 2023 Change 2023/2022 Total number of visitors with free admission ticket (E+F) 521,433 641,268 23.0% E. Museums 184,337 218,625 18.6% F. Archaeological sites 337,096 422,643 25.4% IV. RECEIPTS (euros)  Total Receipts (G+H) 8,890,535 14,851,322 67.0% G. Museums 11,729,365 3,349,935 93.7%	The Acropolis of Athens	246,409	362,727	47.2%
Royal Tombs of Vergina         16,467         23,136         40.5%           Ancient Olympia         28,046         41,631         48.4%           Knossos (Crete)         58,297         84,855         45.6%           Phaistos (Crete)         5,053         7,926         56.9%           Ancient Korinthos (1)         13,723         23,502         71.3%           Mystras (1)         16,121         20,877         29.5%           Delphi         29,614         56,017         89.2%           Other archaeological sites         311,932         392,305         25.8%           II. VISITORS WHO PAID TICKET         Visitors who paid ticket (C+D)         727,532         1,125,840         54.7%           C. Museums         199,704         309,829         55.1%           D. Archaeological sites         199,704         309,829         55.1%           II. VISITORS WITH FREE ADMISSION TICKETS         2023         Change 2023/2022           Total number of visitors with free admission ticket (E+F)         521,433         641,268         23.0%           E. Museums         184,337         218,625         18.6%           F. Archaeological sites         337,096         422,643         25.4%           IV. RECEI	Sounio	27,311	40,998	50.1%
Ancient Olympia   28,046	The Acropolis of Lindos	30,681	45,169	47.2%
Knossos (Crete)       58,297       84,855       45.6%         Phaistos (Crete)       5,053       7,926       56.9%         Ancient Korinthos (1)       13,723       23,502       71.3%         Mystras (2)       16,121       20,877       29.5%         Delphi       29,614       56,017       89.2%         Other archaeological sites       311,932       392,305       25.8%         II. VISITORS WHO PAID TICKET       Change 2023/2022         Total number of visitors who paid ticket (C+D)       727,532       1,125,840       54.7%         C. Museums       199,704       309,829       55.1%         D. Archaeological sites       527,828       816,011       54.6%         III. VISITORS WITH FREE ADMISSION TICKETS       2022       2023       Change 2023/2022         Total number of visitors with free admission ticket (E+F)       521,433       641,268       23.0%         E. Museums       184,337       218,625       18.6%         F. Archaeological sites       337,096       422,643       25.4%         V. RECEIPTS (euros)       2022       2023       Change 2023/2022         Total Receipts (G+H)       8,890,535       14,851,322       67.0%         G. Mu	Royal Tombs of Vergina	16,467	23,136	40.5%
Phaistos (Crete)       5,053       7,926       56.9%         Ancient Korinthos (¹)       13,723       23,502       71.3%         Mystras (¹)       16,121       20,877       29.5%         Delphi       29,614       56,017       89.2%         Other archaeological sites       311,932       392,305       25.8%         II. VISITORS WHO PAID TICKET         Cotal number of visitors who paid ticket (C+D)       727,532       1,125,840       54.7%         C. Museums       199,704       309,829       55.1%         D. Archaeological sites       527,828       816,011       54.6%         III. VISITORS WITH FREE ADMISSION TICKETS       2022       2023       Change 2023/2022         Total number of visitors with free admission ticket (E+F)       521,433       641,268       23.0%         E. Museums       184,337       218,625       18.6%         F. Archaeological sites       337,096       422,643       25.4%         V. RECEIPTS (euros)       2022       2023       Change 2023/2022         Total Receipts (G+H)       8,890,535       14,851,322       67.0%         G. Museums       1,729,365       3,349,935       93.7%	Ancient Olympia	28,046	41,631	48.4%
Ancient Korinthos (1) 13,723 23,502 71.3% Mystras (2) 16,121 20,877 29.5% Delphi 29,614 56,017 89.2% Other archaeological sites 311,932 392,305 25.8% II. VISITORS WHO PAID TICKET 2022 2023 Change 2023/2022 Total number of visitors who paid ticket (C+D) 727,532 1,125,840 54.7% D. Archaeological sites 199,704 309,829 55.1% S1.1 VISITORS WITH FREE ADMISSION TICKETS 2022 2023 Change 2023/2022 2023	Knossos (Crete)	58,297	84,855	45.6%
Mystras (1)         16,121         20,877         29.5%           Delphi         29,614         56,017         89.2%           Other archaeological sites         311,932         392,305         25.8%           II. VISITORS WHO PAID TICKET         2022         2023         Change 2023/2022           Total number of visitors who paid ticket (C+D)         727,532         1,125,840         54.7%           C. Museums         199,704         309,829         55.1%           D. Archaeological sites         527,828         816,011         54.6%           III. VISITORS WITH FREE ADMISSION TICKETS         2022         2023         Change 2023/2022           Total number of visitors with free admission ticket (E+F)         521,433         641,268         23.0%           E. Museums         184,337         218,625         18.6%           F. Archaeological sites         337,096         422,643         25.4%           V. RECEIPTS (euros)         2022         2023         Change 2023/2022           Total Receipts (G+H)         8,890,535         14,851,322         67.0%           G. Museums         1,729,365         3,349,935         93.7%	Phaistos (Crete)	5,053	7,926	56.9%
Delphi         29,614         56,017         89.2%           Other archaeological sites         311,932         392,305         25.8%           II. VISITORS WHO PAID TICKET           2022         2023         Change 2023/2022           Total number of visitors who paid ticket (C+D)         727,532         1,125,840         54.7%           C. Museums         199,704         309,829         55.1%           D. Archaeological sites         527,828         816,011         54.6%           III. VISITORS WITH FREE ADMISSION TICKETS         2022         2023         Change 2023/2022           Total number of visitors with free admission ticket (E+F)         521,433         641,268         23.0%           E. Museums         184,337         218,625         18.6%           F. Archaeological sites         337,096         422,643         25.4%           IV. RECEIPTS (euros)         2022         2023         Change 2023/2022           Total Receipts (G+H)         8,890,535         14,851,322         67.0%           G. Museums         1,729,365         3,349,935         93.7%	Ancient Korinthos (1)	13,723	23,502	71.3%
Other archaeological sites         311,932         392,305         25.8%           II. VISITORS WHO PAID TICKET         2022         2023         Change 2023/2022           Total number of visitors who paid ticket (C+D)         727,532         1,125,840         54.7%           C. Museums         199,704         309,829         55.1%           D. Archaeological sites         527,828         816,011         54.6%           III. VISITORS WITH FREE ADMISSION TICKETS         Change 2023/2022           Total number of visitors with free admission ticket (E+F)         521,433         641,268         23.0%           E. Museums         184,337         218,625         18.6%           F. Archaeological sites         337,096         422,643         25.4%           IV. RECEIPTS (euros)         2022         2023         Change 2023/2022           Total Receipts (G+H)         8,890,535         14,851,322         67.0%           G. Museums         1,729,365         3,349,935         93.7%	Mystras <sup>(1)</sup>	16,121	20,877	29.5%
1. VISITORS WHO PAID TICKET   2022   2023   Change 2023/2022     Total number of visitors who paid ticket (C+D)   727,532   1,125,840   54.7%     C. Museums   199,704   309,829   55.1%     D. Archaeological sites   527,828   816,011   54.6%     III. VISITORS WITH FREE ADMISSION TICKETS     2022   2023   Change 2023/2022     Total number of visitors with free admission ticket (E+F)   521,433   641,268   23.0%     E. Museums   184,337   218,625   18.6%     F. Archaeological sites   337,096   422,643   25.4%     IV. RECEIPTS (euros)     Change 2023/2022     Total Receipts (G+H)   8,890,535   14,851,322   67.0%     G. Museums   1,729,365   3,349,935   93.7%	Delphi	29,614	56,017	89.2%
Total number of visitors who paid ticket (C+D)         727,532         1,125,840         54.7%           C. Museums         199,704         309,829         55.1%           D. Archaeological sites         527,828         816,011         54.6%           III. VISITORS WITH FREE ADMISSION TICKETS           2022         2023         Change 2023/2022           Total number of visitors with free admission ticket (E+F)         521,433         641,268         23.0%           E. Museums         184,337         218,625         18.6%           F. Archaeological sites         337,096         422,643         25.4%           IV. RECEIPTS (euros)           Change 2023/2022           Total Receipts (G+H)         8,890,535         14,851,322         67.0%           G. Museums         1,729,365         3,349,935         93.7%	Other archaeological sites	311,932	392,305	25.8%
Total number of visitors who paid ticket (C+D)         727,532         1,125,840         54.7%           C. Museums         199,704         309,829         55.1%           D. Archaeological sites         527,828         816,011         54.6%           III. VISITORS WITH FREE ADMISSION TICKETS           Change 2023/2022           Total number of visitors with free admission ticket (E+F)         521,433         641,268         23.0%           E. Museums         184,337         218,625         18.6%           F. Archaeological sites         337,096         422,643         25.4%           IV. RECEIPTS (euros)         2022         2023         Change 2023/2022           Total Receipts (G+H)         8,890,535         14,851,322         67.0%           G. Museums         1,729,365         3,349,935         93.7%				
C. Museums       199,704       309,829       55.1%         D. Archaeological sites       527,828       816,011       54.6%         III. VISITORS WITH FREE ADMISSION TICKETS         2022       2023       Change 2023/2022         Total number of visitors with free admission ticket (E+F)       521,433       641,268       23.0%         E. Museums       184,337       218,625       18.6%         F. Archaeological sites       337,096       422,643       25.4%         IV. RECEIPTS (euros)       2022       2023       Change 2023/2022         Total Receipts (G+H)       8,890,535       14,851,322       67.0%         G. Museums       1,729,365       3,349,935       93.7%		2022	2023	_
D. Archaeological sites       527,828       816,011       54.6%         III. VISITORS WITH FREE ADMISSION TICKETS         2022       2023       Change 2023/2022         Total number of visitors with free admission ticket (E+F)       521,433       641,268       23.0%         E. Museums       184,337       218,625       18.6%         F. Archaeological sites       337,096       422,643       25.4%         IV. RECEIPTS (euros)       2022       2023       Change 2023/2022         Total Receipts (G+H)       8,890,535       14,851,322       67.0%         G. Museums       1,729,365       3,349,935       93.7%	Total number of visitors who paid ticket (C+D)	727,532	1,125,840	54.7%
Note	C. Museums	199,704	309,829	55.1%
2022         2023         Change 2023/2022           Total number of visitors with free admission ticket (E+F)         521,433         641,268         23.0%           E. Museums         184,337         218,625         18.6%           F. Archaeological sites         337,096         422,643         25.4%           IV. RECEIPTS (euros)         2022         2023         Change 2023/2022           Total Receipts (G+H)         8,890,535         14,851,322         67.0%           G. Museums         1,729,365         3,349,935         93.7%	D. Archaeological sites	527,828	816,011	54.6%
2022       2023       2023/2022         Total number of visitors with free admission ticket (E+F)       521,433       641,268       23.0%         E. Museums       184,337       218,625       18.6%         F. Archaeological sites       337,096       422,643       25.4%         IV. RECEIPTS (euros)       Change 2023/2022         Total Receipts (G+H)       8,890,535       14,851,322       67.0%         G. Museums       1,729,365       3,349,935       93.7%	III. VISITORS WITH FREE ADMISSION TICKETS			
E. Museums       184,337       218,625       18.6%         F. Archaeological sites       337,096       422,643       25.4%         IV. RECEIPTS (euros)         Change 2023/2022         Total Receipts (G+H)       8,890,535       14,851,322       67.0%         G. Museums       1,729,365       3,349,935       93.7%		2022	2023	
F. Archaeological sites       337,096       422,643       25.4%         IV. RECEIPTS (euros)       2022       2023       Change 2023/2022         Total Receipts (G+H)       8,890,535       14,851,322       67.0%         G. Museums       1,729,365       3,349,935       93.7%	Total number of visitors with free admission ticket (E+F)	521,433	641,268	23.0%
IV. RECEIPTS (euros)           2022         2023         Change 2023/2022           Total Receipts (G+H)         8,890,535         14,851,322         67.0%           G. Museums         1,729,365         3,349,935         93.7%	E. Museums		218,625	18.6%
IV. RECEIPTS (euros)           2022         2023         Change 2023/2022           Total Receipts (G+H)         8,890,535         14,851,322         67.0%           G. Museums         1,729,365         3,349,935         93.7%	F. Archaeological sites	337,096	422,643	25.4%
Total Receipts (G+H)     8,890,535     14,851,322     67.0%       G. Museums     1,729,365     3,349,935     93.7%				
G. Museums 1,729,365 3,349,935 93.7%		2022	2023	_
G. Museums 1,729,365 3,349,935 93.7%	Total Receipts (G+H)	8,890,535	14,851,322	67.0%
	G. Museums		3,349,935	93.7%
	H. Archaeological sites			60.6%

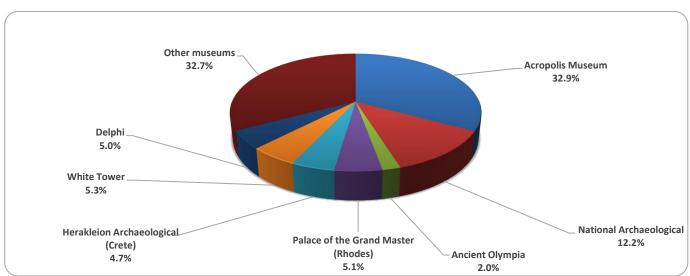
 $<sup>^{(1)}</sup>$  Flat rate ticket, valid both for the museum and the archaeological site.

The following graphs depict the evolution of the receipts of Museums and Archaeological Sites (Graph 2), as well as the number of visitors by Museum (Graph 3) and by Archaeological Site (Graph 4).

Graph 2: Receipts from Museums and Archaeological Sites (January 2018 – April 2023) (in thousand euro)



Graph 3: Percentage distribution of visitors by Museum, April 2023



Graph 4: Percentage distribution of visitors by Archaeological site, April 2023

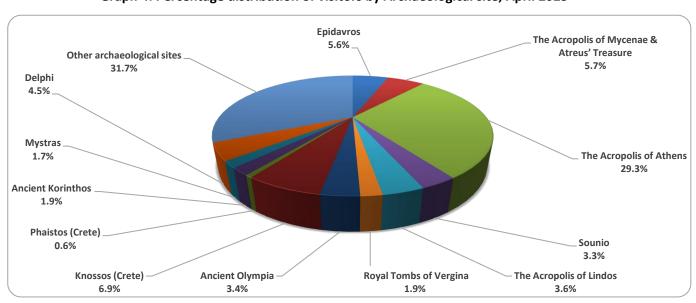


TABLE 2: VISITORS OF MUSEUMS AND ARCHAEOLOGICAL SITES - TOTAL RECEIPTS (2021, 2022, JANUARY - APRIL 2022, 2023)

(2021, 2022, JA	ANUARY - APKIL	2022, 2023)			
I. VISITORS					
Museums and Archaeological sites	2021 <sup>(2)</sup>	2022	JANUARY-APRIL		change
			2022	2023	2023/2022
Total number of visitors (A+B)	7,357,026	15,583,552	2,304,588	3,758,912	63.1%
A. Museums (C+E)	2,047,481	4,636,901	809,887	1,362,533	68.2%
Acropolis Museum	547,908	1,397,353	247,614	488,098	97.1%
National Archaeological	189,208	474,821	80,970	163,216	101.6%
Ancient Olympia	34,367	85,179	18,175	17,176	-5.5%
Palace of the Grand Master (Rhodes)	142,530	263,521	20,092	39,330	95.7%
Herakleion Archaeological (Crete)	127,574	249,715	23,382	42,735	82.8%
White Tower	77,983	193,916	30,832	56,598	83.6%
Delphi	58,102	151,512	29,245	61,764	111.2%
Other museums	869,809	1,820,884	359,577	493,616	37.3%
B. Archaeological Sites (D+F)	5,309,545	10,946,651	1,494,701	2,396,379	60.3%
Epidavros <sup>(1)</sup>	182,118	393,077	65,632	134,122	104.4%
The Acropolis of Mycenae & Atreus' Treasure	156,227	372,448	65,630	137,678	109.8%
The Acropolis of Athens	1,219,717	3,019,841	481,231	816,730	69.7%
Sounio	171,348	314,506	67,646	90,637	34.0%
The Acropolis of Lindos	349,418	596,331	32,633	52,033	59.4%
Royal Tombs of Vergina	56,790	168,444	30,261	59,664	97.2%
Ancient Olympia	143,549	338,365	41,626	74,869	79.9%
Knossos (Crete)	445,160	831,320	70,089	106,592	52.1%
Phaistos (Crete)	48,599	74,817	6,212	10,164	63.6%
Ancient Korinthos <sup>(1)</sup>	59,271	153,616	23,018	44,391	92.9%
Mystras <sup>(1)</sup>	78,762	139,512	26,020	36,408	39.9%
Delphi	146,061	332,870	58,792	118,776	102.0%
Other archaeological sites	2,252,525	4,211,504	525,911	714,315	35.8%
II. VISITORS WHO PAID TICKET					
	2021 <sup>(2)</sup>	2022	JANUARY-APRIL		change
	2021 . ,	2022	2022	2023	2023/2022
Total number of visitors who paid ticket (C+D)	5,090,418	10,877,516	1,298,297	2,178,740	67.8%
C. Museums	1,289,896	2,883,216	410,849	695,407	69.3%
D. Archaeological sites	3,800,522	7,994,300	887,448	1,483,333	67.1%
III. VISITORS WITH FREE ADMISSION TICKETS					
	2021 <sup>(2)</sup> 2022	2022	JANUAF	RY-APRIL	change
	2021 * /	2022	2022	2023	2023/2022
Total number of visitors with free admission ticket (E+F)	2,266,608	4,706,036	1,006,291	1,580,172	57.0%
E. Museums	757,585	1,753,685	399,038	667,126	67.2%
F. Archaeological sites	1,509,023	2,952,351	607,253	913,046	50.4%
IV. RECEIPTS (euros)					
	2021 <sup>(2)</sup>	2022	JANUARY-APRIL		change
	2021 (2) 2022	2022	2022	2023	2023/2022
Total Receipts (G+H)	54,735,194	121,535,113	12,980,748	23,648,225	82.2%
G. Museums	10,385,644	23,361,465	2,843,177	6,076,645	113.7%
H. Archaeological sites	44,349,550	98,173,648	10,137,571	17,571,580	73.3%

 $<sup>^{(1)}</sup>$  Flat rate ticket, valid both for the museum and the archaeological site.

<sup>(2)</sup> The operation of museums was suspended gradually from November 1st 2020 until May 13th 2021. The operation of archaeological sites was suspended from November 7th 2020 until March 21st 2021, in the framework of the preventative measures against the Covid-19 pandemic.

# **EXPLANATORY NOTES**

Survey on Museums and Archaeological Sites Attendance The Survey on Museums and Archaeological Sites Attendance has been producing results since 1970. The survey collects data from the Hellenic Organization of Cultural Resources Development (HOCRED), supervised by the Ministry of Culture and Sports, on the number of visitors and the receipts from the tickets sold in the Museums and Archaeological sites of the country. The corresponding data for the Acropolis Museum is available from December 2009 onwards.

**Legal Framework** 

The survey is conducted since 1970 on a regular basis and it produces results on a monthly and yearly basis, in compliance with the Joint Ministerial Decision 15189/B379/73.

**Reference Period** 

1/4/2023 - 30/4/2023

Methodology and Definitions The survey is conducted on a monthly basis from data mainly collected from the Hellenic Organization of Cultural Resources Development (HOCRED), supervised by the Ministry of Culture and Sports, on the number of visitors and the receipts from the tickets sold in the Museums and Archaeological sites of the Country. ELSTAT tabulates and presents the data for the whole of the Country, by month and by year.

# Number of flat rate tickets:

From April 1999 onwards, in some museums and the nearby archaeological sites, in addition to the ordinary ticket, a new "flat rate ticket" was established, which is valid for both the museum and the nearby archaeological site. The total number of these flat rate tickets for **April 2023** was **125,125** 

References

More information on the Survey on Museums and Archaeological Sites Attendance and detailed time series are available on: <a href="http://www.statistics.gr/en/statistics/-/publication/SCI21/-">http://www.statistics.gr/en/statistics/-/publication/SCI21/-</a>