



HELLENIC STATISTICAL AUTHORITY

ROAD FREIGHT TRANSPORT STATISTICS: 4th Quarter 2022

The Hellenic Statistical Authority announces the results of the road freight transport survey for the fourth quarter of 2022.

- According to the survey results, in the 4th quarter of 2022 compared to the 4th quarter of 2021, an increase of 24.6% is observed in the total weight of goods which were carried by road freight vehicles registered in Greece. Specifically, in the 4th quarter of 2022, the weight of goods carried by national¹ and international² road transport vehicles, amounted to 78,038.3 k-tonnes compared with 62,648.1 k-tonnes in the respective period of 2021. The tonne-kilometres in the 4th quarter of 2022 amounted to 5,411,464.3 thousand against 4,937,801.2 thousand in the respective period of 2021, thus recording an increase by 9.6% (Table 1, Graph 1).
- Regarding the type of cargo loading in Greece, in terms of weight carried, when comparing the 4th quarter of 2021 to the 4th quarter of 2021, an increase is observed in all categories with the most significant, in absolute values, in "Solid bulk goods (no cargo unit)" by 7,829.6 k-tonnes. In terms of tonne-kilometres, an increase is observed in the categories: "Freight containers", "Any other type of cargo" and "Mobile, self-propelled units", with the most significant increase in absolute values in the category "Palletised goods" by 617,332.9 thousand tonne-kilometres while a decrease in absolute values is observed in the "Solid bulk goods (no cargo unit)" category by 120,998.7 thousand tonne-kilometres (Table 2, Graph 2).
- Table 3 illustrates, at the level of Large Geographical Areas (NUTS I), loading data with regard to the weight of freight and tonne-kilometres effected. Specifically, 39.5% of the loadings were observed in Voreia Ellada, recording an increase by 72.8% in the 4th quarter of 2022 compared with the 4th quarter of 2021. (Graphs 3 and 4).
- Table 4 illustrates, at the level of Large Geographical Areas (NUTS I), unloading data with regard to the weight of freight and tonne-kilometres effected. Specifically, 38.1% of the unloadings were observed in Voreia Ellada, recording an increase by 70.8% in the 4th quarter of 2022 compared with the 4th quarter of 2021. (Graphs 5 and 6).

Information on methodological issues:

Division of Sectoral Statistics Section of Transport Statistics K. Papadimitrakopoulos Tel: +30 213 135 3059

E mail: k.papadimitrakopoulos@statistics.qr

Information for data provision:

Tel. +30 213 135 2022 E mail. <u>data.dissem@statistics.gr</u>

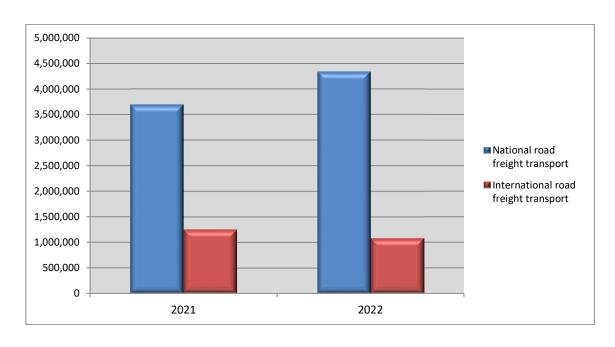
¹ National transport: transport where the point of departure and the point of arrival are located within Greece.

² International transport: the transport by a loaded or unloaded vehicle where the point of departure and the point of arrival are in different EU Member States, or a transport from an EU Member State to a non-EU Member State, or between non-EU Member States.

Table 1. Weight of transported goods and tonne-kilometres¹ effected by road freight vehicles registered in Greece, national and international transport, 4th quarter of 2021-2022

Type of road freight transport	Weight of transported goods (k-tonnes)			Transport performance in thousand tonne- Kilometers (k-tkm)			
	2021	2022	change %	2021	2022	change %	
Total	62,648.1	78,038.3	24.6	4,937,801.2	5,411,464.3	9.6	
National road freight transport	61,436.3	77,023.8	25.4	3,688,521.7	4,332,712.1	17.5	
International road freight transport	1,211.8	1,014.5	-16.3	1,249,279.5	1,078,752.2	-13.7	

Graph 1. Tonne-kilometres effected by road freight vehicles registered in Greece, 4th quarter of 2021-2022



¹ Tonne-kilometres (tkm) = weight of transported goods x distance travelled

Table 2. Weight of transported goods and tonne-kilometres effected by road freight vehicles registered in Greece, by type of cargo, 4th quarter of 2021-2022

Type of cargo	Weight	of transported (k-tonnes)	l goods	Transport performance in thousand tonne-kilometres (k-tkm)			
	2021	2022	change %	2021	2022	change %	
TOTAL	62,648.1	78,038.3	24.6	4,937,801.2	5,411,464.3	9.6	
1 - Transport of goods loaded in Greece	62,017.8	77,511.1	25.0	4,307,304.0	4,877,097.1	13.2	
Solid bulk goods (no cargo unit)	42,304.1	50,133.7	18.5	1,733,678.6	1,612,679.9	-7.0	
Palletised goods	9,267.4	15,663.6	69.0	1,779,435.8	2,396,768.7	34.7	
Liquid bulk goods (no cargo unit)	3,581.7	3,801.6	6.1	348,806.7	296,225.9	-15.1	
Freight containers	4,668.8	5,093.3	9.1	184,000.0	235,196.4	27.8	
Mobile, self-propelled units	393.3	490.5	24.7	17,561.3	53,084.4	202.3	
Any other type of cargo	1,802.5	2,328.5	29.2	243,821.7	283,141.8	16.1	
2 - Transport of goods loaded abroad (all types of cargo)	630.3	527.2	-16.4	630,497.2	534,367.2	-15.2	

Graph 2. Percentage distribution of weight of transported goods by type of cargo, loaded in Greece, 4th quarter of 2021-2022

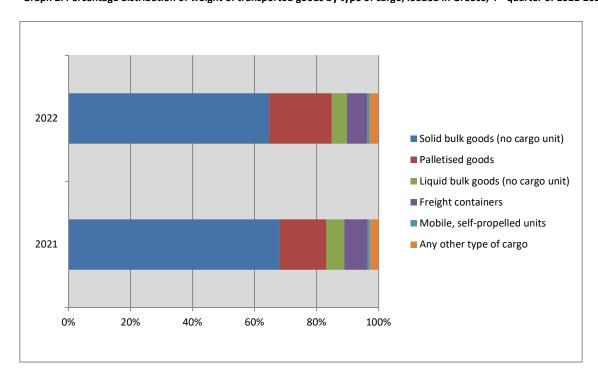
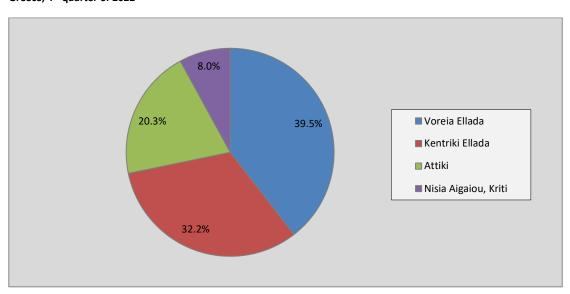


Table 3. Weight of loaded goods on road freight transport vehicles (national and international transport) and tonnekilometres effected, by place of loading in Greece, 4th quarter of 2021-2022

Place of loading	Weight of freight (k-tonnes)			Transport performance in thousand tonne- kilometres (k-tkm)		
by Great Geographic Area (NUTS I)	2021	2022	change %	2021	2022	change %
Greece, Total	62,017.8	77,511.1	25.0	4,307,304.0	4,877,097.1	13.2
Voreia Ellada	17,725.5	30,622.7	72.8	1,744,588.1	2,160,096.2	23.8
Kentriki Ellada	22,687.6	24,988.8	10.1	1,266,310.6	1,492,138.2	17.8
Attiki	15,600.8	15,730.6	0.8	1,036,718.7	1,039,545.0	0.3
Nisia Aigaiou, Kriti	6,004.0	6,169.0	2.7	259,686.7	185,317.7	-28.6

Graph 3. Percentage distribution of the weight of goods loaded on road freight transport vehicles by place of loading in Greece, 4th quarter of 2022



Graph 4. Weight of goods (k-tonnes) loaded on road freight transport vehicles, by place of loading in Greece, 4th quarter of 2021-2022

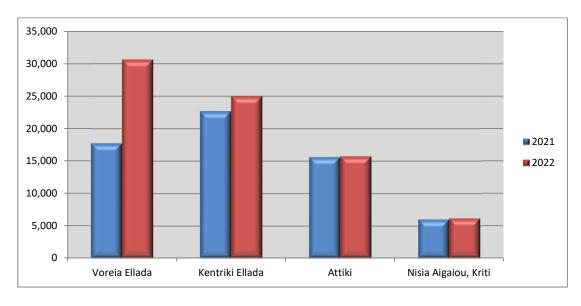
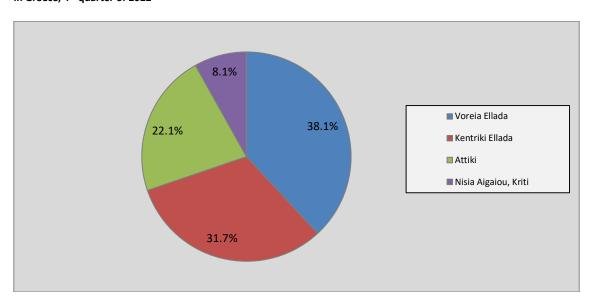


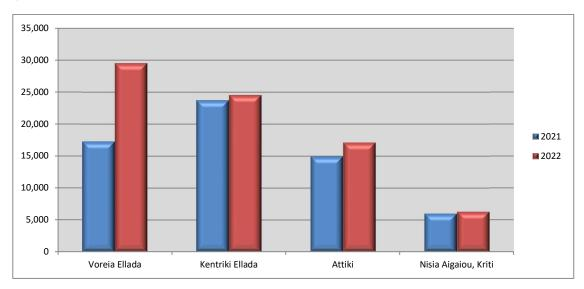
Table 4. Weight of unloaded goods from road freight transport vehicles (national and international transport) and tonnekilometres effected, by place of unloading in Greece, 4th quarter of 2021-2022

Place of unloading	Weight of freight (k-tonnes)			Transport performance in thousand tonne- kilometres (k-tkm)		
by Great Geographic Area (NUTS I)	2021	2022	change %	2021	2022	change %
Greece, Total	61,943.7	77,435.7	25.0	4,212,611.8	4,757,039.1	12.9
Voreia Ellada	17,272.0	29,494.6	70.8	1,565,539.8	1,628,668.3	4.0
Kentriki Ellada	23,733.2	24,529.5	3.4	1,280,696.4	1,493,146.3	16.6
Attiki	14,947.1	17,116.4	14.5	1,096,863.9	1,431,640.2	30.5
Nisia Aigaiou, Kriti	5,991.5	6,295.1	5.1	269,511.7	203,584.3	-24.5

Graph 5. Percentage distribution of the weight of goods unloaded from road freight transport vehicles by place of unloading in Greece, 4th quarter of 2022



Graph 6. Weight of goods (k-tonnes) unloaded from road freight transport vehicles, by place of unloading in Greece, 4th quarter of 2021-2022



EXPLANATORY NOTES

SURVEY ON ROAD FREIGHT TRANSPORT The survey on road freight transport is a quarterly survey which has been conducted in all EU Member States since 1999, by virtue of Council Regulation (EC) No 1172/98. The purpose of the survey is to monitor the carriage of goods by road by means of goods road transport vehicles, which are registered in each Member State, as well as the journeys made by such vehicles. The survey does not cover: a) goods road transport vehicles whose authorised weight or dimensions exceed the limits normally permitted in the Member States concerned and b) agricultural vehicles, military vehicles and vehicles belonging to central or local public administrations, with the exception of goods road transport vehicles belonging to public undertakings, and in particular railway undertakings. Each Member State may exclude from the scope of this Regulation goods road transport vehicles whose load capacity or maximum permissible weight is lower than a certain limit (3.5 tonnes of load capacity for Greece).

LEGAL FRAMEWORK The survey is governed by Regulation (EU) No 70/2012 of the European Parliament and of the Council on statistical returns in respect of the carriage of goods by road. This Regulation is a recast edition of the Regulation (EC) 1172/98, which has been substantially amended several times.

REFERENCE PERIOD SURVEY METHODOLOY Data refer to the 4th quarter of 2022.

The survey is conducted on a quarterly basis. The sample is equally distributed into the thirteen weeks of a quarter. Every vehicle is surveyed during a specific week of the year, from Monday to Sunday. The sample is selected on the basis of various criteria: the vehicle performing national or international road freight transport; the vehicle being for private or for public use; class of load capacity; type of chassis; registered office of the vehicle, etc. The questionnaires are processed and the data are produced in line with rules and guidelines laid down in the relevant Manual of Eurostat.

Eurostat. LARGE GEOGRAPHIC AREAS OF GREECE (NUTS I) **VOREIA ELLADA** ATTIKI **KENTRIKI ELLADA** NISIA AIGAIOU, KRITI

DEFINITIONS

<u>Registered vehicle:</u> the state of having been entered in a register of road transport vehicles, kept by an official body in a Member State. In the case of carriage by means of a combination of road transport vehicles, the complete vehicle shall be deemed to be registered in the country where the goods road transport vehicle is registered.

International Transport: a) a laden journey undertaken by a vehicle the point of departure and the point of arrival of which are in two different Member States, b) a laden journey undertaken by a vehicle from a Member State to a third country or vice versa, c) a laden journey undertaken by a vehicle between third countries, d) an unladen journey in conjunction with the carriage referred to in points a), b) and c). International carriage shall be carried out subject to possession of a Community license.

<u>National transport</u>: transport by a loaded vehicle where the point of departure and the point of arrival are located in the same country (Greece).

<u>Load capacity</u>: maximum weight of goods declared permissible by the competent authority of the country of registration of the vehicle. When the goods road transport vehicle is a road train made up of a lorry with trailer, the load capacity of the road train is the sum of the load capacities of the lorry and the trailer.

<u>Place of loading:</u> the first place in which goods are loaded on the goods road transport vehicle, which was previously completely empty.

<u>Place of unloading:</u> the last place in which goods are unloaded from the goods road transport vehicle, which is subsequently completely empty.

<u>Distance traveled</u>: actual distance excluding the distance covered by the goods road transport vehicle while being transported by another means of transport.

<u>Types of journey: 1</u>) laden journey involving one single basic transport operation 2) laden journey involving several transport operations, but not considered as a collection or distribution round, 3) laden journey of the collection or distribution round type, 4) unladen journeys.

DATA
COLLECTION
DURING THE
PANDEMIC
PERIOD OF
COVID-19

From mid-March 2020, for reasons of public health protection, visits on enterprise premises were suspended and data collection was carried out by telephone and electronic means. It should be noted that on account of the exceptional circumstances, the response rate of enterprises was lower compared with the previous quarters.

 ${\sf REMARK}$

Any differences between the totals across tables are on account of rounding up.

REFERENCES

More information can be found on the portal of ELSTAT, following the link: https://www.statistics.gr/en/statistics//publication/SME15/- .