

Piraeus, 17 June 2021

# PRESS RELEASE

# EVOLUTION OF TURNOVER OF ENTERPRISES UNDER SUSPENSION OF OPERATION DUE TO THE PANDEMIC OF THE CORONA VIRUS DISEASE 2019 (COVID-19)

## **APRIL 2021**

The Hellenic Statistical Authority (ELSTAT) announces data on the evolution of turnover of the enterprises that were under suspension of operation in March 2020, on the basis of state order, due to the pandemic of the corona virus disease 2019 (COVID-19) (corresponding link, available only in Greek, KAD of closed enterprises).

Moreover, additional discrete data are announced for the enterprises that were under suspension of operation in November 2020, on the basis of state order, for the limitation of the dispersion of the corona virus (COVID-19) (corresponding links, available only in Greek, <u>Government Gazette B'/4899/06.11.2020</u> and <u>List of KAD under suspension of operation</u>).

The current publication is a sequel of the relevant Press Releases published by ELSTAT (PR link), incorporating the most recent data on turnover from Administrative Sources for April 2021. Similar publications have been scheduled and are issued on a monthly basis, during the whole period in which the recording of the impact of COVID-19 on the performance of Greek enterprises that were under suspension of operation in the framework of the confinement measures remains relevant and warranted.

In addition, tables and graphs presenting aggregated turnover data for all enterprises and sectors of the economy throughout the period under review have been incorporated, as a comparative basis for the assessment of the effects of COVID-19 pandemic, in terms of turnover rates of change, in total and by sector.

The purpose served by these publications is to both monitor and present the evolution of the basic economic concept of interest (turnover from Administrative Sources) for the enterprises under suspension of operation, in distinct periods ranging from the beginning of the year 2020, as well as in the year 2021 during the periods of the implementation of the confinement measures and during the periods of the gradual lifting of these measures, as well as in comparison with the corresponding months of each previous year.

The published data can on the one hand highlight, which enterprises suffer more in terms of turnover decrease during the implementation periods of the confinement measures and on the other hand the relative speed at which enterprises recovered upon the gradual lifting of these measures.

Moreover, on the basis of the published data, it can be concluded from the supply side, which enterprises responded – adapted faster to the lifting of the confinement measures and to the operation under the newly imposed conditions due to the pandemic. In parallel, from the demand side, useful conclusions can be drawn indirectly as regards the enterprises that were chosen in priority and more massively by the consumers (natural persons and enterprises) during the periods of the lifting of the confinement measures, in order to satisfy their basic and other needs.

Starting from the press release published in May 2021 (reference period March and 1<sup>st</sup> quarter 2021), an updated framework for the determination of enterprises under suspension of operation and of the total of enterprises in the Greek Economy is used, which occurs from the linking at micro-data level of <u>administrative registers of enterprises</u>, of the reference year 2020, <u>administrative transactions files of the reference years 2019</u>, 2020 and 2021 and of the <u>final Statistical Business Register</u>, of the <u>reference year 2018</u>, that provides a standardized set of data, harmonized with European classifications.

Information on methodological issues:

Business Statistics Division Registers and Big Enterprises Section Head of Section: Adamantia Georgostathi

Tel.: +30 213 135 2043

e-mail: a.georgostathi@statistics.gr

Information on data provision:

Tel.: +30 213 135 2022, 2308, 2310 E-mail: <u>data.dissem@statistics.gr</u> More specifically,

The number of enterprises under suspension of operation in March 2020, according to the updated determination framework<sup>1</sup> amounted to 210,217 enterprises, which corresponds to 14.8% of the Total of Enterprises in the Greek Economy. The biggest percentage of the enterprises under suspension was recorded in section Education (89.3%) followed by section of Accommodation and Food Service Activities (85.0%). The corresponding smallest percentages were recorded in section Professional, Scientific and Technical Activities (0.2%) and in section Information and Communication (1.1%). In the following sections of economic activity there are no enterprises under obligatory suspension of operation (Table 1):

- · Agriculture, Forestry and Fishing
- Mining and Quarrying
- Manufacturing
- Electricity, Gas, Steam and Air Conditioning Supply
- Water Supply, Sewerage, Waste Management and Remediation Activities
- Construction
- Transportation and Storage
- Financial and Insurance Activities
- Real Estate Activities
- Public Administration and Defense; Compulsory Social Security.

Concerning the enterprises and the activities of the economy as a whole, the turnover in the first quarter 2021 amounted to 63,560,924 thousand euro, recording a decrease of 5.4% in comparison with the first quarter 2020, when the respective turnover was 67,158,036 thousand euro. The biggest increase in turnover per 12.5% in the first quarter 2021 compared with the first quarter 2020 was recorded from the enterprises of the section Agriculture, Forestry and Fishing. The biggest decrease in turnover per 70.4% in the first quarter 2021 compared with the first quarter 2020 was recorded from the enterprises of the section Arts, Entertainment and Recreation, while the smallest decrease in turnover per 1.6% was recorded from the enterprises of the section Construction (Table 2a).

For the enterprises of the economy as a whole, obliged to double-entry accounting bookkeeping, for which data are available on a monthly basis, the turnover in April 2021 amounted to 20,420,801 thousand euro, recording an increase of 42.2% in comparison with April 2020, when the respective turnover was 14,356,847 thousand euro. The biggest increase in turnover in April 2021 compared with April 2020 was recorded from the enterprises of the section Arts, Entertainment and Recreation and of the section Accommodation and Food Service Activities per 733.1% and 96.9% respectively. The smallest increase in turnover in April 2021 compared with April 2020 was recorded from the enterprises of the section Construction and of the section Public Administration and Defense; Compulsory Social Security per 22.2% and 23.3% respectively (Table 2b).

From the 210,217 enterprises that were under suspension of operation in March 2020, the turnover in the first quarter 2021 amounted to 2,773,843 thousand euro, recording a decrease of 39.1% in comparison with the first quarter 2020, when the respective turnover was 4,554,288 thousand euro. An increase in turnover per 21.7% in the first quarter 2021 compared with the first quarter 2020 was recorded from the enterprises of the activity class Architectural and engineering activities; technical testing and analysis. The biggest decrease in turnover per 92.6% in the first quarter 2021 compared with the first quarter 2020 was recorded from the enterprises of the activity class Motion picture, video and television programme production, sound recording and music publishing activities, while the smallest decrease in turnover per 4.1% was recorded from the enterprises of the activity class Social work activities without accommodation (Table 3a).

<sup>&</sup>lt;sup>1</sup> **Updated determination framework**: occurs from the linking at micro-data level of <u>administrative registers of enterprises</u>, <u>of the reference year 2020</u>, <u>administrative transactions files of the reference years 2019</u>, 2020 and 2021 and of the <u>final Statistical Business Register</u>, <u>of the reference year 2018</u>, that provides a standardized set of data, harmonized with European classifications.

For the enterprises under suspension of operation in March 2020, obliged to double-entry accounting bookkeeping, for which data are available on a monthly basis, the turnover in April 2021 amounted to 880,368 thousand euro, recording an increase of 222.2% in comparison with April 2020, when the respective turnover was 273,218 thousand euro. The biggest increase in turnover in April 2021 compared with April 2020 was recorded from the enterprises in the activity class Architectural and engineering activities; technical testing and analysis and of the activity class Gambling and betting activities per 2,469.1% and 1,330.9% respectively. The smallest increase in turnover in April 2021 compared with April 2020 was recorded from the enterprises in the activity class Activities of membership organisations and of the class activity Creative, arts and entertainment activities per 16.8% and 21.7% respectively (Table 3b).

In comparison with the enterprises that were under suspension of operation in March 2020, **in November 2020 were additionally under suspension of operation** enterprises of the activity class Travel agency, tour operator and other reservation service and related activities and enterprises of the activity class Human health activities (Tables 4a and 4b).

**Table 1.** Number of Enterprises in the Greek Economy (final Statistical Business Register, year 2018) and number of Enterprises Under Suspension of Operation in March 2020 and November 2020, per section of Economic Activity (NACE Rev. 2)

	ECONOMIC ACTIVITY	NUM	BER OF ENTERPRI	SES	SHARE OF ENTERPRISES (%)		
Code NACE	Description	Total	Under Su of Ope		Under Suspension of Operation		
Rev.2	Description	Total	March 2020	November 2020	March 2020	November 2020	
Α	Agriculture, Forestry and Fishing	549,361					
В	Mining and Quarrying	601					
С	Manufacturing	56,972					
D	Electricity, Gas, Steam and Air Conditioning Supply	7,446					
E	Water Supply, Sewerage, Waste Management and Remediation Activities	1,940					
F	Construction	58,771					
G	Wholesale and Retail Trade; Repair of Motor Vehicles and Motorcycles	227,461	63,360	66,000	27.9	29.0	
Н	Transportation and Storage	60,059					
I	Accommodation and Food Service Activities	106,819	90,785	65,513	85.0	61.3	
J	Information and Communication	16,372	184	187	1.1	1.1	
К	Financial and Insurance Activities	16,856					
L	Real Estate Activities	9,153					
M	Professional, Scientific and Technical Activities	134,286	328	294	0.2	0.2	
N	Administrative and Support Service Activities	20,284	2,211	2,729	10.9	13.5	
0	Public Administration and Defense; Compulsory Social Security	1,033					
Р	Education	20,901	18,661	17,026	89.3	81.5	
Q	Human Health and Social Work Activities	58,066	1,356	1,933	2.3	3.3	
R	Arts, Entertainment and Recreation	21,138	13,723	15,531	64.9	73.5	
S	Other Service Activities	38,736	19,609	19,772	50.6	51.0	
W	Unknown Activity	13,600					
	Total	1,419,855	210,217	188,985	14.8	13.3	

**Table 2a.** Turnover (in thousand €), from Administrative Sources, for the Total of Enterprises in the Greek Economy (final Statistical Business Register, year 2018), per section of Economic Activity (NACE Rev. 2)

	ECONOMIC ACTIVITY			NOVER usand €)			CHANGE %)
Code NACE Rev.2	Description	4 <sup>th</sup> Quarter 2019	1 <sup>st</sup> Quarter 2020	4 <sup>th</sup> Quarter 2020	1 <sup>st</sup> Quarter 2021	4 <sup>th</sup> Quarter 2020/2019	1 <sup>st</sup> Quarter 2021/2020
Α	Agriculture, Forestry and Fishing	2,470,504	1,394,500	2,607,280	1,569,069	5.5	12.5
В	Mining and Quarrying	259,537	171,031	234,637	174,449	-9.6	2.0
С	Manufacturing	16,135,548	14,236,592	14,944,345	14,587,601	-7.4	2.5
D	Electricity, Gas, Steam and Air Conditioning Supply	5,141,085	4,467,429	5,169,311	4,852,156	0.5	8.6
E	Water Supply, Sewerage, Waste Management and Remediation Activities	546,451	436,036	555,565	456,630	1.7	4.7
F	Construction	3,284,108	1,730,046	3,277,993	1,701,900	-0.2	-1.6
G	Wholesale and Retail Trade; Repair of Motor Vehicles and Motorcycles	32,829,561	28,293,929	30,455,598	27,372,355	-7.2	-3.3
н	Transportation and Storage	4,092,813	3,321,908	3,269,774	2,672,382	-20.1	-19.6
I	Accommodation and Food Service Activities	2,293,856	1,210,339	1,200,750	558,562	-47.7	-53.9
J	Information and Communication	3,280,394	2,633,288	3,232,598	2,687,828	-1.5	2.1
К	Financial and Insurance Activities	2,510,125	3,683,292	2,489,226	2,264,395	-0.8	-38.5
L	Real Estate Activities	710,709	398,152	514,549	277,875	-27.6	-30.2
M	Professional, Scientific and Technical Activities	3,253,265	1,989,689	3,271,900	2,094,509	0.6	5.3
N	Administrative and Support Service Activities	1,719,296	1,088,979	1,311,185	970,250	-23.7	-10.9
0	Public Administration and Defense; Compulsory Social Security	151,319	88,719	143,970	90,725	-4.9	2.3
Р	Education	144,085	81,369	114,177	60,374	-20.8	-25.8
Q	Human Health and Social Work Activities	600,497	502,446	639,413	557,423	6.5	10.9
R	Arts, Entertainment and Recreation	1,486,707	1,104,558	803,336	326,974	-46.0	-70.4
S	Other Service Activities	386,953	255,195	319,877	209,565	-17.3	-17.9
W	Unknown Activity	68,975	70,539	98,399	75,902	42.7	7.6
	Total	81,365,788	67,158,036	74,653,883	63,560,924	-8.2	-5.4

## Note:

Enterprises with single-entry accounting bookkeeping are obliged to submit data to tax authorities on a quarterly basis, while enterprises with double-entry accounting bookkeeping are obliged to submit data on a monthly basis. Therefore, for the total of enterprises, data are available only on a quarterly basis.

**Table 2b.** Turnover (in thousand €), from Administrative Sources, for the Total of Enterprises in the Greek Economy (final Statistical Business Register, year 2018), obliged to double-entry accounting bookkeeping, per section of Economic Activity (NACE Rev. 2)

	ECONOMIC ACTIVITY			IOVER usand €)		RATE OF CHANGE (%)	
Code NACE Rev.2	Description	March 2020	April 2020	March 2021	April 2021	March 2021/2020	April 2021/2020
Α	Agriculture, Forestry and Fishing	196,841	182,322	256,067	233,123	30.1	27.9
В	Mining and Quarrying	59,389	58,049	69,091	72,537	16.3	25.0
С	Manufacturing	4,476,692	3,490,639	5,412,837	5,406,140	20.9	54.9
D	Electricity, Gas, Steam and Air Conditioning Supply	1,362,062	1,300,505	(**)	(**)	(**)	(**)
E	Water Supply, Sewerage, Waste Management and Remediation Activities	134,429	114,092	165,741	167,226	23.3	46.6
F	Construction	556,976	443,904	529,959	542,498	-4.9	22.2
G	Wholesale and Retail Trade; Repair of Motor Vehicles and Motorcycles	6,984,116	5,815,696	7,982,414	8,591,331	14.3	47.7
Н	Transportation and Storage	801,042	556,973	776,876	843,479	-3.0	51.4
I	Accommodation and Food Service Activities	104,179	50,162	84,784	98,773	-18.6	96.9
J	Information and Communication	923,637	721,564	953,409	913,095	3.2	26.5
К	Financial and Insurance Activities	739,749	677,626	(**)	(**)	(**)	(**)
L	Real Estate Activities	111,928	83,809	113,465	108,843	1.4	29.9
М	Professional, Scientific and Technical Activities	472,737	414,209	601,352	567,069	27.2	36.9
N	Administrative and Support Service Activities	289,133	245,523	300,730	317,916	4.0	29.5
0	Public Administration and Defense; Compulsory Social Security	22,965	21,940	23,203	27,043	1.0	23.3
Р	Education	15,141	12,512	15,983	19,307	5.6	54.3
Q	Human Health and Social Work Activities	126,828	102,114	171,918	161,887	35.6	58.5
R	Arts, Entertainment and Recreation <sup>2</sup>	198,080	26,248	87,108	218,671	-56.0	733.1
S	Other Service Activities	35,976	27,380	32,443	38,952	-9.8	42.3
w	Unknown Activity	15,795	11,580	17,435	23,345	10.4	101.6
	Total	17,627,695	14,356,847	19,925,062	20,420,801	13.0	42.2

<sup>(\*\*)</sup> Extraordinary transactions were recorded in the data. Therefore, they are not published as they are not comparable.

-

<sup>&</sup>lt;sup>2</sup> Section Arts, Entertainment and Recreation includes a wide range of activities to meet varied cultural, entertainment and recreational interests of the general public, including live performances, operation of museum sites, gambling, sports and recreation activities.

**Table 3a.** Turnover (in thousand €) from Administrative Sources for the Total of Enterprises under Suspension of Operation in March 2020, per Economic Activity Class (NACE Rev. 2)

	ECONOMIC ACTIVITY			IOVER usand €)		RATE OF CHANGE (%)	
Code NACE Rev. 2	Description	4 <sup>th</sup> Quarter 2019	1 <sup>st</sup> Quarter 2020	4 <sup>th</sup> Quarter 2020	1 <sup>st</sup> Quarter 2021	4 <sup>th</sup> Quarter 2020/2019	1 <sup>st</sup> Quarter 2021/2020
47	Retail trade, except of motor vehicles and motorcycles	3,504,260	2,052,695	2,447,223	1,781,849	-30.2	-13.2
55	Accommodation	819,367	224,165	403,353	84,309	-50.8	-62.4
56	Food and beverage service activities	1,351,886	923,927	728,396	422,611	-46.1	-54.3
59	Motion picture, video and television programme production, sound recording and music publishing activities	24,225	16,114	2,785	1,198	-88.5	-92.6
71	Architectural and engineering activities; technical testing and analysis <sup>3</sup> 31,019		22,891	21,683	27,858	-30.1	21.7
77	Rental and leasing activities	23,205	13,803	17,391	11,684	-25.1	-15.4
82	Office administrative, office support and other business support activities	69,782	56,228	22,589	14,498	-67.6	-74.2
85	Education	138,451	78,396	110,213	57,864	-20.4	-26.2
88	Social work activities without accommodation	13,841	11,541	13,284	11,068	-4.0	-4.1
90	Creative, arts and entertainment activities	58,631	40,326	43,388	23,911	-26.0	-40.7
91	Libraries, archives, museums and other cultural activities	32,132	19,323	29,835	13,847	-7.1	-28.3
92	Gambling and betting activities	1,228,393	906,689	547,375	193,903	-55.4	-78.6
93	Sports activities and amusement and recreation activities	130,566	116,010	151,947	78,052	16.4	-32.7
94	Activities of membership organisations	8,471	4,244	5,208	2,892	-38.5	-31.9
96	Other personal service activities	108,765	67,936	71,692	48,299	-34.1	-28.9
	Total	7,542,994	4,554,288	4,616,362	2,773,843	-38.8	-39.1

# Note:

Enterprises with single-entry accounting bookkeeping are obliged to submit data to tax authorities on a quarterly basis, while enterprises with double-entry accounting bookkeeping are obliged to submit data on a monthly basis. Therefore, for the total of enterprises, data are available only on a quarterly basis.

<sup>3</sup> In the division Architectural and engineering activities; technical testing and analysis are classified, among others, the activities related to the periodic road-safety testing of motor vehicles.

**Table 3b.** Turnover (in thousand €), from Administrative Sources, for Enterprises Under Suspension of Operation in March 2020, obliged to double-entry accounting bookkeeping, per Economic Activity Class (NACE Rev. 2)

	ECONOMIC ACTIVITY			IOVER usand €)		RATE OF CHANGE (%)	
Code NACE Rev. 2	Description	March 2020	April 2020	March 2021	April 2021	March 2021/2020	April 2021/2020
47	Retail trade, except of motor vehicles and motorcycles	306,619	184,531	306,493	538,101	-0.04	191.6
55	Accommodation	35,400	16,913	25,007	33,141	-29.4	95.9
56	Food and beverage service activities	60,136	27,902	48,554	54,452	-19.3	95.2
59	Motion picture, video and television programme production, sound recording and music publishing activities	1,881	151	211	273	-88.8	80.8
71	Architectural and engineering activities; technical testing and analysis <sup>4</sup>	4,040	311	8,194	7,990	102.8	2,469.1
77	Rental and leasing activities	1,040	825	1,409	1,506	35.5	82.5
82	Office administrative, office support and other business support activities	5,932	1,788	5,086	4,048	-14.3	126.4
85	Education	14,694	12,258	15,565	19,066	5.9	55.5
88	Social work activities without accommodation	1,716	3,351	(**)	4,717	(**)	40.8
90	Creative, arts and entertainment activities	10,864	4,148	10,393	5,050	-4.3	21.7
91	Libraries, archives, museums and other cultural activities	2,488	2,069	1,655	3,060	-33.5	47.9
92	Gambling and betting activities	155,241	12,931	41,347	185,024	-73.4	1,330.9
93	Sports activities and amusement and recreation activities	25,305	4,805	32,161	20,352	27.1	323.6
94	Activities of membership organisations	98	561	86	655	-12.2	16.8
96	96 Other personal service activities <sup>5</sup>		674	1,876	2,933	9.6	335.2
	Total	627,165	273,218	500,658	880,368	-20.2	222.2

<sup>(\*\*)</sup> Extraordinary transactions were recorded in the data. Therefore, they are not published as they are not comparable.

<sup>&</sup>lt;sup>4</sup> In the division Architectural and engineering activities; technical testing and analysis are classified, among others, the activities related to the periodic road-safety testing of motor vehicles.

<sup>&</sup>lt;sup>5</sup> In the division Other personal service activities are included types of services, such as washing and (dry-) cleaning of textiles and fur products, hairdressing and other beauty treatment, funeral and related activities.

**Table 4a:** Turnover (in thousand €), from Administrative Sources, for the Total of Enterprises, which belong to activity classes that were Under Suspension of operation for the first time in November 2020

ECC	DNOMIC ACTIVITY	Number of enterprises under		TURI (in tho	RATE OF CHANGE (%)			
Code NACE Rev. 2	Description	suspension of operation for the first time in November 2020	4 <sup>th</sup> Quarter 2019	1 <sup>st</sup> Quarter 2020	4 <sup>th</sup> Quarter 2020	1 <sup>st</sup> Quarter 2021	4 <sup>th</sup> Quarter 2020/2019	1 <sup>st</sup> Quarter 2021/2020
79	Travel agency, tour operator and other reservation service and related activities	19	636	255	212	104	-66.7	-59.2
86	Human health activities	820	3,839	3,378	3,459	3,364	-9.9	-0.4

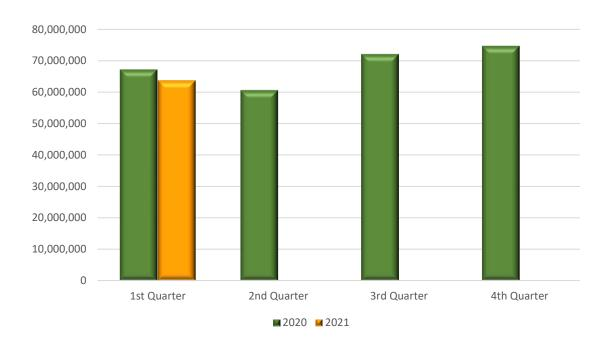
### Note:

Enterprises with single-entry accounting bookkeeping are obliged to submit data to tax authorities on a quarterly basis, while enterprises with double-entry accounting bookkeeping are obliged to submit data on a monthly basis. Therefore, for the total of enterprises, data are available only on a quarterly basis.

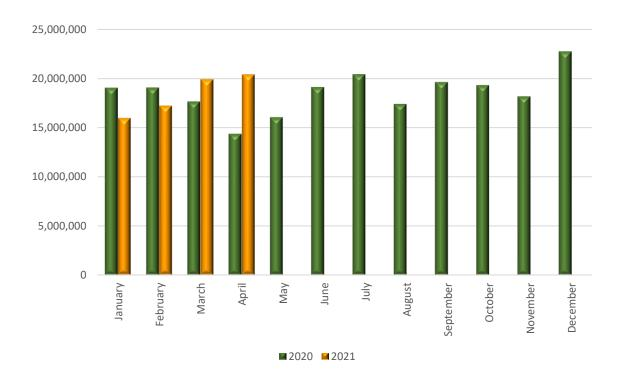
**Table 4b:** Turnover (in thousand €), from Administrative Sources, for Enterprises obliged to double-entry accounting bookkeeping, which belong to activity classes that were Under Suspension of Operation for the first time in November 2020

ECONOMIC ACTIVITY			TURN (in thou	RATE OF CHANGE (%)			
Code NACE Rev. 2	Description	March 2020	April 2020	March 2021	April 2021	March 2021/2020	April 2021/2020
79	Travel agency, tour operator and other reservation service and related activities	30	6	37	115	23.3	1,816.7
86	Human health activities	351	234	328	441	-6.6	88.5

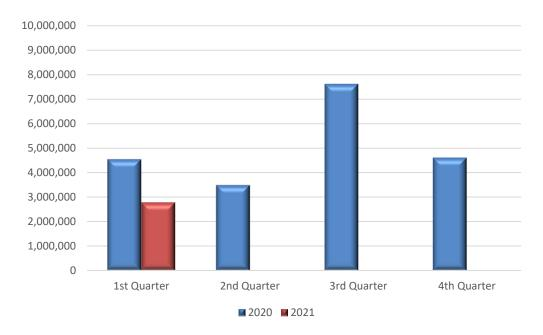
**Graph 1**. Turnover (in thousand €), for the Total of Enterprises in the Greek Economy



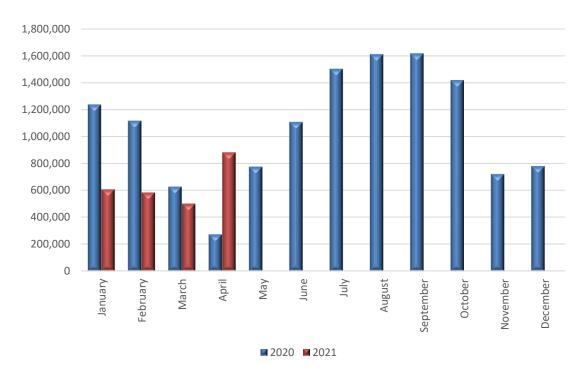
**Graph 2**. Turnover (in thousand €) only for the Enterprises obliged to double-entry accounting bookkeeping (monthly data submission)



**Graph 3.** Turnover (in thousand €), for the Total of Enterprises under Suspension of Operation, in March 2020



**Graph 4**. Turnover (in thousand €) <u>only</u> for the Enterprises under Suspension of Operation in March 2020, obliged to double-entry accounting bookkeeping (monthly data submission)



#### **METHODOLOGICAL NOTES**

# Generally

The present Press Release provides statistical data on enterprises classified in the economic activity classes that were or are under suspension of operation on the basis of state order in March 2020, due to the pandemic of the corona virus disease 2019 (COVID-19), (relevant link from the Ministry of Finance webpage, available only in Greek, <u>KAD of closed enterprises</u>).

These statistical data have been compiled on the basis of the linking and processing of primary data from the following sources:

- The final Statistical Business Register of ELSTAT, of the reference year 2018.
- Administrative registers of enterprises, of the reference year 2020.
- Administrative transactions files (tax, etc) of the reference years 2019, 2020 and 2021.

In particular, the following primary data have been used per source:

- Active enterprises and the economic activity class from the final Statistical Business Register of the reference year 2018.
- The population of legal units (VAT number) classified in KAD (Codes of Activity) with temporary suspension of operation, from administrative registers of enterprises, of year 2020.
- Income data from administrative transactions files of the years 2019, 2020 and 2021.

It has to be noted, that after the process of matching the KAD codes to the classes of the Statistical Classification of Economic Activities (NACE Rev. 2), for which a total (referring to all the underlying activities) or a partial suspension of operation is applied for the enterprises that are classified to them on the basis of state order in March 2020, follows the linking with the data of the final Statistical Business Register of the year 2018, which is the main reference framework for the current Press Release. This linking leads to different results as regards the share of enterprises under suspension of operation per economic activity class NACE Rev.2, (mainly, because there are enterprises that were operating during the whole or part of the year 2018 and they were closed from 2019 onwards).

After the application of the same methodology, the number of enterprises that were under suspension of operation in November 2020, on the basis of state order, has been defined (corresponding links, available only in Greek, *Government Gazette B'*/4899/06.11.2020 and *List of KAD under suspension of operation*).

## Statistical classifications

For the economic activities, the European statistical classification of economic activities <u>NACE Rev. 2</u> is used. It is noted that an automatic transition from KAD to codes of NACE Rev. 2 classification was applied on the basis of valid correspondence rules.

## Reference Period

April 2021.

Statistical unit

The statistical unit is the legal unit (distinct VAT numbers).

# Comparability

The announced statistical data are comparable with the data of the final Statistical Business Register of ELSTAT, of the reference year 2018 (relevant link from the webpage of ELSTAT, where tables and information on the methodology applied are provided <u>Statistical Business Register</u>).

# References

Analytical tables are available under ELSTAT's website (<u>www.statistics.gr</u>) at the following link: <a href="https://www.statistics.gr/en/statistics/-/publication/SBR02/">https://www.statistics.gr/en/statistics/-/publication/SBR02/-</a>

# **ANNEX**

List of Codes of National Activities (KAD), for which suspension of operation holds, which correspond to part of classes of specific divisions of the Statistical Classification of Economic Activities (NACE Rev. 2)

	ssification of	Codes of Activities (KAD) under suspension of operation								
Economic (NACE			Marc	ch 2020	отол от орола	Novembe	er 2020			
Division	Class	4-digit codes	6-digit, 8-digit codes	Exceptions from 4-digit KAD under suspension of operation	4-digit codes	6-digit, 8-digit codes	Exceptions from 4-digit KAD under suspension of operation			
47	4711									
47	4719	4719		47.19.10.01	4719		47.19.10.0			
		1,15		47.19.10.02	1, 10		47.19.10.0			
47	4721									
47	4722									
47	4723									
47	4724									
47 47	4725 4726									
47	4726									
47	4729									
47	4730	4741			4741					
47	4741	4742			4741					
47	4742	4743			4743					
47	4743	4751			4751					
47	4752	4752			4752					
47	4753	4753			4753					
47	4754	4754			4754					
47	4759	4759			4759					
47	4761	4761			4761					
47	4762		47.62.63			47.62.63				
47	4763	4763			4763					
47	4764	4764			4764					
47	4765	4765			4765					
47	4771	4771			4771					
47	4772	4772			4772					
47	4773									
47	4774									
47	4775	4775		47.75.76.19	4775		47.75.76.1			
47	4776	4776		47.76.77.02, 47.76.77.04 47.76.77.05, 47.76.77.06 47.76.77.07, 47.76.77.08 47.76.77.09, 47.76.77.13 47.76.77.14, 47.76.77.15 47.76.77.16, 47.76.77.17 47.76.77.18, 47.76.77.19 47.76.77.20 47.76.78, 47.76.79	4776		47.76.77.02, 47.76.77.0 47.76.77.05, 47.76.77.0 47.76.77.07, 47.76.77.0 47.76.77.09, 47.76.77.1 47.76.77.14, 47.76.77.1 47.76.77.16, 47.76.77.1 47.76.77.18, 47.76.77.1 47.76.77.2			
47	4777	4777			4777					
47	4778	4778		47.78.84, 47.78.85 47.78.87, 47.78.88	4778		47.78.84, 47.78.8 47.78.86.24, 47.78.8 47.78.8			
47	4779	4779			4779		,			
47	4781									
47	4782	4782			4782					
47	4789	4789			4789					
47	4791									
47	4799				4799		47.99.16.01, 47.99.17.0 47.99.21.01, 47.99.24.0 47.99.8			

Economic	assification of Activities	Codes of Activities (KAD) under suspension of operation								
(NACE	Rev. 2)		Marc	ch 2020		Novembe	er 2020			
Division	Class	4-digit codes	6-digit, 8-digit codes	Exceptions from 4-digit KAD under suspension of operation	4-digit codes	6-digit, 8-digit codes	Exceptions from 4-digit KAD under suspension of operation			
55	5510	5510								
55	5520	5520								
55	5530	5530								
55	5590									
56	5610	5610			5610					
56	5621	5621			5621					
56	5629		56.29.20.02 56.29.20.04 56.29.20.05		5629		56.29.20.01			
56	5630	5630			5630					
59	5911									
59	5912									
59	5913									
59	5914	5914			5914					
59	5920									
71	7111									
71	7112									
71	7120		71.20.14			71.20.14				
77	7711									
77	7712									
77	7721	7721			7721					
77	7722	7722			7722					
77	7729	7729			7729					
77	7731									
77	7732									
77	7733									
77	7734									
77	7735									
77	7739					77.39.13 77.39.19.03				
77	7740									
79	7911									
79	7912									
79	7990					79.90.32 79.90.39				
82	8211									
82	8219									
82	8220									
82	8230	8230			8230					
82	8291									
82	8292									
82	8299									

Statistical Classification of Economic Activities					Activities (KAD				
	Rev. 2)		Mar	ch 2020	November 2020				
Division	Class	4-digit codes	6-digit, 8-digit codes	Exceptions from 4-digit KAD under suspension of operation	4-digit codes	6-digit, 8-digit codes	Exceptions from 4-digit KAD under suspension of operation		
85	8510	8510		operation	8510		орегиноп		
85	8520	8520							
85	8531	8531							
85	8532	8532							
85	8541	8541							
85	8542	8542							
85	8551	8551			8551		85.51.10.06		
85	8552	8552			8552				
85	8553	8553			8553				
85	8559	8559			8559				
85	8560	8560							
86	8610								
86	8621								
86	8622								
86	8623								
86	8690					86.90.19.10			
88	8810	8810				88.10.11			
00	9910	0010				88.10.12			
88	8891	8891				88.91.1	88.91.12, 88.91.13.03		
88	8899								
90	9001				9001				
90	9002	9002			9002				
90	9003					90.03.11.04 90.03.11.07 90.03.11.17 90.03.11.18			
90	9004	9004			9004				
91	9101	9101			9101				
91	9102	9102			9102				
91	9103	9103			9103				
91	9104	9104			9104				
92	9200	9200		92.00.14, 92.00.21	9200		92.00.14, 92.00.21		
93	9311	9311			9311				
93	9312	9312			9312				
93	9313	9313			9313				
93	9319	9319			9319		93.19.13.03		
93	9321	9321			9321				
93	9329	9329			9329				
94	9411								
94	9412								
94	9420								
94	9491								
94	9492								
94	9499		94.99.16.01 94.99.16.02			94.99.16			
96	9601								
96	9602	9602			9602				
96	9603								
96	9604	9604			9604				
96	9609		96.09.19.06 96.09.19.08 96.09.19.09 96.09.19.12 96.09.19.16 96.09.19.17			96.09.19.06 96.09.19.08 96.09.19.09 96.09.19.12 96.09.19.16 96.09.19.17			