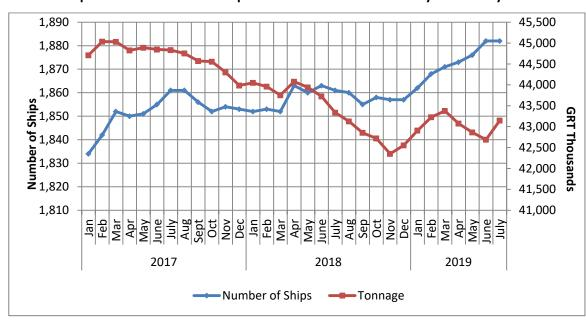


PRESS RELEASE

GREEK MERCHANT FLEET: July 2019 (Provisional data)

The Hellenic Statistical Authority (ELSTAT) announces data on the Greek Merchant Fleet (for vessels of 100 GRT¹) for July 2019. Particularly:

- The Greek Merchant Fleet increased by 1.1% in July 2019 compared with July 2018. While no change was recorded in July 2018 compared with July 2017 (Table 1).
- The gross tonnage of the Greek Merchant Fleet, for vessels of 100 GRT and over, recorded a decrease of 0.4% in July 2019 compared with July 2018. A decrease of 3.3% was also recorded in July 2018 compared with July 2017 (Table 1).



Graph 1: Greek Merchant ships of 100 GRT and over: January 2017 - July 2019

Information on methodological issues:

Division of Sectoral Statistics Section of Transport Statistics P. Tzortzi, F.Georgakopoulou

Tel: +30 213 135 2187, +30 213 135 3090

Fax: +30 213 135 2757 E mail: p.tzortzi@statistics.gr

f.georgakopoulou@statistics.gr

Information for data provision: Tel. +30 213 135 2022 E mail. data.dissem@statistics.gr

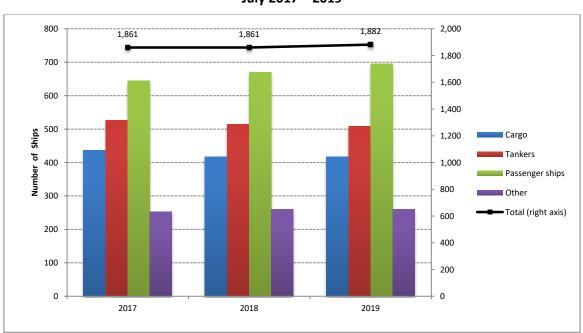
_

¹ **GRT:** Gross Tonnage

Table 1. Number and tonnage of Greek Merchant ships of 100 GRT and over, by types of ships, July 2017 – 2019

July Change % Change % 2017 2018 2019 2018/2017 2019/2018 Number Types Number Tonnage Number Tonnage Tonnage Number Tonnage Number Tonnage of ships of Ships (GRT) Cargo 437 13,619,366 417 12,939,904 -4.6 -5.0 417 12,373,917 0.0 -4.4 **Tankers** 527 29,781,378 514 28,992,716 -2.5 509 29,372,684 -1.0 -2.6 1.3 Passenger ships 644 1,342,865 670 1,310,182 4.0 -2.4 696 1,311,251 3.9 0.1 Other 253 88,861 260 91,972 2.8 3.5 260 89,122 0.0 -3.1 Total: 1,861 44,832,470 1,861 43,334,774 0.0 -3.3 1,882 43,146,974 1.1 -0.4

Graph 2a: Number of Greek Merchant ships of 100 GRT and over, by types of ships, July 2017 – 2019



Graph 2b: Tonnage of Greek Merchant Ships of 100 GRT and over, by types of ships, July 2017 – 2019

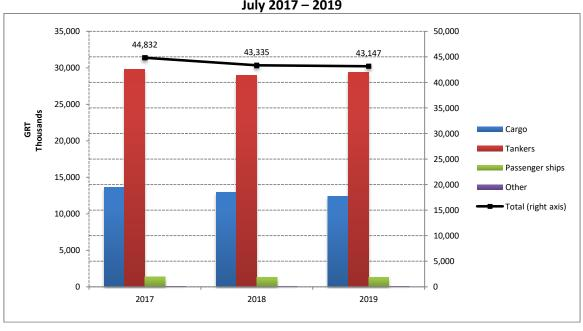


Table 2. Distribution of the Greek Merchant ships of 100 GRT and over, by tonnage groups, July 2017-2019

July												
	2017		2018		Change % 2018/2017		2019		Change % 2019/2018			
Tonnage	Number	Tonnage	Number	Tonnage	Number	Tonnage	Number	Tonnage	Number	Tonnage		
Groups	of Ships	(GRT)	of Ships	(GRT)	of Ships	(GRT)	of Ships	(GRT)	of Ships	(GRT)		
[100-500)	762	193,469	788	196,730	3.4	1.7	816	202,270	3.6	2.8		
[500-3,000)	350	432,152	353	435,525	0.9	0.8	353	434,417	0.0	-0.3		
[3,000-7,000)	74	325,872	74	329,241	0.0	1.0	76	337,723	2.7	2.6		
[7,000-10,000)	21	178,711	24	204,176	14.3	14.2	25	211,833	4.2	3.8		
[10,000-20,000)	49	725,149	46	674,985	-6.1	-6.9	50	734,304	8.7	8.8		
[20,000-30,000)	79	2,103,072	73	1,922,595	-7.6	-8.6	68	1,793,657	-6.8	-6.7		
[30,000+	526	40,874,045	503	39,571,522	-4.4	-3.2	494	39,432,770	-1.8	-0.4		
Total:	1,861	44,832,470	1,861	43,334,774	0.0	-3.3	1,882	43,146,974	1.1	-0.4		

Graph 3: Distribution of Greek Merchant ships of 100 GRT and over, by tonnage groups, July 2017 - 2019

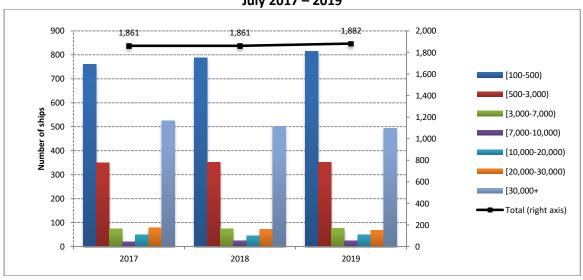
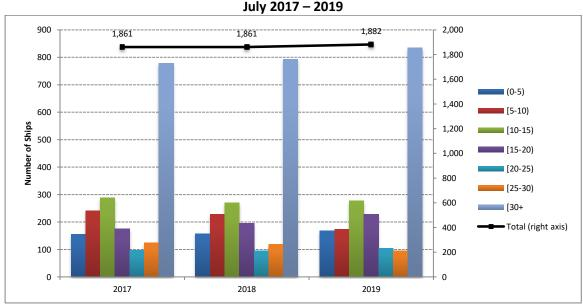


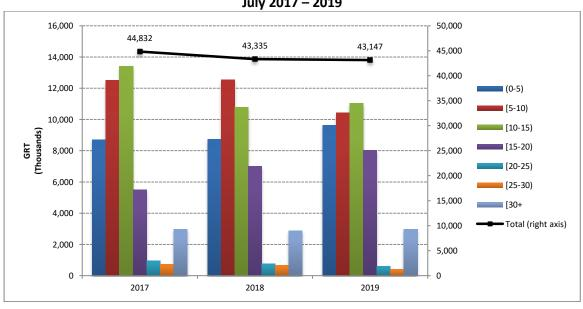
Table 3. Distribution of Greek Merchant ships of 100 GRT and over, by age groups, July 2017 – 2019

July											
	2017		2018		Change % 2018/2017		2019		Change % 2019/2018		
Age Groups	Number of Ships	Tonnage (GRT)	Number of Ships	Tonnage (GRT)	Number of Ships	Tonnage (GRT)	Number of Ships	Tonnage (GRT)	Number of Ships	Tonnage (GRT)	
(0-5)	155	8,716,907	158	8,719,811	1.9	0.0	168	9,618,610	6.3	10.3	
[5-10)	242	12,513,437	229	12,556,482	-5.4	0.3	173	10,427,216	-24.5	-17.0	
[10-15)	289	13,406,091	271	10,771,747	-6.2	-19.7	277	11,046,691	2.2	2.6	
[15-20)	175	5,507,402	196	7,012,214	12.0	27.3	228	8,040,675	16.3	14.7	
[20-25)	97	967,880	95	752,414	-2.1	-22.3	105	617,845	10.5	-17.9	
[25-30)	125	739,856	119	657,468	-4.8	-11.1	96	422,398	-19.3	-35.8	
[30+	778	2,980,897	793	2,864,638	1.9	-3.9	835	2,973,539	5.3	3.8	
Total:	1,861	44,832,470	1,861	43,334,774	0.0	-3.3	1,882	43,146,974	1.1	-0.4	

Graph 4a: Distribution of Greek Merchant ships 100 GRT and over, by age groups, July 2017 – 2019



Graph 4b: Tonnage of Greek Merchant ships of 100 GRT and over, by age groups, July 2017 – 2019



METHODOLOGICAL NOTES

Survey

Greek The Survey on the Greek Merchant Fleet is conducted on a monthly basis since 1964 Merchant Fleet without any major methodological changes ever since. The purpose of the survey is to fully record statistical data on the number and basic characteristics of the Greek merchant ships, thus depicting the evolution over the course of time of the Greek merchant fleet.

Framework

Legal The survey is conducted in compliance with the joint Ministerial Decision (No 6792/G-81/11-4-97), signed by the Minister of National Economy and the Minister of Mercantile Marine.

Period

Reference The results of the survey refer to the end of July 2019.

Coverage The survey covers all domestic Port Authorities, as well as Greek Consular Port Authorities abroad, which keep ship registers. These Authorities have to send a report on a monthly basis to the Hellenic Statistical Authority (ELSTAT), pertaining to the changes in the Greek merchant ships registered in their ship registers.

Definitions Merchant ship: Seagoing self-propelled vessel, at least of 10 GRT, designed for the carriage of goods, transport of passengers, for fishing, towing or specially fitted out for other commercial maritime activities.

> Greek merchant fleet: The total number of the merchant ships registered in Greece, which belong to natural or legal persons residing on the Greek territory. The Greek flag carried by these ships means that all their maritime activities (subsidies for ship building, cargo limitations and other tax provisions) are governed by commercial and economic rules which are laid down by the respective Greek authorities.

> Gross Register Tonnage (GRT): Refers to the spaces within the hull and of the enclosed spaces above the deck which are available for carrying goods, food, passengers and crew. GRT is equal to the volume of 100 cubic feet or 2.83 m³.

> Net Register Tonnage (NRT): It is derived from the gross tonnage by deducting allowances in respect of spaces used for the crew, navigating and propelling machinery, fuel and water ballasts, and other spaces not used for passengers or

> Age of ship: indicated by the year of original construction of the hull or that of the hull containing the engine room.

Methodology

It is an exhaustive survey conducted by all domestic Port Authorities and Greek Consular Port Authorities abroad, which report to ELSTAT, on a monthly basis, on changes in the ships pertaining to: a) new registrations of ships in the ship registers, b) change in the name of a ship, c) change of ownership, d) transfers to or from a different port, e) deletion of a ship from a ship's register, f) final measurement remeasurement of ships, g) replacement of the ship's engine.

All these data, after being dully processed, are used to update, through a specially designed software application, the Official Register of Greek Merchant Ships. This Register is used for the production of monthly and annual statistical results.

References Further information (tables, charts) concerning the Survey on the Greek Merchant Fleet can be found on the webpage of ELSTAT (www.statistics.gr), under the link: << Industry, Trade, Services, Transport > Transport > Shipping > Greek Merchant Fleet of 100 GRT and over>>