

Piraeus, 9 - 9 - 2013

PRESS RELEASE

Issuing of Motor Vehicle Circulation Licences: August 2013

The Hellenic Statistical Authority announces that in August 2013, 4.854 road motor cars (both new and used from abroad) were put into circulation for the first time, recording a 6,5% decrease compared with the corresponding month of 2012 when the number of road motor cars was 5.189. In August 2012, a decrease of 44,1% had been observed in comparison with the corresponding month of 2011.

The new motorcycles (over 50cc) that were put into circulation for the first time in August 2013 amounted to 2.676, against 3.338 in 2012, thus recording a 19,8% decrease. In August 2012, a decrease of 28,6% had been observed in comparison with the corresponding month of 2011.

During the period January - August 2013, 54.010 road motor cars (both new and used from abroad) were put into circulation for the first time, representing a 3,0% decrease compared to the corresponding period of 2012 when the number of road motor cars was 55.678. During the period January - August 2012 a decrease of 40,4% had been observed in comparison with the corresponding period of 2011.

During the period January - August 2013 the circulation of new motorcycles (over 50cc) amounted to 23.165, against 25.418 in 2012, thus representing a 8,9% decrease. A decrease of 31,3% had been observed during the period January - August 2012 in comparison with the corresponding period of 2011.

Information:

Division of Statistics on Trade and Services Section of Transport, Communications and Mass Media

Konstantinos Menexes

Telephone : (0030) 213 1352500 FAX : (0030) 213 1352496 e-mail : menexesk@statistics.gr

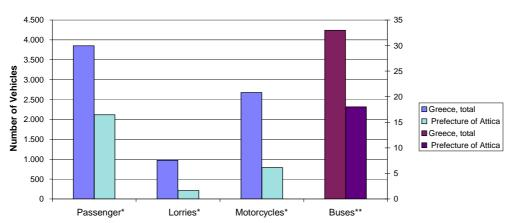
Table 1. Road motor vehicles, both new and used, put into circulation for the first time in Greece: August 2011 - 2013

			August				Change (%)			
Category of Road Motor	2013		2012		2011		2013/2012		2012/2011	
Vehicles	Total	Used	Total	Used	Total	Used	Total	Used	Total	Used
<u> </u>			Gre	ece, total	L				L	
Road Motor Vehicles,total	7.530	1.309	8.527	1.172	13.963	1.643	-11,7	11,7	-38,9	-28,7
1. Road motor cars	4.854	1.209	5.189	1.078	9.286	1.517	-6,5	12,2	-44,1	-28,9
Passenger Cars	3.851	482	4.268	396	7.931	643	-9,8	21,7	-46,2	-38,4
Buses	33	29	21	15	14	13	57,1	93,3	50,0	15,4
Lorries	970	698	900	667	1.341	861	7,8	4,6	-32,9	-22,5
2. Motorcycles > 50 cc	2.676	100	3.338	94	4.677	126	-19,8	6,4	-28,6	-25,4
·			Prefec	ture of Att	ica			[']	·· '	
Road Motor Vehicles,total	3.137	269	3.590	190	5.539	266	-12,6	41,6	-35,2	-28,6
1. Road motor cars	2.347	256	2.509	180	4.025	252	-6,5	42,2	-37,7	-28,6
Passenger Cars	2.118	136	2.360	96	3.819	146	-10,3	41,7	-38,2	-34,2
Buses	18	18	3	3	4	3	500,0	500,0	-25,0	0,0
Lorries	211	102	146	81	202	103	44,5	25,9	-27,7	-21,4
2. Motorcycles > 50 cc	790	13	1.081	10	1.514	14	-26,9	30,0	-28.6	-28,6

					Change (%)				
Category of Road Motor Vehicles	Average Sep Aug. 201		Average Sep Aug. 20		Average S Aug. 20 Average S Aug.	13 ⁽¹⁾ / sep. 2011 -			
	Total	Used	Total	Used	Total	Used			
	Greece, total								
Road Motor Vehicles,total	8.955	1.391	10.354	1.465	-13,5	-5,1			
1. Road motor cars	6.335	1.294	7.341	1.381	-13,7	-6,3			
Passenger Cars	5.189	479	6.178	587	-16,0	-18,4			
Buses	29	22	41	31	-29,3	-29,0			
Lorries	1.117	793	1.122	763	-0,4	3,9			
2. Motorcycles > 50 cc	2.620	97	3.013	84	-13,0	15,5			

⁽¹⁾ The cumulative data for February - June 2013 have been revised.

Graph 1. New registrations of motor vehicles: August 2013



^{*} For Passenger motor vehicles, Lorries and Motorcycles see the left axis scale

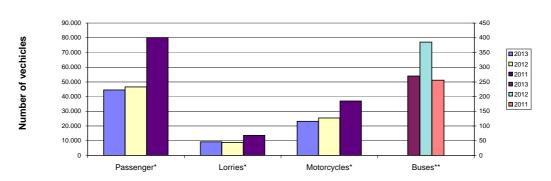
^{**} For Buses see the right axis scale

Table 2. Road motor vehicles, both new and used, put into circulation for the first time in Greece: Jan. - Aug. $^{(1)}$ 2011 - 2013

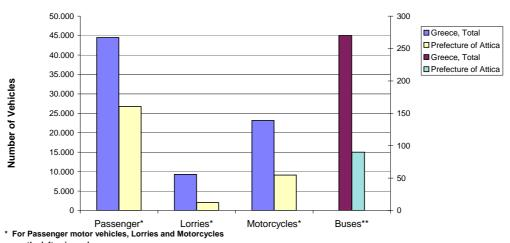
			January	- August			Change (%)				
Category of Road Motor	2013 (1)		20	2012 20		11 201:		3/2012	2012/2	2012/2011	
Vehicles	Total	Used	Total	Used	Total	Used	Total	Used	Total	Used	
	l l			Greece, to	tal	L					
Road Motor Vehicles,total	77.175	12.232	81.096	11.910	130.984	17.408	-4,8	2,7	-38,1	-31,6	
1. Road motor cars	54.010	11.298	55.678	11.144	93.962	16.449	-3,0	1,4	-40,7	-32,3	
Passenger Cars	44.487	4.327	46.525	4.584	80.131	7.742	-4,4	-5,6	-41,9	-40,8	
Buses	270	204	385	284	256	196	-29,9	-28,2	50,4	44,9	
Lorries	9.253	6.767	8.768	6.276	13.575	8.511	5,5	7,8	-35,4	-26,3	
2. Motorcycles > 50 cc	23.165	934	25.418	766	37.022	959	-8,9	21,9	-31,3	-20,1	
			Pro	efecture of	Attica		'-	··	·'		
Road Motor Vehicles,total	37.934	2.479	38.684	2.212	60.702	3.527	-1,9	12,1	-36,3	-37,3	
1. Road motor cars	28.832	2.323	28.338	2.086	45.278	3.285	1,7	11,4	-37,4	-36,5	
Passenger Cars	26.710	1.311	26.624	1.227	42.840	2.150	0,3	6,8	-37,9	-42,9	
Buses	90	62	120	83	64	43	-25,0	-25,3	87,5	93,0	
Lorries	2.032	950	1.594	776	2.374	1.092	27,5	22,4	-32,9	-28,9	
2. Motorcycles > 50 cc	9.102	156	10.346	126	15.424	242	-12,0	23,8	-32,9	-47,9	

(1) The cumulative data for February - June 2013 have been revised.

Graph 2. New motor vehicle circulation licences: comparative data January - August 2011, 2012, 2013



Graph 3. New registrations of motor vehicles: January - August 2013



see the left axis scale
** For the Buses see the right axis scale

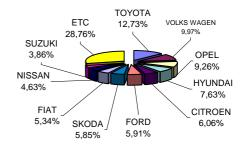
Table 3. Sales of new and used passenger cars by make:

August and January - August (1) 2013

	Passenger cars						
Makes	Aug		Jan Aug. ⁽¹⁾				
	new	used	new	used			
ALFA ROMEO	45	-	469	8			
AUDI	122	10	1.180	123			
B.M.W.	104	14	1.026	119			
BENTLEY	104		1.020	- 110			
C.I/ROLLERTEAM	_		1				
CHEVROLET	1		15	9			
CHRYSLER	-		-	9			
CITROEN	204	30	2.392	168			
DACIA	49	1	200	2			
DAEWOO	-		200	5			
DAIHATSU	_	2	105	10			
DODGE	2		17	1			
FIAT	180	32	2.713	315			
FORD	199	35	1.683	245			
GM KOREA (CHEVROLET)	35	- 35	500	243			
HOBBY	- 33		1				
HONDA	30	5	436	37			
HONGXING	30	- 3	1	31			
HYUNDAI	257	6	2.870	36			
ISUZU	231	0	2.070	1			
IVECO SPA	_		1	<u>-</u>			
JAGUAR	_		-	5			
JAGUAR LAND ROVER LIMITED	-	_	11				
KEWET	-	-	- 11	1			
KIA	51	5	702	39			
LADA	31	5	702				
LANCIA	49	1	618	15			
LAND ROVER	49	1	8	6			
MAZDA	-	2	48	22			
MERCEDES	-	47	1.045				
MINI	99 34	47	362	295 17			
MITSUBISHI	20	1	259	29			
NISSAN	156	5	2.544				
OPEL	312	88	3.807	782			
PEUGEOT	54	13	1.123	91			
PORSCHE	1	13	7	10			
RENAULT	85	9	697	103			
SAAB	00	-	5	7			
SEAT	79	4	1.505	21			
SKODA	197	2	2.402	48			
SMART	16	68	2.402	868			
SSANGYONG	10	00	230	1			
SUBARU	-	_	18	4			
SUZUKI	120	14		134			
TOYOTA	130 429	43	1.619 4.461	428			
TRABANT	429	43	4.401	1			
VOLKS WAGEN	220	40	4 100				
VOLVO	336	42	4.192	234			
WESTFIELF SPORT	93	2	886	20 1			
TOTAL	3.369	482	40.160				
IOIAL	3.309	402	40.160	4.327			

(1) The cumulative data for February - June 2013 have been revised.

Graph 4. Sales of new passenger cars: August 2013



Graph 5.Sales of new passenger cars: January - August 2013

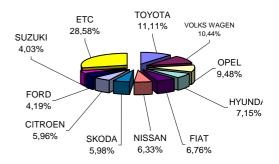
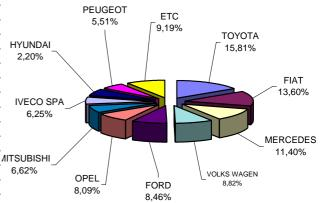


Table 4. Sales of new and used lorries by make:

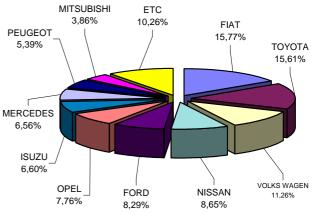
August and January - August (1) 2013

	Lorries							
Makes	August Jan Aug. (1)							
	new	used	new	used				
CADILLAC	-		-	2				
CHEVROLET	-	1	1					
CHONGQI	-	•	1	2				
CHRYSLER	-	ı	-	1				
CITROEN	6	12	73	91				
D.K.W.	-	-	-	1				
DACIA	-	1	1	4				
DAEWOO	-	-	-	3				
DAF DAIHATSU	2	6 2	14	95				
DODGE	-	1	-	<u>15</u>				
FIAT	37	53	392	540				
FIAT-IVECO	-	4	-	40				
FORD	23	75	206	630				
G.M.C.	-	-	-	1				
GENERAL MOTORS	-	•	-	1				
HONDA	-	I	-	1				
HYUNDAI	-	3	-	14				
ISUZU	10	10	164	89				
IVECO MAGIRUS	-	-	7	12				
IVECO SPA	17	3	43	38				
KIA	-	1		5				
MAHINDRA & MAHI	-	-	5	-				
MAN	1	23	8	252				
MAN TRUCK & BUS	1	-	28	2				
MAZDA	1	22	5	199				
MERCEDES	31	142	163	1.364				
MITSUBISHI	18	43	96	485				
NISSAN	17	64	215	661				
OAF	- 17	-	210	1				
OPEL	22	- E1	193	550				
		51						
PEUGEOT	15	12	134	/4				
PFAU	-	-	-	2				
PIAGGIO	2	1	22	11				
RELIANT	-	-	-	1				
RENAULT	-	33	13	247				
ROVER	-	1	-	3				
SCANIA	1	18	16	167				
SEAT	1	1	4	14				
SKODA	-	18	1	133				
SOVAB	-	•	-	1				
SSANGYONG	-		1	-				
SUBARU	-	-	-	1				
SUZUKI	_	1	_	9				
TOYOTA	43	34	388	368				
VOLKS WAGEN	24		280	453				
	24	42						
VOLVO		20	12	182				
TOTAL	272	698	2.486	6.767				

Graph 6. Sales of new lorries: August 2013



Graph 7. Sales of new lorries: January - August 2013



(1) The cumulative data for February - June 2013 have been revised.

Table 5. Sales of new and used buses by make:

August and January - August (1) 2013

	Buses						
Makes	Aug	just	Jan Aug. ⁽¹⁾				
	new	used	new	used			
BOVA	-	2	-	17			
CAR-BUS.NET	-	-	1	-			
DAF	-	-		2			
DENNIS	-	-	-	1			
ERDUMAN	1	-	12	-			
EVOBUS	-	2		23			
FIAT	-	-	-	1			
FIAT AUTO GROUP	-	-	13	-			
FIAT-IVECO	-	-	-	1			
FORD	-	-	-	5			
G.AUWARTER	-	-	-	1			
G.B.M. SPA	-	-		3			
IRIZAR	-	-	-	1			
ISUZU	-	-	1	-			
IVECO SPA	-	-	4	1			
KASSBOHRER	-	-		8			
MAN	-	1		5			
MERCEDES	3	19	32	75			
NEOPLAN	-	-		7			
OPEL	-	-	2	-			
RENAULT	-	-		1			
SCANIA	-	1	-	8			
SETRA	-	1		20			
SIN MARCA	-	-		1			
TEMSA	-	1	1	3			
TRANSBUS DENNIS	-	-		1			
VAN HOOL	-	-	-	1			
VOLKS WAGEN	-	-	-	9			
VOLVO	-	2	-	9			
TOTAL	4	29	66	204			

(1) The cumulative data for February - June 2013 have been revised.

Graph 8. Sales of new buses: January - August 2013

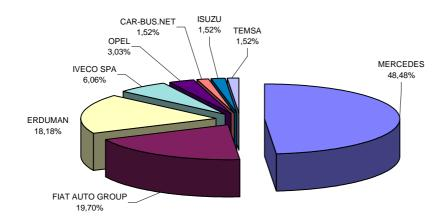
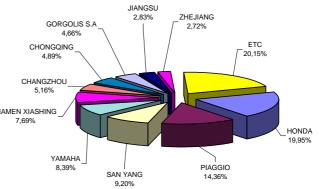


Table 6. Sales of new and used motorcycles by make or manufacturer:

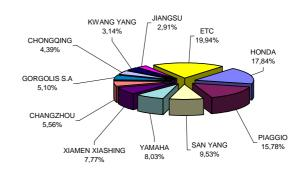
August and January - August (1) 2013

AUGUST Jan AUGUST Jan AUGUST		Motorcycles							
AEON MOTOR	Makes	Augu							
AMSTRONG APRILIA									
APRILIA		6	-	60	1				
B.M.W. 22		-	-		- 04				
BETA MOTOR SPA DOMBARDER NC.		- 22							
BOMBARDIER INC.									
BUYANG GROUP CO FA - G300		-	-		6				
CHONGGING CIXI KINGRING CIXI CIXI CIXI CIXI CIXI CIXI CIXI CIXI		2	-	18	-				
CIXI KINGRING									
DAELIM		126	2						
DINLI METAL		- 11							
DUCATI									
G.HE. MOTORHIS GAS GAS GAS GAS GENERIC MOTOR 2 8 GORGOLIS S.A 120 11.1134 5 GORGOLIS S.A 120 11.1134 5 GUANGDONG TAYO 3 GUANGZHOU HARLEY DAVIDSON 5 HERCHEE INDUSTR HONDA 514 LUSQYARNA HYOSUNG MOTORS 10 12 14 HYOSUNG MOTORS 10 12 13 1 HYOSUNG MOTORS 10 12 14 15 17 18 19 19 19 19 19 19 19 19 19		5	1						
GAS GAS GENERIC MOTOR GENERIC MOTOR 2		-	-		-				
GENERIC MOTOR 2		1	-						
GORGOLIS S.A GUANGDONG TAYO GUANGZHOU		-	-		-				
GUANGZHOU			1						
GUANGZHOU									
HERCHEE INDUSTR		-	-						
HONDA	HARLEY DAVIDSON	5	-	12	14				
HUSQVARNA		-	-						
HYOSUNG MOTORS			20		168				
JIANGMEN 1			-		- 4				
JIANGMEN SINO-H			-		4				
JIANGMEN SINO-H									
JIANGSU			-						
JINAN QINGQI	JIANGSU	73	-	646	1				
JONWAY		1	-	2					
K.L. S.P.A			-		1				
K.T.M			-		-				
KAWASAKI			-						
KEEWAY . . 3 3 KWANG YANG 63 6 698 96 LIFAN INDUSTRY 10 . 204 . LIML LIMITED (E STAR DELUXE, V 2 . 42 . LONCIN GROUP . . 8 . LUOYANG NORTHEM 19 . 75 1 MALAGUTI SPA . 2 3 9 MBK INDUSTRIE 66 1 377 23 MG MOTO 33 . 203 2 MODENA 39 1 269 3 MOTO GUZZI 2 . 9 - MOTO SPA . . 5 5 MY AGUSTA . . 4 . NEW FORCE MOTOR 2 . 60 - NEW FORCE MOTOR 2 . 60 - NINGBO . . 3 - 21 - <td></td> <td></td> <td></td> <td></td> <td></td>									
KWANG YANG 63 6 698 96 LIFAN INDUSTRY 10 - 204 - LIM LIMITED (E STAR DELUXE, V 2 - 42 - LONCIN GROUP - - 8 - LUOYANG NORTHEM 19 - 75 1 MALAGUTI SPA - 2 3 9 MBK INDUSTRIE 66 1 3777 23 MG MOTO 33 - 203 2 MODENA 39 1 269 3 MOTIVE POWER - - 5 - MOTO SPA - - 5 - MV AGUSTA - - 4 - NACIONAL MOTOR 2 - 60 - NEW FORCE MOTOR 2 - 60 - NINGBO - - 3 - 21 - NIPONIAS - - 9 -		-							
LML LIMITED (E STAR DELUXE, LONCIN GROUP - 42 - LONCIN GROUP - - 8 - LUOYANG NORTHEM 19 - 75 1 MALAGUTI SPA - 2 3 9 MBK INDUSTRIE 66 1 377 23 MG MOTO 33 - 203 2 MODENA 39 1 269 3 MOTIVE POWER - - 5 - MOTO SPA - - 5 5 MOTO SPA - - 5 5 MOTO SPA - - 4 - NACIONAL MOTOR 2 - 60 - NEW FORCE MOTOR 2 - 60 - NINGBO - - 3 - NIPPONIA SA - - 9 - ODES 3 - 21 - PEUGEOT 44		63	6						
LONCIN GROUP	LIFAN INDUSTRY	10	-	204	-				
LUOYANG NORTHEM 19 - 75 1 MALAGUTI SPA - 2 3 9 MBK INDUSTRIE 66 1 377 23 MG MOTO 33 - 203 2 MODENA 39 1 269 3 MOTE OWER - - 5 - MOTO SPA - - 5 5 MV AGUSTA - - 60 - NEW FORCE MOTOR 2 - 60 - NINGBO - - 3 - NINPONIA SA - - 9 - ODES 3 - 21 - PEUGEOT 44 1 376 4 PIAGGIO 370 27 3.508 201 QUADRO - - 24 - R.G.P. SRL - - 3 - ROYAL ENFIELD -		2	-		-				
MALAGUTI SPA - 2 3 9 MBK INDUSTRIE 66 1 377 23 MG MOTO 33 - 203 2 MODENA 39 1 269 3 MOTIVE POWER - - 5 - MOTO SPA - - 5 5 MOTO SPA - - 4 - NACIONAL MOTOR 2 - 60 - NEW FORCE MOTOR 2 - 60 - NINGBO - - 3 - NIPPONIA SA - - 9 - ODES 3 - 21 - PEUGEOT 44 1 376 4 PIAGGIO 370 27 3.508 201 QUADRO - - 24 - R.G.P. SRL - - 3 - ROYAL ENFIELD -		-	-		-				
MBK INDUSTRIE 66 1 377 23 MG MOTO 33 - 203 2 MODENA 39 1 269 3 MOTIVE POWER - - 5 - MOTO GUZZI 2 - 9 - MOTO SPA - - 5 5 MV AGUSTA - - 4 - NACIONAL MOTOR 2 - 60 - NEW FORCE MOTOR 2 - 10 - NIPPONIA SA - - 9 - ODES 3 - 21 - PEUGEOT 44 1 376 4 PIAGGIO 370 27 3.508 201 QUADRO - 24 - R.G.P. SRL - - 3 - RIEJU - - 3 - ROYAL ENFIELD - -		19	-						
MG MOTO 33 - 203 2 MODENA 39 1 269 3 MOTIVE POWER - - 5 - MOTO GUZZI 2 - 9 - MOTO SPA - - 5 5 MV AGUSTA - - 4 - NEW FORCE MOTOR 2 - 60 - NEW FORCE MOTOR 2 - 60 - NINGBO - - 3 - NIPPONIA SA - - 9 - ODES 3 - 21 - PEUGEOT 44 1 376 4 PIAGGIO 370 27 3.508 201 QUADRO - - 24 - R.G.P. SRL - - 3 - ROYAL ENFIELD - 3 - S&T MOTORS CO L - 2		66							
MODENA 39 1 269 3 MOTTO FOWER - - 5 - MOTO GUZZI 2 - 9 - MOTO SPA - - 5 5 MY AGUSTA - - 4 - NACIONAL MOTOR 2 - 60 - NEW FORCE MOTOR 2 - 10 - NINGBO - - 3 - NIPPONIA SA - - 9 - ODES 3 - 21 - PEUGEOT 44 1 376 4 PIAGGIO 370 27 3.508 201 QUADRO - - 24 - R.G.P. SRL - - 3 - RIEJU - - 3 - ROYAL ENFIELD - - 2 1 SAN YANG 237 -			-						
MOTO GUZZI			1						
MOTO SPA - - 5 5 MV AGUSTA - - 4 - NEW FORCE MOTOR 2 - 60 - NINGBO - - 3 - NIPPONIA SA - - 9 - ODES 3 - 21 - PEUGEOT 44 1 376 4 PIAGGIO 370 27 3.508 201 QUADRO - - 24 - R.G.P. SRL - - 3 - RIEJU - - 3 - ROYAL ENFIELD - - 3 - SAT MOTORS CO L - - 2 1 SANYANG 237 - 2.1119 20 SANYANG 237 - 2.1119 20 SANYOY, CHUANGTA 1 - 1 - SHANGAI HONLIN 1	MOTIVE POWER	-	-	5	-				
MV AGUSTA		2	-		-				
NACIONAL MOTOR		-	-		5				
NEW FORCE MOTOR		-	-						
NINGBO									
NIPPONIA SA		-	_						
PEUGEOT 44 1 376 4 PIAGGIO 370 27 3.508 201 QUADRO - - 24 - R.G.P. SRL - - 3 - RIEJU - - 3 - ROYAL ENFIELD - - 3 - SAN YANG 237 - 2.119 20 SANYOY, CHUANGTA 1 - 1 - 1 - 20 2 1 SHANGAI HONLIN 1 - 6 - - 3 - SKY TEAM 8 - 31 - SKY TEAM 8 - 31 - SKY TEAM 8 - 31 - SKY TEAM 8 <td< td=""><td></td><td>-</td><td>-</td><td></td><td>-</td></td<>		-	-		-				
PIAGGIO 370 27 3.508 201 QUADRO - - 24 - R.G.P. SRL - - 3 - RIEJU - - 3 - ROYAL ENFIELD - - 3 - S&T MOTORS CO L - - 2 1 SAN YANG 237 - 2.119 20 SANYOY, CHUANGTA 1 - 1 - 1 - SHANGAI HONLIN 1 - 6 - - 3 - SHANGHAI SHENKE - - 3 - - 3 - SKY TEAM 8 - 31 - - 3 1 - STANDARD MOTOR - - 3 1 - SUZUKI 20 9 260 85 - - 1 - - - 3 1 - - -		3	-	21	-				
QUADRO - - 24 - R.G.P. SRL - - 3 - RIEJU - - 3 - ROYAL ENFIELD - - 3 - S&T MOTORS CO L - - 2 1 SAN YANG 237 - 2.119 20 SANYOY, CHUANGTA 1 - 1 - SHANGAI HONLIN 1 - 6 - SHANGHAI SHENKE - - 3 - SKY TEAM 8 - 31 - SKY TEAM 8 - 3 1 SUZUKI 20 9 260 85 TAIWAN GOLDEN B 17 - 87 1 TAIZHOU 10 - 47 1 TRIUMPH 13 1 144 5 XIAMEN XIASHING 198 3 1.7228 11 XINGYUE GROUP C <td></td> <td></td> <td></td> <td></td> <td></td>									
R.G.P. SRL 3 - 3 - RIEJU 3 - 3 - 3 - 3 - 3 - 3 - 3 - 3 - 3		370	27		201				
RIEJU		-	-						
ROYAL ENFIELD - - 3 - S&T MOTORS CO L - - 2 1 SAN YANG 237 - 2.119 20 SANYOY, CHUANGTA 1 - 1 - - 20 2 1 -									
S&T MOTORS CO L - - 2 1 SAN YANG 237 - 2.119 20 SANYOY, CHUANGTA 1 - 1 - 1 - SHANGAI HONLIN 1 - 6 - - - 3 - - - 3 - - 3 - - - 3 - - - 3 1 - SKY TEAM 8 - 31 - - - 3 1 - SKY TEAM 8 - 31 - - - 3 1 - SKY TEAM 8 - 31 - - - 3 1 - SKY TEAM 8 - 31 - - - 3 1 - - - 3 1 - - - - 3 1 - - - - - - - <		-	_						
SAN YANG 237 - 2.119 20 SANYOY, CHUANGTA 1 - 1 - SHANGAI HONLIN 1 - 6 - SHANGHAI SHENKE - - 3 - SKY TEAM 8 - 31 - STANDARD MOTOR - - 3 1 SUZUKI 20 9 260 85 TAIWAN GOLDEN B 17 - 87 1 TAIZHOU 10 - 47 1 TRIUMPH 13 1 144 5 XIAMEN XIASHING 198 3 1.728 11 XINGYUE GROUP C 1 - 7 - YAMAHA 216 12 1.786 132 YONGKANG JINLIN 2 - 3 - ZENGCHENG HAILI 2 - 12 1 ZHEJIANG 70 1 385 6			-		1				
SHANGAI HONLIN 1 - 6 - SHANGHAI SHENKE - - 3 - SKY TEAM 8 - 31 - STANDARD MOTOR - - 3 1 SUZUKI 20 9 260 85 TAIWAN GOLDEN B 17 - 87 1 TAIZHOU 10 - 47 1 TRIUMPH 13 1 144 5 XIAMEN XIASHING 198 3 1.728 11 XINGYUE GROUP C 1 - 7 - YAMAHA 216 12 1.786 132 YONGKANG JINLIN 2 - 3 - ZENGCHENG HAILI 2 - 12 1 ZHEJIANG 70 1 385 6 ZHONGSHAN GUOCH 1 - 1 - ZHONGSHEN INDUST 33 - 464 2		237	-	2.119	20				
SHANGHAI SHENKE - - 3 - SKY TEAM 8 - 31 - STANDARD MOTOR - - 3 1 SUZUKI 20 9 260 85 TAIWAN GOLDEN B 17 - 87 1 TAIZHOU 10 - 47 1 TRIUMPH 13 1 144 5 XIAMEN XIASHING 198 3 1.728 11 XINGYUE GROUP C 1 - 7 - YAMAHA 216 12 1.786 132 YONGKANG JINLIN 2 - 3 - ZENGCHENG HAILI 2 - 12 1 ZHOJIANG 70 1 385 6 ZHONGSHAN GUOCH 1 - 1 - ZONGSHEN INDUST 33 - 464 2 ETC 0 2 16 19			-						
SKY TEAM 8 - 31 - STANDARD MOTOR - - 3 1 SUZUKI 20 9 260 85 TAIWAN GOLDEN B 17 - 87 1 TAIZHOU 10 - 47 1 TRIUMPH 13 1 144 5 XIAMEN XIASHING 198 3 1.728 11 XINGYUE GROUP C 1 - 7 - YAMAHA 216 12 1.786 132 YONGKANG JINLIN 2 - 3 - ZENGCHENG HAILI 2 - 12 1 ZHOJIANG 70 1 385 6 ZHONGSHAN GUOCH 1 - 1 - ZONGSHEN INDUST 33 - 464 2 ETC 0 2 16 19		1	-		-				
STANDARD MOTOR - - 3 1 SUZUKI 20 9 260 85 TAIWAN GOLDEN B 17 - 87 1 TAIZHOU 10 - 47 1 TRIUMPH 13 1 144 5 XIAMEN XIASHING 198 3 1.728 11 XINGYUE GROUP C 1 - 7 - YAMAHA 216 12 1.786 132 YONGKANG JINLIN 2 - 3 - ZENGCHENG HAILI 2 - 12 1 ZHEJIANG 70 1 385 6 ZHONGSHAN GUOCH 1 - 1 - ZONGSHEN INDUST 33 - 464 2 ETC 0 2 16 19		-	-						
SUZUKI 20 9 260 85 TAIWAN GOLDEN B 17 - 87 1 TAIZHOU 10 - 47 1 TRIUMPH 13 1 144 5 XIAMEN XIASHING 198 3 1.728 11 XINGYUE GROUP C 1 - 7 - YAMAHA 216 12 1.786 132 YONGKANG JINLIN 2 - 3 - ZENGCHENG HAILI 2 - 12 1 ZHEJIANG 70 1 385 6 ZHONGSHAN GUOCH 1 - 1 - ZONGSHEN INDUST 33 - 464 2 ETC 0 2 16 19		0							
TAIWAN GOLDEN B 17 - 87 1 TAIZHOU 10 - 47 1 TRIUMPH 13 1 144 5 XIAMEN XIASHING 198 3 1.728 11 XINGYUE GROUP C 1 - 7 - YAMAHA 216 12 1.786 132 YONGKANG JINLIN 2 - 3 - ZENGCHENG HAILI 2 - 12 1 ZHEJIANG 70 1 385 6 ZHONGSHAN GUOCH 1 - 1 - ZONGSHEN INDUST 33 - 464 2 ETC 0 2 16 19		20	9						
TRIUMPH 13 1 144 5 XIAMEN XIASHING 198 3 1.728 11 XINGYUE GROUP C 1 - 7 - YAMAHA 216 12 1.786 132 YONGKANG JINLIN 2 - 3 - ZENGCHENG HAILI 2 - 12 1 1 ZHEJIANG 70 1 385 6 ZHONGSHAN GUOCH 1 - 1 - 1 - ZONGSHEN INDUST 33 - 464 2 2 16 19			-						
XIAMEN XIASHING 198 3 1.728 11 XINGYUE GROUP C 1 - 7 - YAMAHA 216 12 1.786 132 YONGKANG JINLIN 2 - 3 - ZENGCHENG HAILI 2 - 12 1 ZHEJIANG 70 1 385 6 ZHONGSHAN GUOCH 1 - 1 - ZONGSHEN INDUST 33 - 464 2 ETC 0 2 16 19	TAIZHOU	10	-	47	1				
XINGYUE GROUP C 1 - 7 - YAMAHA 216 12 1.786 132 YONGKANG JINLIN 2 - 3 - ZENGCHENG HAILI 2 - 12 1 ZHEJIANG 70 1 385 6 ZHONGSHAN GUOCH 1 - 1 - ZONGSHEN INDUST 33 - 464 2 ETC 0 2 16 19									
YAMAHA 216 12 1.786 132 YONGKANG JINLIN 2 - 3 - ZENGCHENG HAILI 2 - 12 1 ZHEJIANG 70 1 385 6 ZHONGSHAN GUOCH 1 - 1 - ZONGSHEN INDUST 33 - 464 2 ETC 0 2 16 19			3						
YONGKANG JINLIN 2 - 3 - ZENGCHENG HAILI 2 - 12 1 ZHEJIANG 70 1 385 6 ZHONGSHAN GUOCH 1 - 1 - ZONGSHEN INDUST 33 - 464 2 ETC 0 2 16 19			-						
ZENGCHENG HAILI 2 - 12 1 ZHEJIANG 70 1 385 6 ZHONGSHAN GUOCH 1 - 1 - ZONGSHEN INDUST 33 - 464 2 ETC 0 2 16 19			12						
ZHEJIANG 70 1 385 6 ZHONGSHAN GUOCH 1 - 1 - ZONGSHEN INDUST 33 - 464 2 ETC 0 2 16 19									
ZHONGSHAN GUOCH 1 - 1 - ZONGSHEN INDUST 33 - 464 2 ETC 0 2 16 19			1						
ETC 0 2 16 19									
		33	-	464					
TOTAL 2.576 100 22.231 934									
	IOTAL	2.576	100	22.231	934				

Graph 9. Sales of new motorcycles:
August 2013



Graph 10. Sales of new motorcycles: January - August 2013



⁽¹⁾ The cumulative data for February - June 2013 have been revised.

EXPLANATORY NOTES

Survey on the issuing of new road motor vehicle circulation licenses The survey on the issuing of new motor vehicle circulation licenses is a census survey. The released data give information, at country level, on the brand and type of the motor vehicle, as well as whether it is new or used. The primary data derive from the Division of Informatics of the Ministry of Infrastructure, Transport and Networks and are based on the issuing of new circulation licences. The survey does not include vehicles that move on rails, trolley busses, agricultural tractors and machinery. In addition, the following are excluded: all motor vehicles of the Armed Forces, Police, Fire Brigade, State Services, Diplomatic Corps, Foreign Missions, and Invalids of Wars, as well as motorcycles with a cylinder capacity less than 50 cc.

Legal basis

Legislative Decree 3627/56, Law 2392/96, Law 3832/2010

Reference Period

August 2013

Coverage

The production of monthly data is based on the registers held by the Ministry of Infrastructure, Transport and Networks, which records all the monthly changes observed in the vehicle registration licences at country level.

Definitions

Road motor vehicle is any vehicle that, irrespective of the number of wheels, is moved by an engine and is designed to transport persons or cargo or both of them, either they are on the same single vehicle or on a trailer carried by the main motor vehicle. **New** road motor vehicle is any motor vehicle that is registered for the first time in Greece during the reference month and has not been put into circulation in any other country. **Used motor** vehicle is any motor vehicle that is registered for the first time in Greece and has been imported as a used one from abroad

Passenger motor vehicle: it is a motor vehicle designed to carry mostly people, having no more than 9 seats, including the driver's seat.

Bus: it is a motor vehicle, which is designed to carry mostly people, having more than 10 seats, including the driver's seat. (In the corresponding tables of this Press Release, this category also includes articulated buses.)

Lorry: it is motor vehicle designed to carry mostly cargo. (In the corresponding tables of this Press Release, this category also includes tractors, tow trucks, articulated tractors, and trucks with trailers).

Motorcycle: any two-wheeled motor vehicle, with or without sidecar, with maximum authorized design speed over 45 km/h, or in case it is powered by a combustion engine, with a cylinder capacity of 50 cc or over (In the corresponding tables of this Press Release, this category also includes the three-wheeled motor vehicles – motor tricycles).

Tricycle motor vehicle: it is a motor vehicle with three symmetrical wheels with maximum authorized design speed over 45 km/h, or in case it is powered by a combustion engine, with a cylinder capacity over the 50 cc. This category also includes four-wheel vehicles, except the light four-wheel motorcycles, whose empty vehicle tare (excluding the weight of the fuel or mixture of fuel-oil or the weight of the batteries for electric cars) is up to 400 kg in the case the vehicle is designed for passenger use or up to 550 kg in case the vehicle is designed to carry cargo and whose engine is up to 15KW.

Methodology

Census Survey

References

More information (graphs, tables) concerning the survey on the issuing of new motor vehicle circulation licences are available on the webpage of ELSTAT, www.statistics.gr, under the link "Statistical Themes > Transport > Vehicle > Vehicle > Vehicle Licensing - Vehicle Fleet