

Piraeus, 8 - 8 - 2013

PRESS RELEASE

Issuing of Motor Vehicle Circulation Licences: July 2013

The Hellenic Statistical Authority announces that in July 2013, 8.532 road motor cars (both new and used from abroad) were put into circulation for the first time, recording a 13,9% increase compared with the corresponding month of 2012 when the number of road motor cars was 7.490. In July 2012, a decrease of 40,7% had been observed in comparison with the corresponding month of 2011.

The new motorcycles (over 50cc) that were put into circulation for the first time in July 2013 amounted to 4.516, against 4.914 in 2012, thus recording a 8,1% decrease. In July 2012, a decrease of 28,5% had been observed in comparison with the corresponding month of 2011.

During the period January - July 2013, 49.214 road motor cars (both new and used from abroad) were put into circulation for the first time, representing a 2,5% decrease compared to the corresponding period of 2012 when the number of road motor cars was 50.489. During the period January - July 2012 a decrease of 40,4% had been observed in comparison with the corresponding period of 2011.

During the period January - July 2013 the circulation of new motorcycles (over 50cc) amounted to 20.516, against 22.080 in 2012, thus representing a 7,1% decrease. A decrease of 31,7% had been observed during the period January - July 2012 in comparison with the corresponding period of 2011.

Information:

Division of Statistics on Trade and Services Section of Transport, Communications and Mass Media

Konstantinos Menexes

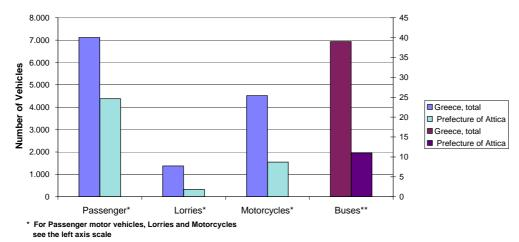
Telephone : (0030) 213 1352500 FAX : (0030) 213 1352496 e-mail : menexesk@statistics.gr

Table 1. Road motor vehicles, both new and used, put into circulation for the first time in Greece: July 2011 - 2013

			July	July Change (%)						
Category of Road Motor Vehicles	2013		2012 20)11 2013/		2012 2012/2		2011	
	Total	Used	Total	Used	Total	Used	Total	Used	Total	Used
<u> </u>		· ·	Gre	ece, total			L	- I	- I	
Road Motor Vehicles,total	13.048	1.802	12.404	1.548	19.498	2.215	5,2	16,4	-36,4	-30,1
1. Road motor cars	8.532	1.649	7.490	1.410	12.628	2.049	13,9	17,0	-40,7	-31,2
Passenger Cars	7.116	655	6.215	472	10.901	964	14,5	38,8	-43,0	-51,0
Buses	39	15	55	42	31	20	-29,1	-64,3	77,4	110,0
Lorries	1.377	979	1.220	896	1.696	1.065	12,9	9,3	-28,1	-15,9
2. Motorcycles > 50 cc	4.516	153	4.914	138	6.870	166	-8,1	10,9	-28,5	-16,9
	'	'-	Prefec	ture of Att	ica			'	[']	
Road Motor Vehicles,total	6.264	381	5.660	275	8.731	465	10,7	38,5	-35,2	-40,9
1. Road motor cars	4.718	355	3.961	259	6.191	429	19,1	37,1	-36,0	-39,6
Passenger Cars	4.382	206	3.695	141	5.889	284	18,6	46,1	-37,3	-50,4
Buses	11	2	21	16	4	2	-47,6	-87,5	425,0	700,0
Lorries	325	147	245	102	298	143	32,7	44,1	-17,8	-28,7
2. Motorcycles > 50 cc	1.546	26	1.699	16	2.540	36	-9.0	62.5	-33.1	-55.6

					Change (%)		
Category of Road Motor Vehicles	Average Aug Jul. 201		Average Aug Jul. 20	9 1 111 2		013 / .ug. 2011 -	
	Total	Used	Total	Used	Total	Used	
			Gre	ece, total			
Road Motor Vehicles,total 9.045 1.38		1.381	10.807	1.504	-16,3	-8,2	
1. Road motor cars	6.368	1.284	7.683	1.417	-17,1	-9,4	
Passenger Cars	5.228	472	6.483	607	-19,4	-22,2	
Buses	28	21	41	31	-31,7	-32,3	
Lorries	1.112	791	1.159	779	-4,1	1,5	
2. Motorcycles > 50 cc	2.677	97	3.124	87	-14,3	11,5	

Graph 1. New registrations of motor vehicles: July 2013



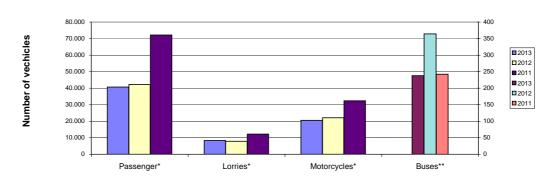
^{**} For Buses see the right axis scale

Table 2. Road motor vehicles, both new and used, put into circulation for the first time in Greece:

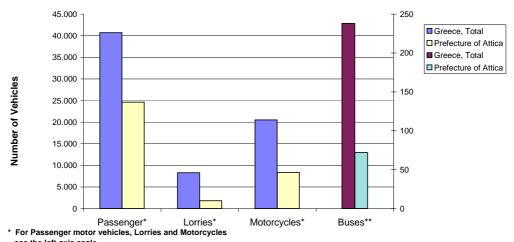
Jan. - Jul. 2011 - 2013

			Januar	y - July				Chang	je (%)	
Category of Road Motor	20	13	20	12	20	11	2013	3/2012	2012/2	2011
Vehicles	Total	Used	Total	Used	Total	Used	Total	Used	Total	Used
			LI CONTRACTOR OF THE PROPERTY	Greece, to	tal	LI CONTRACTOR OF THE PROPERTY				
Road Motor Vehicles,total	69.730	10.931	72.569	10.738	117.021	15.765	-3,9	1,8	-38,0	-31,9
1. Road motor cars	49.214	10.096	50.489	10.066	84.676	14.932	-2,5	0,3	-40,4	-32,6
Passenger Cars	40.687	3.848	42.257	4.188	72.200	7.099	-3,7	-8,1	-41,5	-41,0
Buses	238	175	364	269	242	183	-34,6	-34,9	50,4	47,0
Lorries	8.289	6.073	7.868	5.609	12.234	7.650	5,4	8,3	-35,7	-26,7
2. Motorcycles > 50 cc	20.516	835	22.080	672	32.345	833	-7,1	24,3	-31,7	-19,3
	·		Pro	efecture of	Attica			·	··································	
Road Motor Vehicles,total	34.852	2.215	35.094	2.022	55.163	3.261	-0,7	9,5	-36,4	-38,0
1. Road motor cars	26.519	2.072	25.829	1.906	41.253	3.033	2,7	8,7	-37,4	-37,2
Passenger Cars	24.623	1.178	24.264	1.131	39.021	2.004	1,5	4,2	-37,8	-43,6
Buses	72	44	117	80	60	40	-38,5	-45,0	95,0	100,0
Lorries	1.824	850	1.448	695	2.172	989	26,0	22,3	-33,3	-29,7
2. Motorcycles > 50 cc	8.333	143	9.265	116	13.910	228	-10,1	23,3	-33,4	-49,1

Graph 2. New motor vehicle circulation licences: comparative data January - July 2011, 2012, 2013



Graph 3. New registrations of motor vehicles: January - July 2013



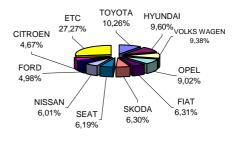
see the left axis scale
** For the Buses see the right axis scale

Table 3. Sales of new and used passenger cars by make:

July and January - July 2013

	Passenger cars						
Makes	Ju		Jan Jul.				
	new	used	new	used			
ALFA ROMEO	72	2	424	8			
AUDI	152	23	1.059	113			
B.M.W.	144	14	1.215	121			
BENTLEY	177	-	1.213	121			
C.I/ROLLERTEAM	1	-	1				
CHEVROLET	1	2	14	9			
CHRYSLER	<u> </u>	2	- 17	10			
CITROEN	302	24	2.189	138			
DACIA	51		151	130			
DAEWOO	31	-	131	5			
DAIHATSU	34	1	105	8			
DODGE	1	1	105	1			
FIAT	408	49	2.536	283			
		32					
FORD CALKODEA (CHEVROLET)	322		1.486	210			
GM KOREA (CHEVROLET)	77	-	465				
HOBBY HONDA	-	-	1 407				
	59	4		32			
HONGXING	-	-	1 0.047	- 20			
HYUNDAI	620	5	2.617	30			
ISUZU	-	-	-	1			
IVECO SPA	-	-	1				
JAGUAR LAND DOVER LIMITED	-	-	-	5			
JAGUAR LAND ROVER LIMITED	3	-	11				
KEWET	-	-	-	1			
KIA	77	9	652	34			
LADA	-	-	-	1			
LANCIA	108	2	569	14			
LAND ROVER	-	1	8	5			
MAZDA	38	5	48	20			
MERCEDES	173	33	947	249			
MINI	39	1	39	1			
MITSUBISHI	40	4	239	28			
NISSAN	388	13	2.391	51			
OPEL	583	116	3.498	694			
PEUGEOT	138	16	1.070	78			
PORSCHE	-	-	6	10			
RENAULT	142	12	612	95			
SAAB	-	3	5	7			
SEAT	400	4	1.427	17			
SKODA	407	4	2.210	46			
SMART	23	135	214	800			
SSANGYONG	-	-	-	1			
SUBARU	-	-	18	4			
SUZUKI	227	25	1.490	120			
TOYOTA	663	68	4.041	385			
TRABANT	-	-	-	1			
VOLKS WAGEN	606	41	3.861	192			
VOLVO	162	4	795	18			
WESTFIELF SPORT	-	-	-	1			
TOTAL	6.461	655	36.839	3.848			

Graph 4. Sales of new passenger cars: July 2013



Graph 5.Sales of new passenger cars: January - July 2013

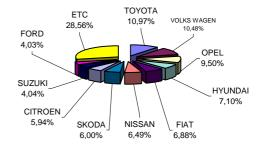
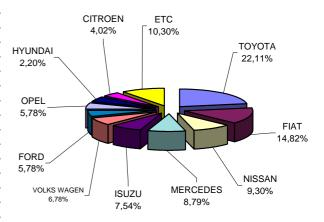


Table 4. Sales of new and used lorries by make:

July and January - July 2013

	Lorries						
Makes	Ju			Jan Jul.			
	new	used	new	used			
CADILLAC	-	1	-	2			
CHEVROLET	-	-	1	1			
CHONGQI	-	-	1	1			
CHRYSLER	-	-	-	1			
CITROEN	16	20	67	79			
D.K.W.	-	-	-	1			
DACIA DAEWOO	-	-	1	3			
DAF	2	13	12	89			
DAIHATSU		2	-	13			
FIAT	59	81	355	487			
FIAT-IVECO	-	4	-	36			
FORD	23	80	183	555			
G.M.C.	-	-	-	1			
GENERAL MOTORS	-	-	-	1			
HONDA	-	-	-	1			
HYUNDAI	-	1	454	11			
ISUZU IVECO MAGIRUS	30	12 5	154 7	79 12			
IVECO SPA	3	7	26	36			
KIA	3	1	20	4			
	-	I	-	4			
MAHINDRA & MAHI	1	- 07	5 7	-			
MAN	1	37		230			
MAN TRUCK & BUS	16	1	27	2			
MAZDA	-	26	4	177			
MERCEDES	35	222	133	1.223			
MITSUBISHI	11	66	78	442			
NISSAN	37	84	198	597			
OAF	-	-	-	1			
OPEL	23	75	172	499			
PEUGEOT	19	12	119	62			
PFAU	-	-	-	2			
PIAGGIO	4	3	20	10			
RELIANT	-	-	-	1			
RENAULT	1	41	13	214			
ROVER	-	1	-	2			
SCANIA	2	27	15	149			
SEAT	_	1	3	13			
SKODA	_	12	1	115			
SOVAB	_	12		110			
SSANGYONG	_		1				
SUBARU	_	-	!				
	-	-	-				
SUZUKI	-	1	- 0.45	8			
TOYOTA	88	41	345	334			
VOLKS WAGEN	27	70	256	411			
VOLVO	-	32	12	163			
TOTAL	398	979	2.216	6.073			

Graph 6. Sales of new lorries: July 2013



Graph 7. Sales of new lorries: January - July 2013

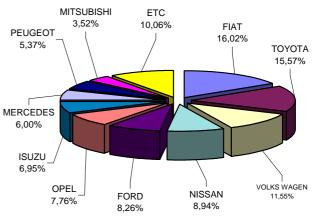


Table 5. Sales of new and used buses by make:

July and January - July 2013

		ises			
Makes	Ju	ıly	Jan Jul.		
	new	used	new	used	
BOVA	-	2	-	15	
CAR-BUS.NET	-	-	1	-	
DAF	-	-	-	2	
DENNIS	-	1	-	1	
ERDUMAN	3	-	11	-	
EVOBUS	-	-	-	21	
FIAT	-	-	-	1	
FIAT AUTO GROUP	7	-	13	-	
FIAT-IVECO	-	-	-	1	
FORD	-	1	-	5	
G.AUWARTER	-	-	-	1	
G.B.M. SPA	-	-	-	3	
IRIZAR	-	-	-	1	
ISUZU	-	-	1	-	
IVECO SPA	-	-	4	1	
KASSBOHRER	-	-	-	8	
MAN	-	-	-	4	
MERCEDES	14	7	29	56	
NEOPLAN	-	1	-	7	
OPEL	-	-	3	-	
RENAULT	-	-	-	1	
SCANIA	-	1	-	7	
SETRA	-	1	-	19	
SIN MARCA	-	-	-	1	
TEMSA	-	1	1	2	
TRANSBUS DENNIS	-	-	-	1	
VAN HOOL	-	-	-	1	
VOLKS WAGEN	-	-	-	9	
VOLVO		-	-	7	
TOTAL	24	15	63	175	

Graph 8. Sales of new buses: January - July 2013

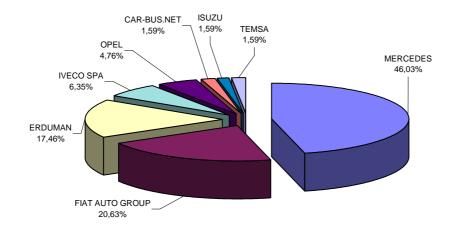
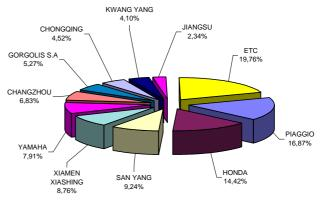


Table 6. Sales of new and used motorcycles by make or manufacturer:

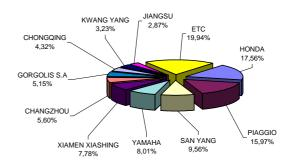
July and January - July 2013

	Motorcycles						
Makes	July		Jan Jul.				
Wakes	new	used	new	used			
AEON MOTOR	21	useu	54	1			
AMSTRONG	4	-	6				
APRILIA	-	3	3	20			
B.M.W.	52	2	244	14			
BETA MOTOR SPA	3	-	10	-			
BOMBARDIER INC.	2	-	10	6			
BOXER S.R.L	1	-	1	-			
BUYANG GROUP CO FA - G300	6	-	16	-			
CHANGZHOU	298	1	1.103	9			
CHONGQING	197	-	851	8			
CIXI KINGRING	2	1	4	1			
DAELIM	12	1	47	3			
DINLI METAL	5	-	14				
DUCATI	11	-	68	1			
EGIMOTORS G.H.E. MOTORHIS	3	-	10 23				
GAS GAS	1	-	6				
GENERIC MOTOR	-		6				
GORGOLIS S.A	230		1.014	4			
GUANGDONG TAYO	5		20				
GUANGZHOU	1	_	31				
HARLEY DAVIDSON	-	3	7	14			
HERCHEE INDUSTR	-	-	12				
HONDA	629	34	3.456	148			
HUSQVARNA	6	-	13				
HYOSUNG MOTORS	-	2	18	4			
JIANGMEN	3		9				
JIANGMEN DA CHA	10		50				
JIANGSU	102	1	564	1			
JIANGSU LINZHI SHANYANG GF			8	-			
JIANGSU SINSKI	1	-	1	-			
JINAN QINGQI	1	1	6	1			
JONWAY	8	-	13	-			
K.L. S.P.A	23	1	142	3			
K.T.M	25	2	178	9			
KAWASAKI	15	4	94	21			
KEEWAY	1	1	3	3			
KWANG YANG	179	11	636	90			
LIFAN INDUSTRY	14	-	195				
LML LIMITED (E STAR DELUXE,	17	-	40				
LONCIN GROUP	- 40	-	8				
LUOYANG NORTHEM	12	-	56	1			
MALAGUTI SPA MBK INDUSTRIE	92	1 6	3 311	7			
MG MOTO	53	1	170	22			
MODENA	51	1	231	2			
MOTIVE POWER	1		5				
MOTO GUZZI	1	_	7				
MOTO SPA	-	-	5	5			
MV AGUSTA	1	-	4				
NACIONAL MOTOR	13	-	58	-			
NEW FORCE MOTOR	1	-	8	-			
NINGBO	1		3	-			
NIPPONIA SA	3	-	9	-			
ODES	4	-	18				
PEUGEOT	77	1	333	3			
PIAGGIO	736	33	3.144	174			
QUADRO	3	-	24				
R.G.P. SRL	-	-	3	-			
RIEJU	-	-	3				
ROYAL ENFIELD	-	-	3				
S&T MOTORS CO L	1	-	2	1			
SAN YANG	403	7	1.882	20			
SHANGAI HONLIN	2	-	5				
SHANGHAI SHENKE SKY TEAM	3	-	3 23				
STANDARD MOTOR	1	-	3	<u>-</u>			
SUZUKI	46	15	242	76			
TAIWAN GOLDEN B	11	- 15	70	1			
	9		37	<u>_</u>			
INKUUU	. 3		134	4			
TAIZHOU TRIUMPH	33	-					
TRIUMPH	33 382	-		8			
		-	1.531	8			
TRIUMPH XIAMEN XIASHING	382	-	1.531				
TRIUMPH XIAMEN XIASHING XINGYUE GROUP C	382 1	-	1.531 6	-			
TRIUMPH XIAMEN XIASHING XINGYUE GROUP C YAMAHA	382 1	-	1.531 6 1.576	-			
TRIUMPH XIAMEN XIASHING XINGYUE GROUP C YAMAHA YONGKANG	382 1 345	- - 17 -	1.531 6 1.576 3	120 -			
TRIUMPH XIAMEN XIASHING XINGYUE GROUP C YAMAHA YONGKANG ZENGCHENG HAILI	382 1 345 - 2	- - 17 -	1.531 6 1.576 3 10	120 - 1			
TRIUMPH XIAMEN XIASHING XINGYUE GROUP C YAMAHA YONGKANG ZENGCHENG HAILI ZHEJIANG	382 1 345 - 2 31	- - 17 -	1.531 6 1.576 3 10 135	120 - 1			
TRIUMPH XIAMEN XIASHING XINGYUE GROUP C YAMAHA YONGKANG ZENGCHENG HAILI ZHEJIANG CHAOZH ZHEJIANG FUXIN ZHEJIANG HONGZH	382 1 345 - 2 31 1 3	- - 17 -	1.531 6 1.576 3 10 135 1 13 13	- 120 - 1 1 - -			
TRIUMPH XIAMEN XIASHING XINGYUE GROUP C YAMAHA YONGKANG ZENGCHENG HAILI ZHEJIANG ZHEJIANG CHAOZH ZHEJIANG FUXIN ZHEJIANG HONGZH ZHEJIANG HONGZH ZHEJIANG LINGYU	382 1 345 - 2 31 1 3 47	- - 17 -	1.531 6 1.576 3 10 135 1 1 13 10 136	- 120 - 1 1 - - - - -			
TRIUMPH XIAMEN XIASHING XINGYUE GROUP C YAMAHA YONGKANG ZENGCHENG HAILI ZHEJIANG ZHEJIANG CHAOZH ZHEJIANG FUXIN ZHEJIANG HONGZH ZHEJIANG LINGYU ZHEJIANG MENGDELI CO	382 1 345 2 31 1 3 1 47	- - 17 -	1.531 6 1.576 3 10 135 1 1 13 10 136	120 - 1 1 1 - -			
TRIUMPH XIAMEN XIASHING XINGYUE GROUP C YAMAHA YONGKANG ZENGCHENG HAILI ZHEJIANG ZHEJIANG CHAOZH ZHEJIANG HONGZH ZHEJIANG HONGZH ZHEJIANG LINGYU ZHEJIANG MENGDELI CO ZHEJIANG SANYE FUXIN MOTO	382 1 345 - 2 31 1 3 47	- 17	1.531 6 1.576 3 10 135 1 1 13 10 136 14 19	120 			
TRIUMPH XIAMEN XIASHING XINGYUE GROUP C YAMAHA YONGKANG ZENGCHENG HAILI ZHEJIANG ZHEJIANG CHAOZH ZHEJIANG FUXIN ZHEJIANG HONGZH ZHEJIANG LINGYU ZHEJIANG MENGDELI CO	382 1 345 2 31 1 3 1 47 1	- 17 - - - -	1.531 6 1.576 3 10 135 1 1 13 10 136	- 120 - 1 1 - - - - -			

Graph 9. Sales of new motorcycles: July 2013



Graph 10. Sales of new motorcycles: January - July 2013



EXPLANATORY NOTES

Survey on the issuing of new road motor vehicle circulation licenses The survey on the issuing of new motor vehicle circulation licenses is a census survey. The released data give information, at country level, on the brand and type of the motor vehicle, as well as whether it is new or used. The primary data derive from the Division of Informatics of the Ministry of Infrastructure, Transport and Networks and are based on the issuing of new circulation licences. The survey does not include vehicles that move on rails, trolley busses, agricultural tractors and machinery. In addition, the following are excluded: all motor vehicles of the Armed Forces, Police, Fire Brigade, State Services, Diplomatic Corps, Foreign Missions, and Invalids of Wars, as well as motorcycles with a cylinder capacity less than 50 cc.

Legal basis

Legislative Decree 3627/56, Law 2392/96, Law 3832/2010

Reference Period

July 2013

Coverage

The production of monthly data is based on the registers held by the Ministry of Infrastructure, Transport and Networks, which records all the monthly changes observed in the vehicle registration licences at country level.

Definitions

Road motor vehicle is any vehicle that, irrespective of the number of wheels, is moved by an engine and is designed to transport persons or cargo or both of them, either they are on the same single vehicle or on a trailer carried by the main motor vehicle. **New** road motor vehicle is any motor vehicle that is registered for the first time in Greece during the reference month and has not been put into circulation in any other country. **Used motor** vehicle is any motor vehicle that is registered for the first time in Greece and has been imported as a used one from abroad

Passenger motor vehicle: it is a motor vehicle designed to carry mostly people, having no more than 9 seats, including the driver's seat.

Bus: it is a motor vehicle, which is designed to carry mostly people, having more than 10 seats, including the driver's seat. (In the corresponding tables of this Press Release, this category also includes articulated buses.)

Lorry: it is motor vehicle designed to carry mostly cargo. (In the corresponding tables of this Press Release, this category also includes tractors, tow trucks, articulated tractors, and trucks with trailers).

Motorcycle: any two-wheeled motor vehicle, with or without sidecar, with maximum authorized design speed over 45 km/h, or in case it is powered by a combustion engine, with a cylinder capacity of 50 cc or over (In the corresponding tables of this Press Release, this category also includes the three-wheeled motor vehicles – motor tricycles).

Tricycle motor vehicle: it is a motor vehicle with three symmetrical wheels with maximum authorized design speed over 45 km/h, or in case it is powered by a combustion engine, with a cylinder capacity over the 50 cc. This category also includes four-wheel vehicles, except the light four-wheel motorcycles, whose empty vehicle tare (excluding the weight of the fuel or mixture of fuel-oil or the weight of the batteries for electric cars) is up to 400 kg in the case the vehicle is designed for passenger use or up to 550 kg in case the vehicle is designed to carry cargo and whose engine is up to 15KW.

Methodology

Census Survey

References

More information (graphs, tables) concerning the survey on the issuing of new motor vehicle circulation licences are available on the webpage of ELSTAT, www.statistics.gr, under the link "Statistical Themes > Transport > Vehicle > Vehicle > Vehicle Licensing - Vehicle Fleet