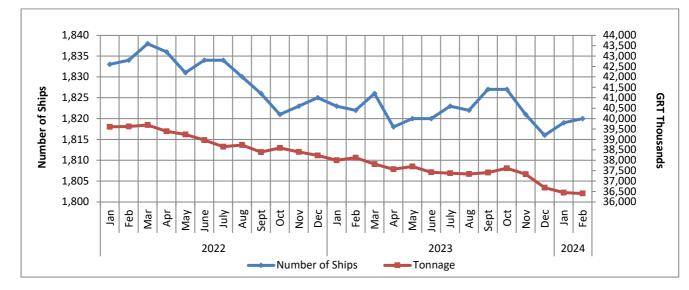
Piraeus, April 25 2024



GREEK MERCHANT FLEET: February 2024 (Provisional data)

The Hellenic Statistical Authority (ELSTAT) announces data on the Greek Merchant Fleet (for vessels of 100 GRT¹) for February 2024. Particularly:

- The Greek Merchant Fleet decreased by 0.1% in February 2024 compared with February 2023. A decrease of 0.7% was recorded in February 2023 compared with February 2022 (Table 1).
- The gross tonnage of the Greek Merchant Fleet, for vessels of 100 GRT and over, recorded a decrease of 4.5% in February 2024 compared with February 2023. A decrease of 3.8%, was recorded in February 2023 compared with February 2022 (Table 1).



Graph 1: Greek Merchant ships of 100 GRT and over: January 2022– February 2024

Information on methodological issues:

Division of Sectoral Statistics Section of Transport Statistics E. Kleftogianni, F. Georgakopoulou Tel : +30 213 135 3087 , +30 213 135 3090 E mail: <u>e.kleftogianni@statistics.gr</u> <u>f.georgakopoulou@statistics.gr</u>

Information for data provision:

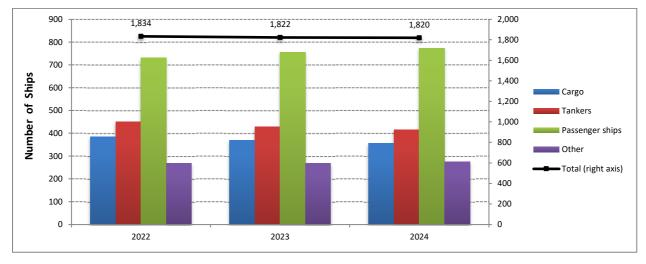
Tel. +30 213 135 2022 E mail:<u>data.dissem@statistics.gr</u>

Table 1: Number and tonnage of Greek Merchant ships of 100 GRT and over, by types of ships,February 2022 – 2024

February											
	2022*		2023*		Change % 2023/2022		2024		Change % 2024/2023		
Types of ships	Number of Ships	Tonnage (GRT)	Number of Ships	Tonnage (GRT)	Number of Ships	Tonnage (GRT)	Number of Ships	Tonnage (GRT)	Number of Ships	Tonnage (GRT)	
Total:	1,834	39,623,602	1,822	38,121,767	-0.7	-3.8	1,820	36,405,176	-0.1	-4.5	
Cargo	385	11,590,769	369	10,894,465	-4.2	-6.0	356	10,129,229	-3.5	-7.0	
Tankers	450	26,627,766	428	25,772,066	-4.9	-3.2	416	24,916,778	-2.8	-3.3	
Passenger ships	731	1,279,538	756	1,314,611	3.4	2.7	773	1,215,975	2.2	-7.5	
Other	268	125,529	269	140,625	0.4	12.0	275	143,194	2.2	1.8	

* revised data

Graph 2a: Number of Greek Merchant ships of 100 GRT and over, by types of ships, February 2022 – 2024



Graph 2b: Tonnage of Greek Merchant Ships of 100 GRT and over, by types of ships, February 2022 – 2024

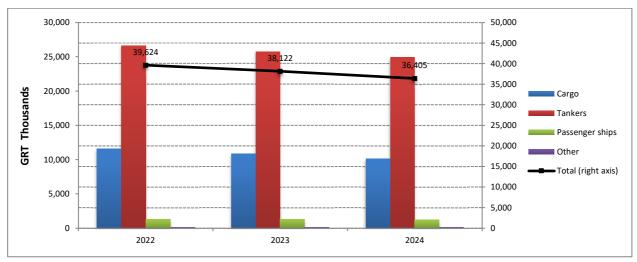
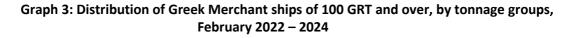


Table 2: Distribution of the Greek Merchant ships of 100 GRT and over, by tonnage groups,February 2022 – 2024

February											
	2022*		2023*		Change % 2023/2022		2024		Chang 2024/2	-	
Tonnage	Number	Tonnage	Number	Tonnage	Number	Tonnage	Number	Tonnage	Number	Tonnage	
Groups	of Ships	(GRT)	of Ships	(GRT)	of Ships	(GRT)	of Ships	(GRT)	of Ships	(GRT)	
Total:	1,834	39,623,602	1,822	38,121,767	-0.7	-3.8	1,820	36,405,176	-0.1	-4.5	
[100-500)	839	205,822	857	208,784	2.1	1.4	877	214,508	2.3	2.7	
[500-3,000)	350	438,609	342	427,538	-2.3	-2.5	346	437,231	1.2	2.3	
[3,000-7,000)	74	330,205	77	341,718	4.1	3.5	78	345,312	1.3	1.1	
[7,000-10,000)	23	195,082	24	201,540	4.3	3.3	23	191,805	-4.2	-4.8	
[10,000-20,000)	51	741,047	50	723,753	-2.0	-2.3	50	712,505	0.0	-1.6	
[20,000-30,000)	61	1,605,640	62	1,641,133	1.6	2.2	57	1,504,339	-8.1	-8.3	
[30,000+	436	36,107,197	410	34,577,301	-6.0	-4.2	389	32,999,476	-5.1	-4.6	

* revised data



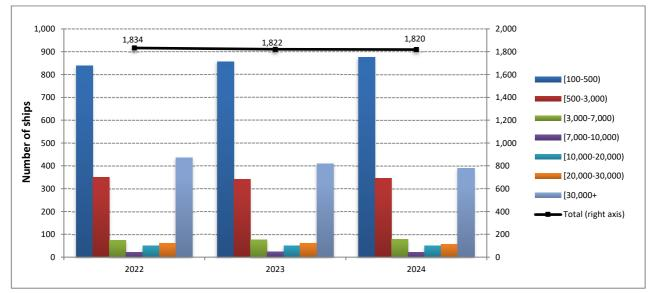
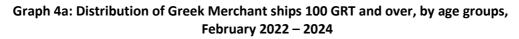
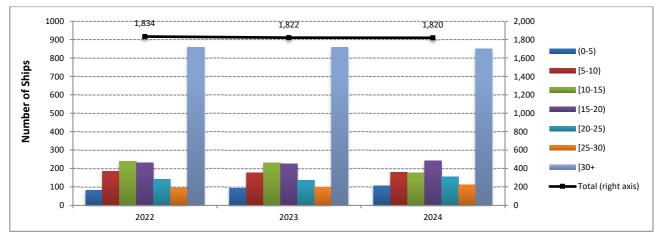


Table 3: Distribution of Greek Merchant ships of 100 GRT and over, by age groups,
February 2022 – 2024

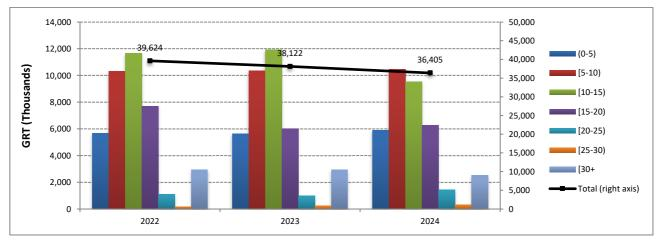
February										
2022*			2023*		Change % 2023/2022		2024		Change % 2024/2023	
Age Groups	Number of Ships	Tonnage (GRT)	Number of Ships	Tonnage (GRT)	Number of Ships	Tonnage (GRT)	Number of Ships	Tonnage (GRT)	Number of Ships	Tonnage (GRT)
Total:	1,834	39,623,602	1,822	38,121,767	-0.7	-3.8	1,820	36,405,176	-0.1	-4.5
(0-5)	83	5,683,286	93	5,633,304	12.0	-0.9	107	5,880,136	15.1	4.4
[5-10)	184	10,329,259	178	10,361,687	-3.3	0.3	179	10,453,688	0.6	0.9
[10-15)	239	11,666,684	232	11,928,550	-2.9	2.2	176	9,522,881	-24.1	-20.2
[15-20)	231	7,709,312	225	6,022,796	-2.6	-21.9	241	6,253,898	7.1	3.8
[20-25)	142	1,102,222	137	1,010,494	-3.5	-8.3	154	1,437,757	12.4	42.3
[25-30)	96	185,736	98	234,039	2.1	26.0	112	323,491	14.3	38.2
[30+	859	2,947,103	859	2,930,897	0.0	-0.5	851	2,533,325	-0.9	-13.6

* revised data





Graph 4b: Tonnage of Greek Merchant ships of 100 GRT and over, by age groups, February 2022–2024



METHODOLOGICAL NOTES

GreekThe Survey on the Greek Merchant Fleet is conducted on a monthly basis since 1964 withoutMerchant Fleetany major methodological changes ever since. The purpose of the survey is to fully recordSurveystatistical data on the number and basic characteristics of the Greek merchant ships, thus
depicting the evolution over the course of time of the Greek merchant fleet.

LegalThe survey is conducted in compliance with the joint Ministerial Decision (No 6792/G-81/11-Framework4-97), signed by the Minister of National Economy and the Minister of Mercantile Marine.

- **Reference** The results of the survey refer <u>to the end of February 2024</u>. **Period**
- **Coverage** The survey covers all domestic Port Authorities, as well as Greek Consular Port Authorities abroad, which keep ship registers. These Authorities have to send a report on a monthly basis to the Hellenic Statistical Authority (ELSTAT), pertaining to the changes in the Greek merchant ships registered in their ship registers.

Definitions Merchant ship: Seagoing self-propelled vessel, at least of 10 GRT, designed for the carriage of goods, transport of passengers, for fishing, towing or specially fitted out for other commercial maritime activities.

Greek merchant fleet: The total number of the merchant ships under Greek flag. The Greek flag carried by these ships means that all their maritime activities (subsidies for ship building, cargo limitations and other tax provisions) are governed by commercial and economic rules which are laid down by the respective Greek authorities.

Gross Register Tonnage (GRT): Refers to the spaces within the hull and of the enclosed spaces above the deck which are available for carrying goods, food, passengers and crew, GRT is equal to the volume of 100 cubic feet or 2.83 m³.

Net Register Tonnage (NRT): It is derived from the gross tonnage by deducting allowances in respect of spaces used for the crew, navigating and propelling machinery, fuel and water ballasts, and other spaces not used for passengers or cargo.

Age of ship: indicated by the year of original construction of the hull or that of the hull containing the engine room.

Methodology It is an exhaustive survey conducted by all domestic Port Authorities and Greek Consular Port Authorities abroad, which report to ELSTAT, on a monthly basis, on changes in the ships pertaining to: a) new registrations of ships in the ship registers, b) change in the name of a ship, c) change of ownership, d) transfers to or from a different port, e) deletion of a ship from a ship' s register, f) final measurement – remeasurement of ships, g) replacement of the ship's engine.

All these data, after being dully processed, are used to update, through a specially designed software application, the Official Register of Greek Merchant Ships. This Register is used for the production of monthly and annual statistical results.

References Further information (tables, charts) concerning the Survey on the Greek Merchant Fleet can be found on the webpage of ELSTAT (<u>www.statistics.gr</u>),under the link: <u>https://www.statistics.gr/el/statistics/-/publication/SMA27</u>