

GREEK MERCHANT FLEET: January 2024 (Provisional data)

The Hellenic Statistical Authority (ELSTAT) announces data on the Greek Merchant Fleet (for vessels of 100 GRT¹) for January 2024. Particularly:

- The Greek Merchant Fleet decreased by 0.2% in January 2024 compared with January 2023. A decrease of 0.5% was recorded in January 2023 compared with January 2022 (Table 1).
- The gross tonnage of the Greek Merchant Fleet, for vessels of 100 GRT and over, recorded a decrease of 4.1% in January 2024 compared with January 2023. A decrease of 4.1%, was recorded in January 2023 compared with January 2022 (Table 1).

1,840 1,835 1,830 **Number of Ships** 1,825 1,820 1,815 1,810 38,000 1,805 1,800 Aug June July Sept June Feb Mar Мау Jan Mar Jan 2022 2023 2024 Number of Ships Tonnage

Graph 1: Greek Merchant ships of 100 GRT and over: January 2022 – January 2024

Information on methodological issues:

Division of Sectoral Statistics Section of Transport Statistics E. Kleftogianni, F. Georgakopoulou Tel: +30 213 135 3087, +30 213 135 3090

E mail: <u>e.kleftogianni@statistics.gr</u> f.georgakopoulou@statistics.gr

f.georgakopoulou@statistics.c

¹**GRT:** Gross Tonnage

Information for data provision:

Tel. +30 213 135 2022 E mail:<u>data.dissem@statistics.gr</u>

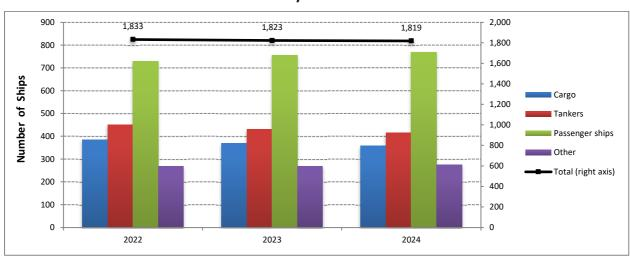
1

Table 1: Number and tonnage of Greek Merchant ships of 100 GRT and over, by types of ships, January 2022 – 2024

January											
	2022*		2023*		Change % 2023/2022		2024		Change % 2024/2023		
Types	Number	Tonnage	Number	Tonnage	Number	Tonnage	Number	Tonnage	Number	Tonnage	
of ships	of Ships	(GRT)	of Ships	(GRT)	of Ships	(GRT)	of Ships	(GRT)	of Ships	(GRT)	
Total:	1,833	39,604,587	1,823	37,995,856	-0.5	-4.1	1,819	36,446,052	-0.2	-4.1	
Cargo	386	11,591,767	369	10,794,353	-4.4	-6.9	358	10,177,724	-3.0	-5.7	
Tankers	450	26,606,905	430	25,759,869	-4.4	-3.2	416	24,910,682	-3.3	-3.3	
Passenger	729	1,278,303	755	1,300,708	3.6	1.8	770	1,214,452	2.0	-6.6	
ships											
Other	268	127,612	269	140,926	0.4	10.4	275	143,194	2.2	1.6	

^{*} revised data

Graph 2a: Number of Greek Merchant ships of 100 GRT and over, by types of ships, January 2022 – 2024



Graph 2b: Tonnage of Greek Merchant Ships of 100 GRT and over, by types of ships, January 2022 – 2024

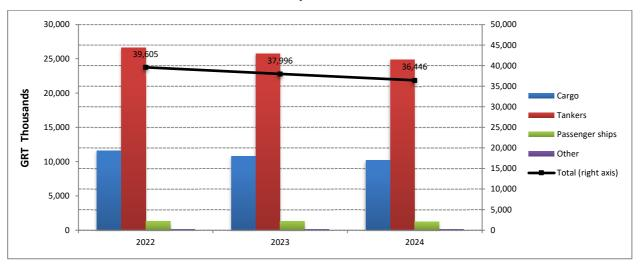


Table 2: Distribution of the Greek Merchant ships of 100 GRT and over, by tonnage groups, January 2022 – 2024

January												
	2	022*	2023*		Change % 2023/2022		2024		Change % 2024/2023			
Tonnage	Number	Tonnage	Number	Tonnage	Number	Tonnage	Number	Tonnage	Number	Tonnage		
Groups	of Ships	(GRT)	of Ships	(GRT)	of Ships	(GRT)	of Ships	(GRT)	of Ships	(GRT)		
Total:	1,833	39,604,587	1,823	37,995,856	-0.5	-4.1	1,819	36,446,052	-0.2	-4.1		
[100-500)	837	205,143	856	209,085	2.3	1.9	875	213,885	2.2	2.3		
[500-3,000)	351	441,134	343	429,465	-2.3	-2.6	345	436,331	0.6	1.6		
[3,000-7,000)	74	330,205	78	346,324	5.4	4.9	78	345,312	0.0	-0.3		
[7,000-10,000)	23	195,082	24	201,540	4.3	3.3	24	200,542	0.0	-0.5		
[10,000-20,000)	51	741,047	51	740,732	0.0	0.0	50	712,505	-2.0	-3.8		
[20,000-30,000)	61	1,605,640	63	1,669,686	3.3	4.0	57	1,504,339	-9.5	-9.9		
[30,000+	436	36,086,336	408	34,399,024	-6.4	-4.7	390	33,033,138	-4.4	-4.0		

^{*} revised data

Graph 3: Distribution of Greek Merchant ships of 100 GRT and over, by tonnage groups, January 2022 – 2024

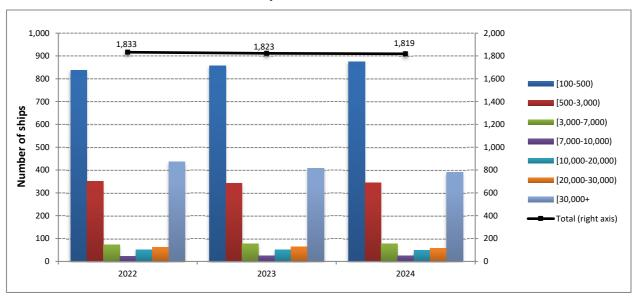
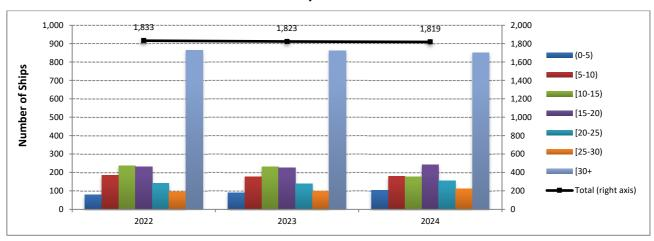


Table 3: Distribution of Greek Merchant ships of 100 GRT and over, by age groups, January 2022 – 2024

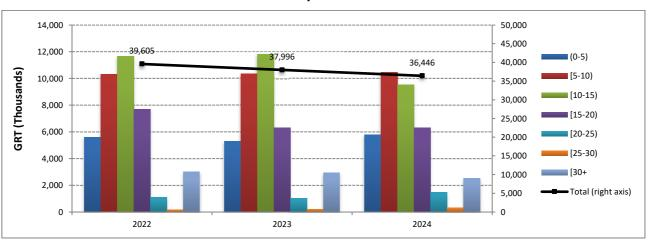
January											
2022*			2023*		Change % 2023/2022		2024		Change % 2024/2023		
Age Groups	Number of Ships	Tonnage (GRT)	Number of Ships	Tonnage (GRT)	Number of Ships	Tonnage (GRT)	Number of Ships	Tonnage (GRT)	Number of Ships	Tonnage (GRT)	
Total:	1,833	39,604,587	1,823	37,995,856	-0.5	-4.1	1,819	36,446,052	-0.2	-4.1	
(0-5)	80	5,602,234	89	5,303,677	11.3	-5.3	104	5,798,782	16.9	9.3	
[5-10)	184	10,329,259	178	10,361,687	-3.3	0.3	179	10,453,688	0.6	0.9	
[10-15)	236	11,665,049	231	11,828,176	-2.1	1.4	176	9,541,098	-23.8	-19.3	
[15-20)	231	7,709,312	226	6,305,062	-2.2	-18.2	242	6,309,807	7.1	0.1	
[20-25)	142	1,102,222	139	1,043,653	-2.1	-5.3	154	1,477,124	10.8	41.5	
[25-30)	96	185,736	98	220,136	2.1	18.5	113	332,228	15.3	50.9	
[30+	864	3,010,775	862	2,933,465	-0.2	-2.6	851	2,533,325	-1.3	-13.6	

^{*} revised data

Graph 4a: Distribution of Greek Merchant ships 100 GRT and over, by age groups, January 2022 – 2024



Graph 4b: Tonnage of Greek Merchant ships of 100 GRT and over, by age groups, January 2022–2024



METHODOLOGICAL NOTES

Survey

Greek The Survey on the Greek Merchant Fleet is conducted on a monthly basis since 1964 without Merchant Fleet any major methodological changes ever since. The purpose of the survey is to fully record statistical data on the number and basic characteristics of the Greek merchant ships, thus depicting the evolution over the course of time of the Greek merchant fleet.

Legal Framework

The survey is conducted in compliance with the joint Ministerial Decision (No 6792/G-81/11-4-97), signed by the Minister of National Economy and the Minister of Mercantile Marine.

Reference Period

The results of the survey refer to the end of January 2024.

Coverage The survey covers all domestic Port Authorities, as well as Greek Consular Port Authorities abroad, which keep ship registers. These Authorities have to send a report on a monthly basis to the Hellenic Statistical Authority (ELSTAT), pertaining to the changes in the Greek merchant ships registered in their ship registers.

Definitions

Merchant ship: Seagoing self-propelled vessel, at least of 10 GRT, designed for the carriage of goods, transport of passengers, for fishing, towing or specially fitted out for other commercial maritime activities.

Greek merchant fleet: The total number of the merchant ships under Greek flag. The Greek flag carried by these ships means that all their maritime activities (subsidies for ship building, cargo limitations and other tax provisions) are governed by commercial and economic rules which are laid down by the respective Greek authorities.

Gross Register Tonnage (GRT): Refers to the spaces within the hull and of the enclosed spaces above the deck which are available for carrying goods, food, passengers and crew, GRT is equal to the volume of 100 cubic feet or 2.83 m³.

Net Register Tonnage (NRT): It is derived from the gross tonnage by deducting allowances in respect of spaces used for the crew, navigating and propelling machinery, fuel and water ballasts, and other spaces not used for passengers or cargo.

Age of ship: indicated by the year of original construction of the hull or that of the hull containing the engine room.

Methodology

It is an exhaustive survey conducted by all domestic Port Authorities and Greek Consular Port Authorities abroad, which report to ELSTAT, on a monthly basis, on changes in the ships pertaining to: a) new registrations of ships in the ship registers, b) change in the name of a ship, c) change of ownership, d) transfers to or from a different port, e) deletion of a ship from a ship' s register, f) final measurement – remeasurement of ships, g) replacement of the ship's engine.

All these data, after being dully processed, are used to update, through a specially designed software application, the Official Register of Greek Merchant Ships. This Register is used for the production of monthly and annual statistical results.

References

Further information (tables, charts) concerning the Survey on the Greek Merchant Fleet can on the webpage of ELSTAT (www.statistics.gr),under https://www.statistics.gr/el/statistics/-/publication/SMA27