Piraeus, 18 January 2023



HELLENIC REPUBLIC

HELLENIC STATISTICAL AUTHORITY

SURVEY ON MUSEUMS AND ARCHAEOLOGICAL SITES ATTENDANCE SEPTEMBER 2022

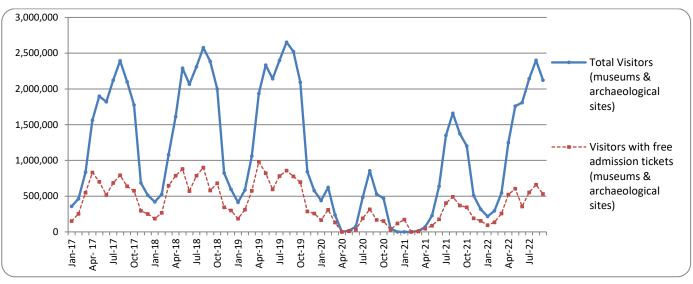
The Hellenic Statistical Authority (ELSTAT) announces the results of the *Survey on Museums and Archaeological Sites Attendance* for September 2022. More specifically:

• During September 2022 compared with the corresponding month of 2021, Museums recorded a 65.2% increase in the number of visitors and a 54.0% increase in the number of free admission visitors, as well as a 76.5% increase in their receipts (Table 1).

• As regards Archaeological sites, in September 2022 compared with the corresponding month of 2021, an increase of 50.5% was recorded at the number of visitors, of 38.8% in the number of free admission visitors and of 65.2% in the corresponding receipts (Table 1).

• During the nine month period from January to September 2022, compared to the corresponding period of 2021, an increase of 158.2% was recorded in the number of visitors, of 166.1% in the number of free admission visitors and of 146.6% in the relevant receipts, given the fact that in the framework of the preventative measures against the Covid-19 pandemic, the operation of the museums was gradually suspended from November 1st 2020 until May 13th 2021 (Table 2).

• As regards Archaeological sites, during the nine month period from January to September 2022, compared to the corresponding period of 2021, an increase of 126.7% was recorded in the number of visitors, while an increase of 121.2% was observed in the number of free admission visitors and of 139.3% in the relevant receipts, given the suspension of operation of Archaeological sites from November 7th 2020 until March 21st 2021 (Table 2).





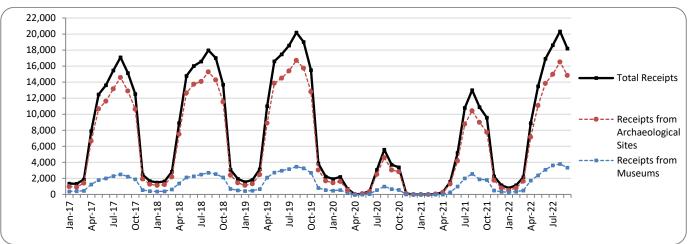
Information on methodological issues: Sectoral Statistics Division Tourism and Culture Statistics Section Head of Section: Eleni Papadopoulou Tel: +30 213 135 2168 e-mail: e.papadopoulou@statistics.gr Information for data provision: Tel. +30 213 135 2022, 2308, 2310 e-mail: data.dissem@statistics.gr

TABLE 1: VISITORS OF MUSEUMS AND ARCHAEOLOGICAL SITES - TOTAL RECEIPTS (SEPTEMBER 2021 & SEPTEMBER 2022)

Museums and Archaeological sites20212022Change 2022/201Total number of visitors (A+B)1,376,692,123,195,82A. Arcopolis Museums (C+E)334,0255,766,87.48A. Arcopolis Museum30,295,76.68,78.48Ancient Olympia6,02.09,12.840.08Palace of the Grand Master (Rhodes)20,2767,43.4040.88Meraklein Archaeological (Crete)20,36743,05886.18Other museums140,53210,36386.18Other museums140,53210,36346.78Delphi1,031,611,55,30645.58The Arcopolis of Mycenae & Atreus' Treasure34,97136.05245.58The Arcopolis of Mycenae & Atreus' Treasure27,80331.22.132.57.8Sounio25,78037.22.235.5836.58The Arcopolis of Lindos78.80810.2.13.129.78Nachent Olympia30,80148.95745.58Ancient Olympia30,80148.95745.58Ancient Narinthos ⁽¹⁾ 11,06811.06813.68Ancient Narinthos ⁽²⁾ 27.05045.587.68Ancient Narinthos ⁽²⁾ 27.05133.6148.97Ancient Narinthos ⁽²⁾ 27.05135.7835.78Ancient Narinthos ⁽³⁾ 27.05135.7835.78Ancient Narinthos ⁽³⁾ 27.9836.7836.78Ancient Narinthos ⁽³⁾ 27.9836.7836.78Ancient Narinthos ⁽³⁾ 27.98<	I. NUMBER OF VISITORS	,		
A. Museums (C+E) 345,082 570,116 65.2% Acropolis Museum 85,578 168,615 97.0% National Archaeological 30,299 56,786 87.4% Ancient Olympia 6,520 9,128 40.0% Palace of the Grand Master (Rhodes) 23,655 36,598 54.5% White Tower 10,560 19,223 82.0% Delphi 9,134 16,995 86.1% Other museums 149,539 219,363 46.7% B. Archaeological Sites (D+F) 1,031,617 1,553,076 50.5% Epidatros fli 34,971 50,892 45.5% The Acropolis of Mycenae & Atreus' Treasure 29,282 45,529 55.5% The Acropolis of Athens 206,507 385,378 86.6% Sounio 78,808 102,211 29.7% Royal Tombs of Vergina 9,768 17,483 79.0% Ancient Olympia 30,801 448,957 55.8% Knossos (Crete) 11,068 11,288 16.4%	Museums and Archaeological sites	2021	2022	
Acropolis Museum 85,578 168,615 97.0% National Archaeological 30,299 56,786 87.4% Ancient Olympia 6,520 9,128 40.0% Palace of the Grand Master (Rhodes) 29,767 43,408 45.8% Herakleion Archaeological (Crete) 23,685 36,598 54.5% White Tower 10,560 19,223 82.0% Delphi 9,134 16,995 86.1% Other museums 149,539 219,363 46.7% B. Archaeological Sites (D+F) 1,031,617 1,553,076 50.5% The Acropolis of Mycenae & Atreus' Treasure 29,282 45,529 55.5% The Acropolis of Athens 206,507 383,378 86.6% Sounio 25,780 332,214 36,597 Sounio 25,780 31,211 29,7% Royal Tombs of Vergina 9,768 17,483 79.0% Ancient Olympia 30,801 44,82% 79.5% Knossos (Crete) 11,068 17,286 10.5% </td <td></td> <td>1,376,699</td> <td>2,123,192</td> <td>54.2%</td>		1,376,699	2,123,192	54.2%
National Archaeological 30,299 56,786 87.4% Ancient Olympia 6,520 9,128 40,0% Palace of the Grand Master (Rhodes) 29,767 43,408 45.8% Herakleion Archaeological (Crete) 23,685 36,598 54.5% White Tower 10,560 19,223 82.0% Delphi 9,134 16,995 86.1% Other museums 149,539 213,363 46.7% B. Archaeological Sites (D+F) 1,031,617 1,553,076 50.5% Epidavros ⁽¹⁾ 34,971 50.892 45.5% The Acropolis of Athens 206,507 385,378 86.6% Sounio 25,780 35,224 36.6% Sounio 78,808 102,211 29.7% Royal Tombs of Vergina 9,768 11,423,18 48.2% Phaistos (Crete) 11,068 12,82,18 14.42,2% Phaistos (Crete) 11,068 12,828 16.4% Ancient Olympia 27,016 45,320 67.8%	A. Museums (C+E)	345,082	570,116	65.2%
Ancient Olympia 6,520 9,128 40.0% Palace of the Grand Master (Rhodes) 29,767 43,408 45.8% White Tower 10,560 19,223 82.0% Delphi 9,134 16,995 66.1% Other museums 149,539 219,363 46.7% B. Archaeological Sites (D+F) 1,031,617 1,553,076 50.5% Epidavos ⁽¹⁾ 34,971 50.892 45.5% The Acropolis of Mycenae & Atreus' Treasure 20,282 45.529 55.5% Sounio 225,780 35.224 36.6% Sounio 25,780 35.224 36.6% Sounio 25,780 35.224 36.6% Sounio 25,780 35.224 36.6% Royal Tombs of Vergina 9,768 17.433 79.0% Ancient Korinthos ⁽¹⁾ 11,461 20,572 75.5% Mystras ⁽¹⁾ 11,068 12,888 16.4% Ancient Korinthos ⁽¹⁾ 11,1,461 20,572 75.5% Mystras ⁽¹⁾ <td>Acropolis Museum</td> <td>85,578</td> <td>168,615</td> <td>97.0%</td>	Acropolis Museum	85,578	168,615	97.0%
Palace of the Grand Master (Rhodes) 29,767 43,408 45.8% Herakleion Archaeological (Crete) 23,685 36,598 54.5% White Tower 10,560 19,223 82.0% Delphi 9,134 16,995 86.1% Other museums 149,539 219,363 46.7% B. Archaeological Sites (D+F) 1,031,617 1,553,076 50.5% The Acropolis of Mycenae & Atreus' Treasure 29,282 45.529 55.5% The Acropolis of Athens 206,507 385,378 86.6% Sounio 728,808 102,211 29.7% Royal Tombs of Vergina 9,768 17,483 79.0% Ancient Olympia 30,801 48,957 58.3% Mostar (I') 11,068 12,888 16.4% Ancient Korinthos (I') 11,068 12,885	National Archaeological	30,299	56,786	87.4%
Herakleion Archaeological (Crete) 23,685 36,598 54.5% White Tower 10,560 19,223 82.0% Delphi 9,134 16,995 86.1% Other museums 149,539 219,363 46.7% B. Archaeological Sites (D+F) 1,031,617 1,553,076 50.50% Epidavros ⁽¹⁾ 34,971 50,892 45.5% The Acropolis of Mycenae & Atreus' Treasure 29,282 45.529 55.5% The Acropolis of Athens 206,507 385,378 86.6% Sourio 79,808 102,211 29.7% Royal Tombs of Vergina 9,768 17,483 79.0% Ancient Olympia 30,801 48,957 55.8% Knossos (Crete) 11,068 12,288 16.4% Phaitos (Crete) 11,068 12,883 16.4% Ancient Korinthos ⁽¹⁾ 11,461 20,572 79.5% Mystras ⁽¹⁾ 11,461 20,572 79.5% Other archaeological sites 273,015 33.35 397,955 </td <td>Ancient Olympia</td> <td>6,520</td> <td>9,128</td> <td>40.0%</td>	Ancient Olympia	6,520	9,128	40.0%
White Tower 10,560 19,223 82.0% Delphi 9,134 16,995 86.1% Other museums 149,539 219,363 46.7% B. Archaeological Sites (D+F) 1,031,617 1,553,076 50.5% Epidavros ⁽¹⁾ 34,971 50,892 45.5% The Acropolis of Mycenae & Atreus' Treasure 29,282 45,529 55.5% The Acropolis of Athens 206,507 385,378 86.6% Sounio 25,780 35,224 36,524 Ancient Olympia 30,801 48,957 58.9% Knossos (Crete) 83,161 123,218 48.2% Phaistos (Crete) 11,068 12,888 16.4% Ancient Olympia 14,469 17,286 19.5% Delphi 11,469 17,286 19.5% Other archaeological sites 468,525 648,118 38.3% UK SITORS WHO PAID TICKET 2021 ⁽²⁾ 2022 Change 2022/2021 Total number of visitors who paid ticket (C+D) 1006,952 1592,962 <	Palace of the Grand Master (Rhodes)	29,767	43,408	45.8%
Delphi 9,134 16,995 86.1% Other museums 149,539 219,363 46.7% B. Archaeological Sites (D+F) 1,031,617 1,553,076 50.5% Epidavros ^[1] 34,971 50,892 45.529 55.5% The Acropolis of Mycenae & Atreus' Treasure 29,282 45,529 55.5% The Acropolis of Athens 206,507 385,378 86.6% Sounio 78,808 102,211 29.7% Royal Tombs of Vergina 9,768 17,483 79.0% Ancient Olympia 30,801 48,957 58.9% Knossos (Crete) 83,161 123,218 48.2% Phaistos (Crete) 11,068 12,888 16.4% Ancient Korinthos ⁽¹⁾ 11,461 20,572 79.5% Mystras ⁽¹⁾ 11,461 20,572 79.5% Mystras ⁽¹⁾ 11,461 20,572 79.5% Mystras ⁽¹⁾ 14,469 17,286 19.5% Other archaeological sites 233,315 397,955 70.6%	Herakleion Archaeological (Crete)	23,685	36,598	54.5%
Other museums 149,539 219,363 46.7% B. Archaeological Sites (D+F) 1,031,617 1,553,076 50.5% Epidavros (¹⁾ 34,971 50,892 45.559 The Acropolis of Mycenae & Atreus' Treasure 29,282 45,529 55.5% The Acropolis of Athens 206,507 385,378 86.6% Sounio 25,780 35,224 36.6% Sounio 78,808 102,211 29.7% Royal Tombs of Vergina 9,768 17,483 79.0% Ancient Olympia 30,801 48,957 58.9% Ancient Korinthos (¹¹ 11,166 12,282 16.4% Ancient Korinthos (¹¹ 11,164 20,572 79.5% Mystras (¹¹) 114,469 17,286 19.5% Delphi 77,016 45,320 67.8% Other archaeological sites 1406,952 1,592,962 58.2% C. Museums 233,315 397,955 70.6% 59.2% C. Museums 236,747 30,230 43.4%	White Tower	10,560	19,223	82.0%
B. Archaeological Sites (D+F) 1,031,617 1,553,076 50.5% Epidavros ⁽¹⁾ 34,971 50,892 45.5% The Acropolis of Mycenae & Atreus' Treasure 29,650 385,378 86.6% Sounio 206,507 385,378 86.6% Sounio 25,780 33,224 36.6% Sounio 78,808 102,211 29.7% Royal Tombs of Vergina 9,768 17,483 79.0% Ancient Olympia 30,801 48,957 58.9% Knossos (Crete) 31,061 123,218 48.2% Phaistos (Crete) 11,068 12,828 16.4% Ancient Korinthos ⁽¹⁾ 11,461 20,572 79.5% Mystras ⁽¹⁾ 114,461 20,572 79.5% Other archaeological sites 14,463 17,286 119.5% Other archaeological sites 270,116 45,320 67.8% Other archaeological sites 270,116 45,320 67.8% Other archaeological sites 270,116 45,320 67.8% Other archaeological sites 270,116 1592,962 <t< td=""><td>Delphi</td><td>9,134</td><td>16,995</td><td>86.1%</td></t<>	Delphi	9,134	16,995	86.1%
Epidavros ⁽¹⁾ 34,971 50,892 45.5% The Acropolis of Mycenae & Atreus' Treasure 29,282 45,529 55.5% The Acropolis of Athens 206,507 385,378 86.6% Sounio 25,780 35,224 36.6% The Acropolis of Lindos 78,808 102,211 29.7% Royal Tombs of Vergina 9,768 17,433 79.0% Ancient Olympia 30,801 48,957 58.9% Knossos (Crete) 83,161 122,218 48.2% Phaistos (Crete) 11,068 12,888 16.4% Phaistos (Crete) 11,068 12,888 16.4% Mystras ⁽¹⁾ 11,461 20,572 79.5% Mystras ⁽¹⁾ 14,469 17,286 19.5% Delphi 27,016 45,320 67.8% Other archaeological sites 146,8525 648,118 38.3% II. VISITORS WHO PAID TICKET 2021 ⁽²⁾ 2022 Change 2022/2021 Total number of visitors who paid ticket (C+D) 1,006,952 1,592,962 <td>Other museums</td> <td>149,539</td> <td>219,363</td> <td>46.7%</td>	Other museums	149,539	219,363	46.7%
The Acropolis of Mycenae & Atreus' Treasure 29,282 45,529 55.5% The Acropolis of Athens 206,507 385,378 86.6% Sounio 25,780 35,224 36.6% The Acropolis of Lindos 78,808 100,211 29,7% Royal Tombs of Vergina 9,768 17,483 79.0% Ancient Olympia 30,801 48,957 58.9% Knossos (Crete) 83,161 123,218 48.2% Phaitos (Crete) 11,461 20,572 79.5% Mystras ⁽¹⁾ 11,461 20,572 79.5% Mystras ⁽¹⁾ 14,469 17,286 19.5% Delphi 27,016 45,320 67.8% Other archaeological sites 468,525 648,118 38.3% IL VISITORS WHO PAID TICKET 2021 ⁽²⁾ 2022 2021/2021 Total number of visitors who paid ticket (C+D) 1,006,952 1,592,962 58.2% C. Museums 233,315 397,955 70.6% D. Archaeological sites 173,637 1,195,007	B. Archaeological Sites (D+F)	1,031,617	1,553,076	50.5%
The Acropolis of Athens 206,507 385,378 86.6% Sounio 25,780 35,224 36.6% The Acropolis of Lindos 78,808 102,211 29,7% Royal Tombs of Vergina 9,768 17,483 79,0% Ancient Olympia 30,801 48,957 58.9% Knossos (Crete) 83,161 112,218 48.2% Phaistos (Crete) 11,068 12,888 16.4% Ancient Korinthos ⁽¹⁾ 11,461 20,572 79.5% Mystras ⁽¹²⁾ 14,469 17,286 19.5% Delphi 27,016 45,320 67.8% Other archaeological sites 468,525 648,118 38.3% I. VISITORS WHO PAID TICKET 2021 ⁽²⁾ 2022 ⁽²⁾ 2022/2021 Total number of visitors who paid ticket (C+D) 1,006,952 1,592,962 58.2% C. Museums 233,315 397,955 70.6% D. Archaeological sites 773,637 1,195,007 54.5% III. VISITORS WITH FREE ADMISSION TICKETS 2021 ⁽²⁾	Epidavros ⁽¹⁾	34,971	50,892	45.5%
Sounio 25,780 35,224 36.6% The Acropolis of Lindos 78,808 102,211 29.7% Royal Tombs of Vergina 9,768 17,433 79.0% Ancient Olympia 30,801 48,957 58.9% Knossos (Crete) 83,161 123,218 48.2957 Phaistos (Crete) 11,068 12,888 16.4% Ancient Korinthos ⁽¹⁾ 11,461 20,572 79.5% Mystras ⁽¹⁾ 11,461 20,572 79.5% Mystras ⁽¹⁾ 11,461 20,572 79.5% Mystras ⁽¹⁾ 14,469 17,286 19.5% Delphi 27,016 45,320 67.8% Other archaeological sites 468,525 648,118 38.3% IV. VISITORS WHO PAID TICKET 2021 ⁽²⁾ 2022 Change 2022/2021 Total number of visitors who paid ticket (C+D) 10,069,522 1,592,962 58.2% C. Museums 233,315 397,955 70.6% D. Archaeological sites 773,637 1,195,007 54.5% <td>The Acropolis of Mycenae & Atreus' Treasure</td> <td>29,282</td> <td>45,529</td> <td>55.5%</td>	The Acropolis of Mycenae & Atreus' Treasure	29,282	45,529	55.5%
The Acropolis of Lindos 78,808 102,211 29.7% Royal Tombs of Vergina 9,768 17,483 79.0% Ancient Olympia 30,801 48,957 58.9% Knossos (Crete) 83,161 123,218 48.2% Phaistos (Crete) 11,068 12,888 16.4% Ancient Korinthos ⁽¹⁾ 11,461 20,572 79.5% Mystras ⁽¹⁾ 14,469 17,286 19.5% Delphi 27,016 45,320 67.8% Other archaeological sites 468,525 648,118 38.3% IL VISITORS WHO PAID TICKET 2021 ⁽²⁾ 2022 2022/2021 Total number of visitors who paid ticket (C+D) 1,006,952 1,592,962 58.2% C. Museums 233,315 397,955 70.6% D. Archaeological sites 773,637 1,195,007 54.5% III. VISITORS WITH FREE ADMISSION TICKETS 2021 ⁽²⁾ 2022 2022/2021 Total number of visitors with free admission ticket (E+F) 369,747 530,230 43.4% F. Museums<	The Acropolis of Athens	206,507	385,378	86.6%
Royal Tombs of Vergina 9,768 17,433 79.0% Ancient Olympia 30,801 48,957 58.9% Knossos (Crete) 83,161 123,218 48.2% Phaistos (Crete) 11,068 12,888 16.4% Ancient Korinthos ⁽¹⁾ 11,461 20,572 79.5% Mystras ⁽¹⁾ 14,469 17,286 19.5% Delphi 27,016 45,320 67.8% Other archaeological sites 468,525 648,118 38.3% IJ. VISITORS WHO PAID TICKET 2021 ⁽²⁾ 2022 Change 2022/2021 Total number of visitors who paid ticket (C+D) 1,006,952 1,592,962 58.2% C. Museums 233,315 397,955 70.6% D. Archaeological sites 773,637 1,195.007 54.5% III. VISITORS WITH FREE ADMISSION TICKETS 2021 ⁽²⁾ 2022 Change 2022/2021 Total number of visitors with free admission ticket (E+F) 369,747 530,230 43.4% E. Museums 111,767 172,161 54.0% F. Archa	Sounio	25,780	35,224	36.6%
Ancient Olympia 30,801 48,957 58.9% Knossos (Crete) 83,161 123,218 48.2% Phaistos (Crete) 11,068 12,888 16.4% Ancient Korinthos ⁽¹⁾ 11,461 20,572 79.5% Mystras ⁽¹⁾ 14,469 17,286 19.5% Delphi 27,016 45,320 67.8% Other archaeological sites 468,525 648,118 38.3% II. VISITORS WHO PAID TICKET 2021 ⁽²⁾ 2022 Change 2022/2021 Total number of visitors who paid ticket (C+D) 1,006,952 1,592,962 58.2% C. Museums 273,315 397,955 70.6% D. Archaeological sites 773,637 1,195,007 54.5% III. VISITORS WITH FREE ADMISSION TICKETS 2021 ⁽²⁾ 2022 Change 2022/2021 Total number of visitors with free admission ticket (E+F) 369,747 530,230 43.4% E. Museums 111,767 172,161 54.0% F. Archaeological sites 257,980 358,069 38.8% IV. RECEIPTS (euros) 2021 ⁽²⁾ 2022 Change 2022/2021	The Acropolis of Lindos	78,808	102,211	29.7%
Knossos (Crete) 83,161 123,218 48.2% Phaistos (Crete) 11,068 12,888 16.4% Ancient Korinthos ⁽¹⁾ 11,461 20,572 79.5% Mystras ⁽¹⁾ 11,469 17,286 19.5% Delphi 27,016 45,320 67.8% Other archaeological sites 468,525 648,118 38.3% II. VISITORS WHO PAID TICKET 2021 ⁽²⁾ 2022 2022 2021	Royal Tombs of Vergina	9,768	17,483	79.0%
Phaistos (Crete) 11,068 12,888 16.4% Ancient Korinthos ⁽¹⁾ 11,461 20,572 79.5% Mystras ⁽¹⁾ 11,469 17,286 19.5% Delphi 27,016 45,320 67.8% Other archaeological sites 468,525 648,118 38.3% II. VISITORS WHO PAID TICKET 2021 ⁽²⁾ 2022 Change 2022/021 Total number of visitors who paid ticket (C+D) 1,006,952 1,592,962 58.2% C. Museums 233,315 397,955 70.6% D. Archaeological sites 773,637 1,195,007 54.5% III. VISITORS WITH FREE ADMISSION TICKETS 2021 ⁽²⁾ 2022 Change 2022/2021 Total number of visitors with free admission ticket (E+F) 369,747 530,230 43.4% E. Museums 111,767 172,161 54.0% F. Archaeological sites 257,980 358,069 38.8% IV. RECEIPTS (euros) 2021 ⁽²⁾ 2022 Change 2022/2021 Total number of visitors with free admission ticket (E+F) 369,747 530,230 <td>Ancient Olympia</td> <td>30,801</td> <td>48,957</td> <td>58.9%</td>	Ancient Olympia	30,801	48,957	58.9%
Ancient Korinthos ⁽¹⁾ 11,461 20,572 79.5% Mystras ⁽¹⁾ 14,469 17,286 19.5% Delphi 27,016 45,320 67.8% Other archaeological sites 468,525 648,118 38.3% II. VISITORS WHO PAID TICKET 2021 ⁽²⁾ 2022 Change 2022/2021 Total number of visitors who paid ticket (C+D) 1,006,952 1,592,962 58.2% C. Museums 233,315 397,955 70.6% D. Archaeological sites 773,637 1,195,007 54.5% III. VISITORS WITH FREE ADMISSION TICKETS 2021 ⁽²⁾ 2022 2022/2021 Total number of visitors with free admission ticket (E+F) 369,747 530,230 43.4% E. Museums 111,767 172,161 54.0% F. Archaeological sites 257,980 358,069 38.8% IV. RECEIPTS (euros) 2021 ⁽²⁾ 2022 Change 2022/2021 Total Receipts (G+H) 10,887,345 18,201,894 67.2% G. Museums 1,898,503 3,351,011 76.5%	Knossos (Crete)	83,161	123,218	48.2%
Mystras ⁽¹⁾ 14,469 17,286 19.5% Delphi 27,016 45,320 67.8% Other archaeological sites 468,525 648,118 38.3% II. VISITORS WHO PAID TICKET 2021 ⁽²⁾ 2022 Change 2022/2021 Total number of visitors who paid ticket (C+D) 1,006,952 1,592,962 58.2% C. Museums 233,315 397,955 70.6% D. Archaeological sites 773,637 1,195,007 54.5% III. VISITORS WITH FREE ADMISSION TICKETS 2021 ⁽²⁾ 2022 Change 2022/2021 Total number of visitors with free admission ticket (E+F) 369,747 530,230 43.4% E. Museums 111,767 172,161 54.0% F. Archaeological sites 257,980 358,069 38.8% IV. RECEIPTS (euros) 2021 ⁽²⁾ 2022 Change 2022/2021 Total Receipts (G+H) 10,887,345 18,201,894 67.2% G. Museums 1,898,503 3,351,011 76.5%	Phaistos (Crete)	11,068	12,888	16.4%
Delphi 27,016 45,320 67.8% Other archaeological sites 468,525 648,118 38.3% II. VISITORS WHO PAID TICKET 2021 20 Change 2022/2021 Total number of visitors who paid ticket (C+D) 1,006,952 1,592,962 58.2% C. Museums 233,315 397,955 70.6% D. Archaeological sites 773,637 1,195,007 54.5% III. VISITORS WITH FREE ADMISSION TICKETS 2021 ^[2] 2022 Change 2022/2021 Total number of visitors with free admission ticket (E+F) 369,747 530,230 43.4% E. Museums 111,767 172,161 54.0% F. Archaeological sites 257,980 358,069 38.8% IV. RECEIPTS (euros) 2021 ^[2] 2022 Change 2022/2021 Total Receipts (G+H) 10,887,345 18,201,894 67.2% G. Museums 1,898,503 3,351,011 76.5%	Ancient Korinthos ⁽¹⁾	11,461	20,572	79.5%
Other archaeological sites 468,525 648,118 38.3% II. VISITORS WHO PAID TICKET 2021 ⁽²⁾ 2022 Change 2022/2021 Total number of visitors who paid ticket (C+D) 1,006,952 1,592,962 58.2% C. Museums 233,315 397,955 70.6% D. Archaeological sites 773,637 1,195,007 54.5% III. VISITORS WITH FREE ADMISSION TICKETS 2021 ⁽²⁾ 2022 Change 2022/2021 Total number of visitors with free admission ticket (E+F) 369,747 530,230 43.4% E. Museums 111,767 172,161 54.0% F. Archaeological sites 257,980 358,069 38.8% IV. RECEIPTS (euros) 2021 ⁽²⁾ 2022 Change 2022/2021 Total Receipts (G+H) 10,887,345 18,201,894 67.2% G. Museums 1,898,503 3,351,011 76.5%	Mystras ⁽¹⁾	14,469	17,286	19.5%
II. VISITORS WHO PAID TICKET Change 2022/2021 I. VISITORS WHO PAID TICKET 2021 ^[2] 2022 Change 2022/2021 Total number of visitors who paid ticket (C+D) 1,006,952 1,592,962 58.2% C. Museums 233,315 397,955 70.6% D. Archaeological sites 773,637 1,195,007 54.5% III. VISITORS WITH FREE ADMISSION TICKETS 773,637 1,195,007 54.5% Total number of visitors with free admission ticket (E+F) 369,747 530,230 43.4% E. Museums 111,767 172,161 54.0% F. Archaeological sites 257,980 358,069 38.8% IV. RECEIPTS (euros) 2021 ^[2] 2022 Change 2022/2021 Total Receipts (G+H) 10,887,345 18,201,894 67.2% G. Museums 1,898,503 3,351,011 76.5%	Delphi	27,016	45,320	67.8%
2021 ⁽²⁾ 2022 Change 2022/2021 Total number of visitors who paid ticket (C+D) 1,006,952 1,592,962 58.2% C. Museums 233,315 397,955 70.6% D. Archaeological sites 773,637 1,195,007 54.5% III. VISITORS WITH FREE ADMISSION TICKETS 2021 ⁽²⁾ 2022 2021 Total number of visitors with free admission ticket (E+F) 369,747 530,230 43.4% E. Museums 111,767 172,161 54.0% F. Archaeological sites 257,980 358,069 38.8% IV. RECEIPTS (euros) 2021 ⁽²⁾ 2022 Change 2022/2021 Total Receipts (G+H) 10,887,345 18,201,894 67.2% G. Museums 1,898,503 3,351,011 76.5%	Other archaeological sites	468,525	648,118	38.3%
2021 (*) 2022 2022/2021 Total number of visitors who paid ticket (C+D) 1,006,952 1,592,962 58.2% C. Museums 233,315 397,955 70.6% D. Archaeological sites 773,637 1,195,007 54.5% III. VISITORS WITH FREE ADMISSION TICKETS 2021 (2) 2022 Change 2022/2021 Total number of visitors with free admission ticket (E+F) 369,747 530,230 43.4% E. Museums 111,767 172,161 54.0% F. Archaeological sites 257,980 358,069 38.8% IV. RECEIPTS (euros) 2021 (2) 2022 Change 2022/2021 Total Receipts (G+H) 10,887,345 18,201,894 67.2% G. Museums 1,898,503 3,351,011 76.5%	II. VISITORS WHO PAID TICKET			
C. Museums 233,315 397,955 70.6% D. Archaeological sites 773,637 1,195,007 54.5% III. VISITORS WITH FREE ADMISSION TICKETS 2021 ⁽²⁾ 2022 Change 2022/2021 Total number of visitors with free admission ticket (E+F) 369,747 530,230 43.4% E. Museums 111,767 172,161 54.0% F. Archaeological sites 257,980 358,069 38.8% IV. RECEIPTS (euros) 2021 ⁽²⁾ 2022 Change 2022/2021 Total Receipts (G+H) 10,887,345 18,201,894 67.2% G. Museums 1,898,503 3,351,011 76.5%		2021 ⁽²⁾	2022	-
D. Archaeological sites 773,637 1,195,007 54.5% III. VISITORS WITH FREE ADMISSION TICKETS 2021 (2) 2022 Change 2022/2021 Total number of visitors with free admission ticket (E+F) 369,747 530,230 43.4% E. Museums 111,767 172,161 54.0% F. Archaeological sites 257,980 358,069 38.8% IV. RECEIPTS (euros) 2021 (2) 2022 Change 2022/2021 Total Receipts (G+H) 10,887,345 18,201,894 67.2% G. Museums 1,898,503 3,351,011 76.5%	Total number of visitors who paid ticket (C+D)	1,006,952	1,592,962	58.2%
III. VISITORS WITH FREE ADMISSION TICKETS 2021 2022 2023 358,050 352,050 352,050 352,050 352,050 352,050 352,	C. Museums	233,315	397,955	70.6%
2021 (2)2022Change 2022/2021Total number of visitors with free admission ticket (E+F)369,747530,23043.4%E. Museums111,767172,16154.0%F. Archaeological sites257,980358,06938.8%IV. RECEIPTS (euros)2021 (2)2022Change 2022/2021Total Receipts (G+H)10,887,34518,201,89467.2%G. Museums1,898,5033,351,01176.5%	D. Archaeological sites	773,637	1,195,007	54.5%
Z021 ⁽¹⁾ Z022 2022/2021 Total number of visitors with free admission ticket (E+F) 369,747 530,230 43.4% E. Museums 111,767 172,161 54.0% F. Archaeological sites 257,980 358,069 38.8% IV. RECEIPTS (euros) 20221 ⁽²⁾ 2022 Change 2022/2021 Total Receipts (G+H) 10,887,345 18,201,894 67.2% G. Museums 1,898,503 3,351,011 76.5%	III. VISITORS WITH FREE ADMISSION TICKETS			
E. Museums 111,767 172,161 54.0% F. Archaeological sites 257,980 358,069 38.8% IV. RECEIPTS (euros) 2021 (2) 2022 Change 2022/2021 Total Receipts (G+H) 10,887,345 18,201,894 67.2% G. Museums 1,898,503 3,351,011 76.5%		2021 ⁽²⁾	2022	-
F. Archaeological sites 257,980 358,069 38.8% IV. RECEIPTS (euros) Change 2021 ⁽²⁾ 2021 ⁽²⁾ 2022 Change 2022/2021 Total Receipts (G+H) 10,887,345 18,201,894 67.2% G. Museums 1,898,503 3,351,011 76.5%	Total number of visitors with free admission ticket (E+F)	369,747	530,230	43.4%
IV. RECEIPTS (euros) 2021 (2) 2022 Change 2022/2021 Total Receipts (G+H) 10,887,345 18,201,894 67.2% G. Museums 1,898,503 3,351,011 76.5%	E. Museums	111,767	172,161	54.0%
2021 (2) 2022 Change 2022/2021 Total Receipts (G+H) 10,887,345 18,201,894 67.2% G. Museums 1,898,503 3,351,011 76.5%	F. Archaeological sites	257,980	358,069	38.8%
Z021 (c) Z022 2022/2021 Total Receipts (G+H) 10,887,345 18,201,894 67.2% G. Museums 1,898,503 3,351,011 76.5%	IV. RECEIPTS (euros)			
G. Museums 1,898,503 3,351,011 76.5%		2021 ⁽²⁾	2022	-
G. Museums 1,898,503 3,351,011 76.5%	Total Receipts (G+H)	10,887,345	18,201,894	67.2%
				76.5%
	H. Archaeological sites	8,988,842	14,850,883	65.2%

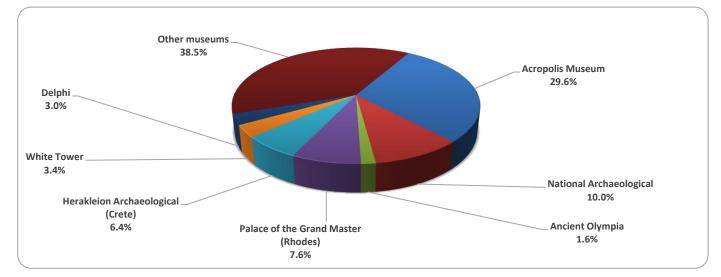
 $\ensuremath{^{(1)}}$ Flat rate ticket, valid both for the museum and the archaeological site.

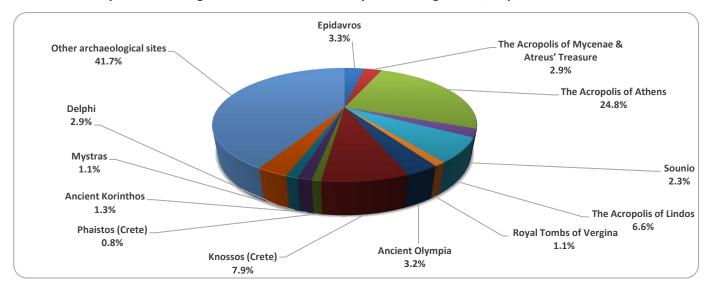
The following graphs depict the evolution of the receipts of Museums and Archaeological Sites (Graph 2), as well as the number of visitors by Museum (Graph 3) and by Archaeological Site (Graph 4).



Graph 2: Receipts from Museums and Archaeological Sites (January 2017 – September 2022) (in thousand euro)

Graph 3: Percentage distribution of visitors by Museum, September 2022





Graph 4: Percentage distribution of visitors by Archaeological site, September 2022

TABLE 2: VISITORS OF MUSEUMS AND ARCHAEOLOGICAL SITES - TOTAL RECEIPTS(2020, 2021, JANUARY- SEPTEMBER 2021, 2022)

I. VISITORS					
Neuronana and Austropolatical sites	2020 ⁽²⁾	2021 ⁽²⁾	JANUARY -SEPTEMBER		change
Museums and Archaeological sites			2021 ⁽²⁾	2022	2022/2021
Total number of visitors (A+B)	3,772,828	7,357,026	5,334,078	12,537,171	135.0%
A. Museums (C+E)	1,100,904	2,047,481	1,416,115	3,656,630	158.2%
Acropolis Museum	325,969	547,908	369,519	1,122,596	203.8%
National Archaeological	98,175	189,208	124,063	356,098	187.0%
Ancient Olympia	21,956	34,367	23,627	70,595	198.8%
Palace of the Grand Master (Rhodes)	54,572	142,530	109,090	222,274	103.8%
Herakleion Archaeological (Crete)	63,027	127,574	96,063	201,792	110.1%
White Tower	62,007	77,983	51,651	142,347	175.6%
Delphi	41,984	58,102	37,818	114,747	203.4%
Other museums	433,214	869,809	604,284	1,426,181	136.0%
B. Archaeological Sites (D+F)	2,671,924	5,309,545	3,917,963	8,880,541	126.7%
Epidavros ⁽¹⁾	103,532	182,118	136,081	316,854	132.8%
The Acropolis of Mycenae & Atreus' Treasure	78,839	156,227	110,952	294,844	165.7%
The Acropolis of Athens	620,132	1,219,717	840,584	2,378,305	182.9%
Sounio	100,319	171,348	123,014	248,013	101.6%
The Acropolis of Lindos	156,462	349,418	276,477	513,753	85.8%
Royal Tombs of Vergina	37,586	56,790	39,186	122,780	213.3%
Ancient Olympia	64,759	143,549	106,375	271,094	154.8%
Knossos (Crete)	175,927	445,160	343,407	699,139	103.6%
Phaistos (Crete)	31,885	48,599	36,967	60,910	64.8%
Ancient Korinthos ⁽¹⁾	31,981	59,271	39,313	115,983	195.0%
Mystras ⁽¹⁾	36,352	78,762	59,239	115,749	95.4%
Delphi	75,983	146,061	100,225	260,175	159.6%
Other archaeological sites	1,158,167	2,252,525	1,706,143	3,482,942	104.1%
II. VISITORS WHO PAID TICKET					
	2020 ⁽²⁾	2021 ⁽²⁾	JANUARY -SEPTEMBER		change
		2021	2021 ⁽²⁾	2022	2022/2021
Total number of visitors who paid ticket (C+D)	2,268,397	5,090,418	3,757,386	8,826,897	134.9%
C. Museums	605,426	1,289,896	919,040	2,334,031	154.0%
D. Archaeological sites	1,662,971	3,800,522	2,838,346	6,492,866	128.8%
III. VISITORS WITH FREE ADMISSION TICKETS					
	2020 ⁽²⁾	2020 ⁽²⁾ 2021 ⁽²⁾	JANUARY -SEPTEMBER		change
	2020	2021	2021 ⁽²⁾	2022	2022/2021
Total number of visitors with free admission ticket (E+F)	1,504,431	2,266,608	1,576,692	3,710,274	135.3%
E. Museums	495,478	757,585	497,075	1,322,599	166.1%
F. Archaeological sites	1,008,953	1,509,023	1,079,617	2,387,675	121.2%
IV. RECEIPTS (euros)					
2020 ⁽²⁾ 2 (2021 ⁽²⁾		SEPTEMBER	change
			2021 ⁽²⁾	2022	2022/2021
Total Receipts (G+H)	21,176,036	54,735,194	41,772,179	100,535,976	140.7%
G. Museums	4,047,401	10,385,644	7,743,435	19,092,517	146.6%
H. Archaeological sites	17,128,635	44,349,550	34,028,744	81,443,459	139.3%

⁽¹⁾ Flat rate ticket, valid both for the museum and the archaeological site.

⁽²⁾ The operation of Museums was suspended from March 14th until June 16th 2020 and again gradually from November 1st 2020 until May 13th 2021. The operation of Archaeological Sites was suspended from March 14th until May 17th 2020 and from November 7th 2020 until March 21st 2021, in the framework of the preventative measures against the Covid-19 pandemic.

EXPLANATORY NOTES

Survey on Museums and Archaeological Sites Attendance	The Survey on Museums and Archaeological Sites Attendance has been producing results since 1970. The survey collects data from the Hellenic Organization of Cultural Resources Development (HOCRED), supervised by the Ministry of Culture and Sports, on the number of visitors and the receipts from the tickets sold in the Museums and Archaeological sites of the country. The corresponding data for the Acropolis Museum is available from December 2009 onwards.
Legal Framework	The survey is conducted since 1970 on a regular basis and it produces results on a monthly and yearly basis, in compliance with the Joint Ministerial Decision 15189/B379/73.
Reference Period	1/9/2022 - 30/9/2022
Methodology and Definitions	The survey is conducted on a monthly basis from data mainly collected from the Hellenic Organization of Cultural Resources Development (HOCRED), supervised by the Ministry of Culture and Sports, on the number of visitors and the receipts from the tickets sold in the Museums and Archaeological sites of the Country. ELSTAT tabulates and presents the data for the whole of the Country, by month and by year.
	Number of flat rate tickets:
	From April 1999 onwards, in some museums and the nearby archaeological sites, in addition to the ordinary ticket, a new "flat rate ticket" was established, which is valid for both the museum and the nearby archaeological site. The total number of these flat rate tickets for September 2022 was 136,328
References	More information on the Survey on Museums and Archaeological Sites Attendance and detailed time series are available on: <u>http://www.statistics.gr/en/statistics/-/publication/SCI21/-</u>