

Piraeus, September 9, 2020

## **PRESS RELEASE**

### **ISSUING OF MOTOR VEHICLE LICENSES: AUGUST 2020**

The Hellenic Statistical Authority announces that in August 2020, 13,257 road motor cars (both new and used from abroad) were put into circulation for the first time, recording a 23.6% decrease compared with the corresponding month of 2019 when the number of road motor cars was 17,350. In August 2019, a 20.2% increase had been observed in comparison with the corresponding month of 2018 (Table 1, Graphs 1,2,3,5). A total number of 7,370 new cars were put into circulation in August 2020 compared with 10,407 in August 2019, recording a 29.2% decrease.

The new motorcycles over 50cc (both new and used from abroad) that were put into circulation for the first time in August 2020 amounted to 3,127, against 3,497 in 2019, thus recording a 10.6% decrease. In August 2019, a 12.4% increase had been observed in comparison with the corresponding month of 2018 (Table 1, Graph 4). Out of the above motorcycles 2,892 were new, while the corresponding figure in August 2019 was 3,190, recording a 9.3% decrease.

During the period January - August 2020, 111,649 road motor cars (both new and used from abroad) were put into circulation for the first time, representing a decrease of 29.4% compared to the corresponding period of 2019 when the number of road motor cars was 158,038. During the period January - August 2019 an increase of 12.0% had been observed in comparison with the corresponding period of 2018 (Table 3, Graphs 6,7). Out of the above number of road motor cars that were put into circulation, from January to August 2020, 57,118 were new, while the corresponding number during the respective period of 2019 was 92,863, recording a decrease of 38.5%.

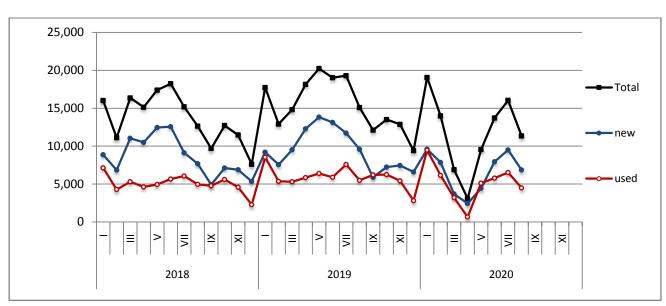
During the period January - August 2020 the circulation of new motorcycles over 50cc (both new and used from abroad) amounted to 25,906 against 30,488 in 2019, thus representing a 15.0% decrease. An increase of 11.3% had been observed during the period January - August 2019 in comparison with the corresponding period of 2018 (Table 3, Graphs 6,7). A total number of 23,785 new motorcycles were put into circulation, from January to August 2020, compared with 27,807 during the corresponding period of 2019, recording a 14.5% decrease.

Information on methodological issues: Sectoral Statistics Division Transport Statistics Section Pota Tzortzi, Konstantinos Menexes Tel: +30 213 135 2187, +30 213 135 3055 Fax: +30 213 135 2757 e-mail: p.tzortzi@statistics.gr, k.menexes@statistics.gr Information for data provision: Tel: +30 213 135 2022 e-mail: data.dissem@statistics.gr

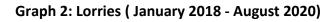
	Table	1. Road m	notor vehic	cles, both	new and	used, put i	into circula	ation for th	ne first tim	e in Gree	ece: Augus	t 2018 - 20	20		
					August							Chan	ge (%)		
		2018			2019			2020			2019/2018			2020/2019	
Category of Road Motor Vehicles	Total	New	Used	Total	New	Used	Total	New	Used	Total	New	Used	Total	New	Used
						G	reece, total								
Road Motor Vehicles,total	17,546	11,005	6,541	20,847	13,597	7,250	16,384	10,262	6,122	18.8%	23.6%	10.8%	-21.4%	-24.5%	-15.6%
1. Road motor cars	14,434	8,171	6,263	17,350	10,407	6,943	13,257	7,370	5,887	20.2%	27.4%	10.9%	-23.6%	-29.2%	-15.2%
Passenger Cars	12,636	7,681	4,955	15,087	9,592	5,495	11,349	6,851	4,498	19.4%	24.9%	10.9%	-24.8%	-28.6%	-18.1%
Buses	99	17	82	73	6	67	99	15	84	-26.3%	-64.7%	-18.3%	35.6%	150.0%	25.4%
Lorries	1,699	473	1,226	2,190	809	1,381	1,809	504	1,305	28.9%	71.0%	12.6%	-17.4%	-37.7%	-5.5%
2. Motorcycles > 50 cc	3,112	2,834	278	3,497	3,190	307	3,127	2,892	235	12.4%	12.6%	10.4%	-10.6%	-9.3%	-23.5%
						Prefe	cture of Atti	ca							
Road Motor Vehicles,total	8,132	6,096	2,036	10,222	8,142	2,080	7,784	5,986	1,798	25.7%	33.6%	2.2%	-23.9%	-26.5%	-13.6%
1. Road motor cars	7,100	5,096	2,004	9,018	7,000	2,018	6,559	4,802	1,757	27.0%	37.4%	0.7%	-27.3%	-31.4%	-12.9%
Passenger Cars	6,623	4,871	1,752	8,189	6,451	1,738	5,984	4,506	1,478	23.6%	32.4%	-0.8%	-26.9%	-30.2%	-15.0%
Buses	36	1	35	22	2	20	32	3	29	-38.9%	100.0%	-42.9%	45.5%	50.0%	45.0%
Lorries	441	224	217	807	547	260	543	293	250	83.0%	144.2%	19.8%	-32.7%	-46.4%	-3.8%
2. Motorcycles > 50 cc	1,032	1,000	32	1,204	1,142	62	1,225	1,184	41	16.7%	14.2%	93.8%	1.7%	3.7%	-33.9%

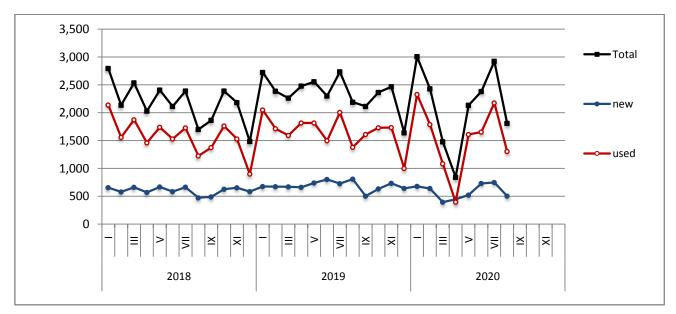
### Table 2. Road motor vehicles, both new and used, put into circulation for the first time in Greece: September 2018 - August 2020

								Change (%)		
Category of Road Motor Vehicles	Average	Sep. 2018 - /	Aug. 2019	Average	e Sep. 2019 -	Aug. 2020	Average Sep. 2019 - Aug. 2020 / Average Sep. 2018 - Aug. 2019			
	Total	New	Used	Total	New	Used	Total	New	Used	
Greece, total										
Road Motor Vehicles,total	20,641	12,988	7,653	17,145	10,084	7,061	-16.9%	-22.4%	-7.7%	
1. Road motor cars	17,317	9,962	7,355	14,047	7,243	6,804	-18.9%	-27.3%	-7.5%	
Passenger Cars	14,893	9,257	5,636	11,797	6,622	5,175	-20.8%	-28.5%	-8.2%	
Buses	129	30	99	117	23	94	-9.2%	-22.9%	-5.1%	
Lorries	2,296	676	1,620	2,133	598	1,535	-7.1%	-11.5%	-5.2%	
2. Motorcycles > 50 cc	3,324	3,026	298	3,098	2,841	257	-6.8%	-6.1%	-13.8%	

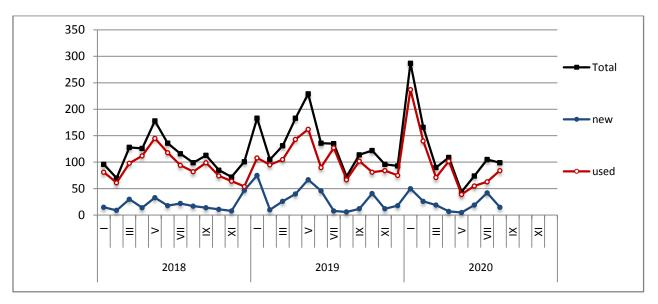


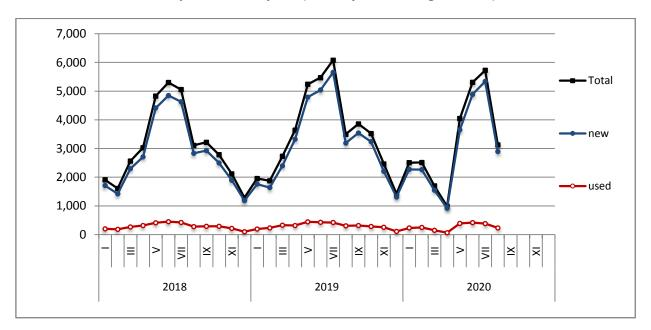
Graph 1: Passenger Cars (January 2018 – August 2020)











Graph 4: Motorcycles (January 2018 – August 2020)

## Graph 5: New Registrations of Motor Vehicles (August 2020)

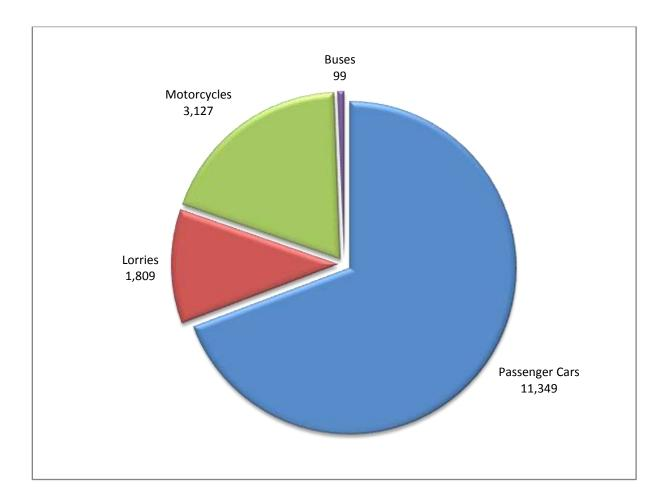
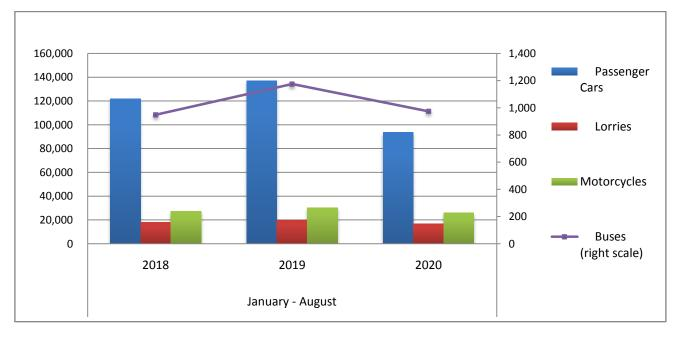


Table 3. Ro	Table 3. Road motor vehicles, both new and used, put into circulation for the first time in Greece: January - August, years 2018 till 2020														
				Jar	nuary - Augu	ıst						Chang	ge (%)		
		2018			2019			2020		2	2019/2018	8		2020/2019	
Category of Road Motor Vehicles	Total	New	Used	Total	New	Used	Total	New	Used	Total	New	Used	Total	New	Used
						Greece	, total								
Road Motor Vehicles,total	168,477	108,950	59,527	188,526	120,670	67,856	137,555	80,903	56,652	11.9%	10.8%	14.0%	-27.0%	-33.0%	-16.5%
1. Road motor cars	141,076	84,083	56,993	158,038	92,863	65,175	111,649	57,118	54,531	12.0%	10.4%	14.4%	-29.4%	-38.5%	-16.3%
Passenger Cars	122,020	79,072	42,948	137,231	86,828	50,403	93,670	52,275	41,395	12.5%	9.8%	17.4%	-31.7%	-39.8%	-17.9%
Buses	949	158	791	1,175	278	897	974	183	791	23.8%	75.9%	13.4%	-17.1%	-34.2%	-11.8%
Lorries	18,107	4,853	13,254	19,632	5,757	13,875	17,005	4,660	12,345	8.4%	18.6%	4.7%	-13.4%	-19.1%	-11.0%
2. Motorcycles > 50 cc	27,401	24,867	2,534	30,488	27,807	2,681	25,906	23,785	2,121	11.3%	11.8%	5.8%	-15.0%	-14.5%	-20.9%
						Prefecture									
Road Motor Vehicles,total	85,226	66,103	19,123	95,096	73,603	21,493	66,827	48,715	18,112	11.6%	11.3%	12.4%	-29.7%	-33.8%	-15.7%
1. Road motor cars	74 204	55,492	18.712	82,169	61.223	20,946	54.541	36.919	17,622	10.7%	10.3%	11.9%	-33.6%	-39.7%	-15.9%
1. Road motor cars	74,204	55,49Z	18,/12	82,109	61,223	20,946	54,541	36,919	17,622	10.7%	10.3%	11.9%	-33.0%	-39.7%	-15.9%
Passenger Cars	68,683	52,961	15,722	75,766	58,094	17,672	48,795	34,208	14,587	10.3%	9.7%	12.4%	-35.6%	-41.1%	-17.5%
Buses	365	52,501	300	403	124	279	48,793	74	238	10.3%	90.8%	-7.0%	-33.0%	-41.1%	-17.3%
Lorries	5,156	2,466	2,690	6,000	3,005	2,995	5,434	2,637	2,797	16.4%	21.9%	11.3%	-22.0%	-12.2%	-6.6%
	5,100		2,000	2,000	2,000	_,555	5)101	2,007	_,,,,,	2011/0		_110/0	51170	/	0.070
2. Motorcycles > 50 cc	11,022	10,611	411	12,927	12,380	547	12,286	11,796	490	17.3%	16.7%	33.1%	-5.0%	-4.7%	-10.4%

Graph 6. New Motor Vehicles Circulation Licenses: January – August, years 2018 till 2020



Graph 7. New Registrations of Motor Vehicles: January - August 2020

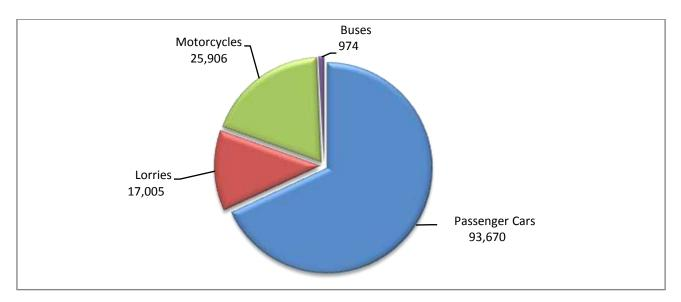


Table 4Sales of new and used passenger cars by make: August 2020 and January - August 2020

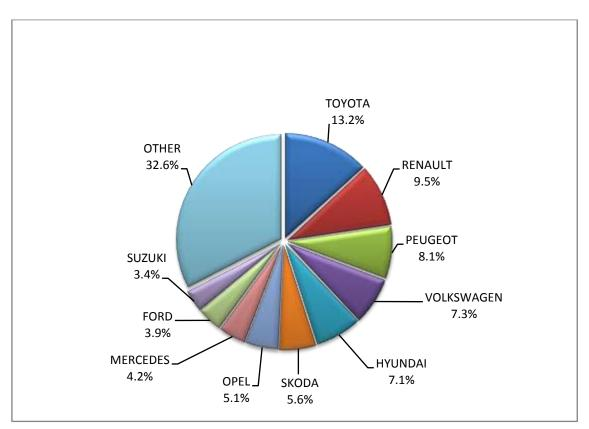
		Passenger cars					
Make	Augus		January - August				
	new	used	new	used			
ALFA LANCIA	-	-	-	1			
ALFA ROMEO	32	51	163	436			
ALPINA	-	-	100	-			
ASTON MARTIN	-	-	-	3			
AUDI	216	53	1,885	294			
AUSTIN	-	-	-	1			
BENTLEY	_	1	3	4			
BMW	208	104	2,068	534			
BMW, MINI	-	-		1			
BOLLORE	-	-	-	1			
CADILLAC	-	-	-	3			
CHEVROLET		58	2	609			
CHEVROLET, BUICK, PONTIAC, SUZUKI, DAEWOO, HOLTEN, GMC	-	-	-	1			
CHRYSLER		3		4			
CITROEN	122	155	1,464	1,512			
CITROEN / DS	122	135	969	5			
DACIA	129	38	909	267			
DALIA		33	925	374			
	-						
DETHLEFFS DFM	-	3	-	28			
	-	-	1	-			
DODGE	-	-	-	4			
DR MOTOR	-	-	-	3			
DS	15	-	182	2			
FERRARI	-	2	-	14			
FIAT	215	293	1,622	3,025			
FORD	269	332	1,636	3,099			
FORD WERKE AG/A.RIMOR S.p.A.	-	-	-	1			
GREAT WALL MOTO	-	-	-	2			
HONDA	55	84	278	845			
HUMER	-	1	-	1			
HYMER	-	-	-	1			
HYUNDAI	489	256	3,738	2,173			
IMPREZA	-	-	-	1			
INFINITI	-	-	-	1			
ISUZU	-	-	-	1			
JAGUAR	27	4	64	28			
JEEP	96	8	540	60			
KIA	215	60	1,691	712			
LADA	-	-	-	6			
LAMBORGHINI	-	1	-	3			
LANCIA	-	18	-	238			
LAND ROVER	37	29	184	169			
LEXUS	9	3	69	21			
LINCOLN CONTINENTAL	-	-	-	1			
LOTUS	-	-	-	1			
MASERATI	-	1	-	6			
MATRA	-	-	-	1			

# Table 4 (cont)Sales of new and used passenger cars by make: August 2020 and January - August 2020

		Passeng	er cars	
Make	Augus	1	January - A	August
	new	used	new	used
MAZDA	18	29	111	332
MERCEDES	288	171	2,079	1,258
MERCEDES <sup>1</sup>	1	-	5	-
MG	-	-	-	1
MINI	134	36	960	256
MITSUBISHI	60	63	330	648
MPM MOTORS	-	-	-	1
NISSAN	229	311	2,699	2,489
NISSAN <sup>1</sup>	-	-	1	-
OPEL	351	493	3,070	4,452
PEUGEOT	552	163	4,864	1,325
PEUGEOT <sup>2</sup>	1	-	2	-
PEUGEOT, CITROEN	-	-	5	-
PIAGGIO	-	-	-	1
PIPER	-	-	-	1
PONTIAC	-	-	-	1
PORSCHE	7	27	71	169
PSA AUTOMOBILES	-	-	24	-
RANGE ROVER	3	1	6	3
RENAULT	648	214	1,930	1,866
RIMOR, XGO, BLUCAMP, KENTUCKY CAMP, AHORN	-	-	1	-
ROLLS ROYCE	-	-	-	3
ROVER	-	-	-	1
SAAB	-	1	-	3
SEA / MOBILVETT	-	2	-	16
SEA S.P.A	-	-	-	1
SEAT	148	34	1,141	379
SKODA	383	60	2,094	709
SMART	1	127	12	1,410
SSANGYONG	-	-	-	1
SUBARU	2	4	24	42
SUZUKI	234	154	2,318	1,496
TALBOT	-	-	-	1
ТАТА	-	-	-	2
TESLA MOTORS	-	1	4	8
ΤΟΥΟΤΑ	904	802	7,498	8,176
TRIUMPH	-	-	-	1
TUSCAN	-	-	-	1
VINDICATOR	-	-	-	1
VOLKSWAGEN	499	200	4,626	1,767
VOLKSWAGEN <sup>1</sup>	1	-	1	1
VOLVO	109	13	914	76
TOTAL	6,851	4,498	52,275	41,395

1 : With 2nd/3rd stage manufacturer in Greece.

2 : With 2nd/3rd stage manufacturer abroad.



Graph 8. Sales of new passenger cars by make (August 2020)

Graph 9. Sales of new passenger cars by make (January - August 2020)

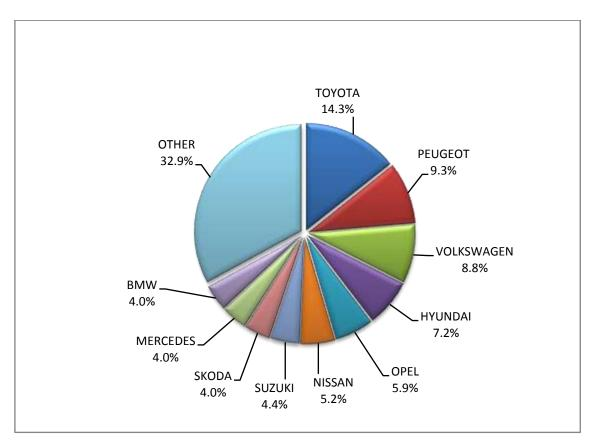


Table 5Sales of new and used lorries by make: August 2020 and January - August 2020

		Lorries						
Make	Aug	gust	January -	August				
	new	used	new	used				
ASTRA	-	-	-	1				
AUTO UNION	-	-	-	1				
BMW	-	-	-	2				
BREMACK	-	-	-	1				
CHEVROLET	-	-	-	4				
CHRYSLER	-	1	-	2				
CITROEN	24	32	366	348				
CITROEN <sup>1</sup>	8	-	8	-				
DACIA	4	6	147	34				
DAF	1	35	7	239				
DAF <sup>1</sup>	2		27	-				
DODGE	-	1	-	7				
FCA US LLC	-	-	-	2				
FIAT	75	153	604	1,428				
FIAT-IVECO	-	5	-	31				
FORD	106	152	813	1,429				
FORD <sup>1</sup>	-	-	29	2				
GOUPIL, MEGA, POLARIS, GEM	-	-	1	-				
GREAT WALL MOTOR	-	-	-	2				
HYUNDAI	-	6	-	43				
ISUZU	8	19	45	192				
ISUZU <sup>1</sup>	1	-	2	-				
IVECO	2	22	12	213				
IVECO <sup>1</sup>	2	_	69	3				
IVECO MAGIRUS	-	3	-	18				
JEEP	-	-		10				
			-					
KIA	-	-	-	14				
LAND ROVER	-	-	-	13				
LIAZ	-	-	-	1				
MAGIRUS	-	-	-	1				
MAN	-	61	17	495				
MAN <sup>1</sup>	-	-	34	1				
MAXUS , LDV	-	-	1	-				
MAZDA	-	23	2	189				
MERCEDES	35	278	240	2,673				
MERCEDES <sup>1</sup>	15		153	3				
MITSUBISHI	14	45	155	418				
MITSUBISHI <sup>1</sup>	4	-	55	1				
MITSUBISHI <sup>2</sup>			2	T				
	-	-		-				
MULTICAR	-	-	1	-				
NISSAN	20	78	323	724				
NISSAN <sup>1</sup>	1	-	3	-				
OAF	-	-	-	1				
OPEL	5	52	77	499				

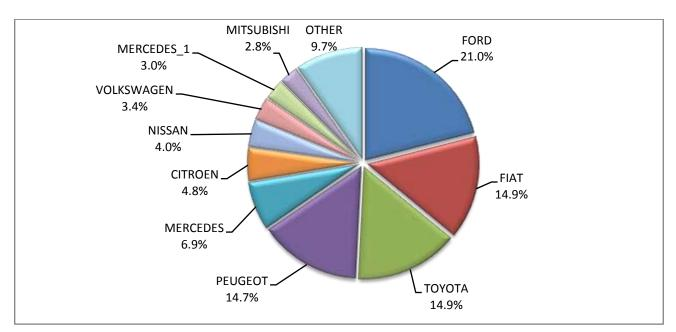
# Table 5 (cont)Sales of new and used lorries by make: August 2020 and January - August 2020

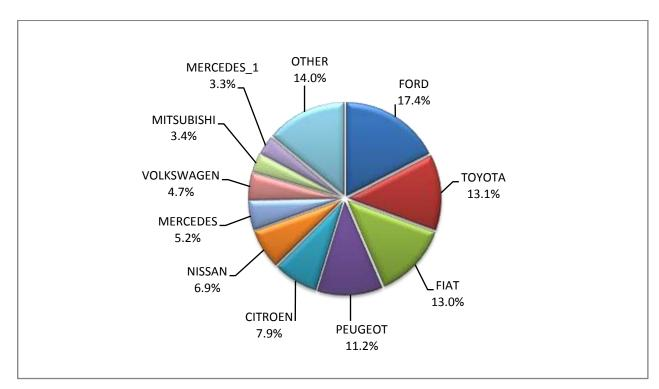
		Lorri	es	
Make	Augus	t	January	· - August
	new	used	new	used
PEUGEOT	74	27	524	360
PEUGEOT <sup>1</sup>	-	-	1	-
PFAU	-	-	-	5
PIAGGIO	3	1	44	24
PIAGGIO <sup>1</sup>	3	-	4	-
RAUSCH GMBH	-	-	-	1
RENAULT	1	58	12	624
ROSSI OLEODINAMICA S.R.L.	-	-	1	-
SCANIA	2	55	9	424
SCANIA <sup>1</sup>	-	-	6	1
SCHMITZ CARGOBULL	-	-	-	1
SEAT	-	2	-	12
SKODA	-	4	-	25
SSANGYONG	-	1	-	4
SUZUKI	-	-	-	1
ТАТА	-	-	-	6
ΤΟΥΟΤΑ	75	53	611	411
VOLKSWAGEN	17	45	218	627
VOLKSWAGEN <sup>1</sup>	-	-	4	-
VOLVO	2	87	29	782
VOLVO <sup>1</sup>	-	-	2	1
TOTAL	504	1,305	4,660	12,345

1 : With 2nd/3rd stage manufacturer in Greece.

2 : With 2nd/3rd stage manufacturer abroad.







Graph 11. Sales of new lorries by make (January - August 2020)

Table 6Sales of new and used buses by make: August 2020 and January - August 2020

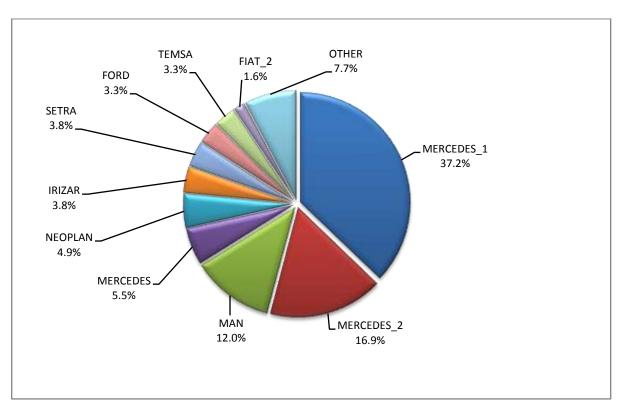
		Buses							
Ma	ake	Au	gust	January	- August				
		new	used	new	used				
BMW <sup>2</sup>		-	-	1	-				
BOVA		-	3	-	62				
DAF		-	-	-	2				
EVOBUS		-	1	-	13				
FIAT		-	-	-	2				
FIAT <sup>2</sup>		-	-	3	-				
FIAT IVECO		-	1	-	2				
FORD		-	2	6	11				
IRISBUS		-	-	-	3				
IRIZAR		3	-	7	-				
ISUZU		-	-	1	1				
IVECO		-	-	2	10				
KASSBOHRER		-	1	-	1				
MAN		3	4	22	76				
MAN/NEOPLAN		-	-	3	9				
MERCEDES		-	55	10	459				
MERCEDES <sup>1</sup>		3	1	68	3				
MERCEDES <sup>2</sup>		4	-	31	3				
NEOPLAN		1	1	9	22				
OTOKAR		-	-	1	2				
					11				

# Table 6 (cont)Sales of new and used buses by make: August 2020 and January - August 2020

	Buses					
Make	Au	gust	January	- August		
	new	used	new	used		
PEUGEOT	-	-	-	2		
RENAULT	-	1	-	2		
SCANIA	-	3	-	13		
SCANIA <sup>2</sup>	1	-	3	2		
SETRA	-	6	7	40		
TECNOBUS S.P.A.	-	-	2	-		
TEMSA	-	3	6	24		
UNVI	-	-	1	-		
VAN HOOL	-	-	-	4		
VOLKSWAGEN	-	-	-	8		
VOLKSWAGEN <sup>1</sup>	-	-	-	1		
VOLVO	-	-	-	7		
XIAMEN KING LONG	-	1	-	6		
YUTONG	-	1	-	1		
TOTAL	15	84	183	791		

1 : With 2nd/3rd stage manufacturer in Greece.

2 : With 2nd/3rd stage manufacturer abroad.



#### Graph 12. Sales of new buses by make (January - August 2020)

## Table 7

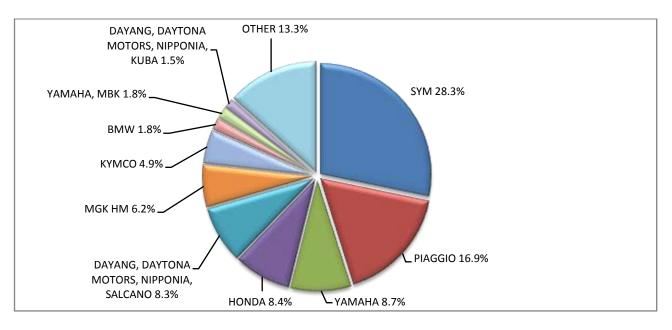
		Motorcyc	cles	
Make	August		January - /	August
	new	used	new	used
ADIVA	-	-	-	2
AGUSTA MV	-	-	-	1
APRILIA	_	6	19	43
APRILIA APRILIA, DERBI ,GILERA di Piaggio & C. S.p.A.	-	0	13	43
	-	-	T	-
AYO, HAOJIANG, ZHONGYU, THUMP, THUMPSTAR, KIDEN, ZONTES, Junak, SENKE, TANNY, TYAN, ROMET, ROMET MOTORS,	_	_	3	_
ROUTER			5	
BAJAJ	4	-	24	1
BAOTIAN, SUPERKING, WALTON, HONDA	-	1	1	2
BASHAN, AMGroup, AMGroup Bike, DON, IRBIS, WORKER BEAR,		-	±	2
Nomik ATV 2	2	-	7	-
BASHAN, AMGroup, AMGroup Bike, DON, RBIS, WORKER BEAR,				
Nomik ATV 2, APACHI, ISILDAR	3	-	9	-
BENELLI	22	1	209	1
BETA	7	1	47	3
BIG DOG	-	-	-	1
BMW	51	10	431	115
BOMBARDIER RECREATIONAL PRODUCTS ING (BRP)	_	_	8	-
BRIXTON	8	_	53	-
CAGIVA	0	-		1
CAN AM	-	_	-	1
	-	-	-	
CFMOTO	35	-	141	1
CFMOTO, GOES	17	-	47	1
CHONGQING BASHAN	-	-	-	1
DAELIM	-	-	10	3
DAYANG	-	-	1	-
DAYANG, DAYTONA MOTORS, NIPPONIA, KUBA	43	-	421	1
DAYANG, DAYTONA MOTORS, NIPPONIA, SALCANO	240	2	2,005	17
DAYANG, ECOCREMO, ECOOTER, ECOOTOR, AGM, ORCAL, SUMCO	1	-	2	-
DAYTONA	-	-	-	1
DERBI	-	1	-	1
DUCATI	7	3	101	37
EFUN, PULSE, ZAP	-	-	1	-
EFUN, ZAP	-	-	3	-
EVA, EMBUGGY, VINTAGE, EVANGEL	1	-	11	-
FANTIC MOTOR	-	-	2	1
FD MOTORS, FASPIDER	2	-	5	-
GARIA	-	-	2	-
GILERA	_	2		8
HANWAY, MASAI, JUNAK, Motorini, STMAX, ROMET, CLS, ROMET				0
MOTORS, GEMINI, RIVERO	1	-	7	-
HAOJIAN, ZONTES, TAYO, Sharpon, IFINO, KIDEN, ZHONGYU,	2		0	
CUBTOM, DIYUN, NAMIN, TIM DERVI, VUKA, THUMP, RIPPER	2	-	8	-
HARLEY DAVIDSON	12	6	60	74
HESHAN, GOUJI, NANLIAN, MOTORCYCLE INDUSTRY, ORCAL, AJS,			2	
HERALD MOTOR COMPANY, MACBOR, MOTOBI	-	-	2	-
HONDA	242	43	1,891	353
HORWIN	1	-	1	-

		Motorcy	cles	
Make	August			August
	new	used	-   33     -   5     2   -     1   32     -   -     -   6     -   22     -   10     -   11     -   11     -   11     -   11     -   11     -   11     -   11     -   11     -   11     -   11     -   11     -   11     -   11     -   11     -   11     -   11     -   13     -   13     -   13     -   13     -   1     -   1     -   1     -   1     -   1     -   1     -   1     -   1     -   1     -   1 </th <th>used</th>	used
HSUN, HISUN, APACHI, Mx, MASAI, HYTRACK, TRAPPER, PUMAREX, GEON, ASYAMOTOR, DAYTONA MOTORS, KRAL	1	-	33	1
HUONIAO, DH.HAOTIAN,MOTORINI, PEGASUS, MASH	1	-	5	-
HUSABERG	-	2	-	7
HUSQVARNA	10	1	32	7
HYOSUNG	-	-		2
HYOSUNG & S&T KANUNI	1	_	6	
IANYING, TYM, XINBEN, TEYIN, RIYA,ONGYUNDA, SANBEN, ALFA,	-		0	
Senzo, La Souris, TCB, KENTOYA	2	-	22	-
INDIAN MOTORCYCLE	-	-	16	1
ITALCAR	-	-	1	-
JIAJI, HUATIAN, FEILING, LINTEX, GOMAX, SOMOTO, TECHMOOVE, TAURIS	1	-	1	1
JIAJUE, JINDING, LANYING, DHS, MIROMOTO, ALPHAMOTO, SPRINT, QLINK, MAXON, RICH MOTORS, EUROCKA(CKA), PEDA	-	-	1	-
JIAJUE, JOYRACE, MAXON, GINEVA MOTO, MONDIAL, UGUR, DERRACE, VIARELLI, Berini, MAGPOWER, ROMET MOTORS	2	-	10	-
JIANSHE	-	-	2	-
JIAYUAN	5	-	17	-
JINLANG, ZUNDAPP, XHODNA, APGmoto, COLIBRI, RAZORY, VIARELLI, SUMCO, FLEX TECH, IVA, TNT moto	-	-	5	-
JINLING	-	-	-	1
KAWASAKI	18	3	138	51
KEEWAY	_	-		1
KEWET	-	-	-	1
KL	-	-	1	-
KTM	26	6		35
KWANG YANG	20	-	244	14
KYMCO	142		1 242	273
LAMBRETTA		25		
	1	-	5	1
	-	-	-	1
LIFAN, HONLEI, SKYGO, BISAN-LIFAN	-	-	1	-
LIGIER	-	-	-	1
Lingzhida, LINZDA, LINDN, LINYI, LONGMAO, NLIGHT	1	-		-
LINHAI, KUBA, ONLINE, LHY	1	-	3	3
LML	-	-	-	2
LONCIN, KUBA, RKS, ITALIKA, SUNRACE, SKY, MALAGUTI, SUPERBIKE, ROCKET, NOVELBAT, TIGERMOTO, GREEN	1	-	11	-
LONCIN, KUBA, RKS, ITALIKA, SUNRACE, SKY, MALAGUTI, SUPERBIKE, ROCKET, NOVELBAT, TIGERMOTO, GREEN, TRIDIAMOND	5	-	5	-
LONCIN, VOGE, KUBA, RKS, ITALIKA, SUNRACE, SKY, MALAGUTI, SUPERBIKE, ROCKET, NOVELBAT	1	-	14	-
LONGJIA, ITALJET, ORCAL, BEELINE	1	-	7	_
LONGJIA, ITALIET, ORCAL, BEELINE, ROMET MOTORS, GEMINI, LEXMOTO, JAHANRO, VGA, DAYTONA MOTORS	-	-	2	-
LONGJIA, lexmoto, Gemini, MH Motorcycles, MONDIAL, Jahanro, UM, ORCAL, VGA, NECO, ALFASCOOTERS, ROMET MOTORS	-	-	5	-


	Motorcycles							
Make	August	t	January -	August				
	new	used	new	used				
LONGJIA, ORCAL, TNT MOTOR, BEELINE, VGA, ITALJET, GEMINI, lexmoto, Jahanro, italo, NECO	6	-	58	-				
MALAGUTI	-	1	-	7				
МВК	-	1	9	17				
MELEX	-	-	2	-				
MG MOTO	1	-	25	-				
MGK HM	179	1	1,460	8				
MODENAS	-	-	-	2				
MONDIAL, PELPI INTERNATIONAL	-	-	8	-				
MONTESA	1	-	1	-				
MOTO GUZZI	1	-	23	1				
MOTO S.P.A	-	-	3	-				
MV AGUSTA	1	-	5	_				
NIU, NUUV	2	-	16	-				
NORTON	-	-	-	1				
NOUN ELECTRIC	_	-	1	-				
PEUGEOT	18	1	99	11				
PIAGGIO	489	29	4,239	268				
POLARIS	469		4,239					
QINGQI, CLEVELAND, CYCLEWERKS ACE, CLEVELAND ACE,	-	1	10	4				
CLEVELAND CYCLEWERKS ACE DELUXE	-	-	1	-				
QJ, QJIANG, KEEWAY, LEONE, KUBA, RKS, TELL, EMPIRE KEEWAY, BENELLI, VENGO	5	1	43	2				
QJ, QJIANG, KEEWAY, LEONE, RKS, BENELLI, EMPIRE KEEWAY, KUBA	25	-	260	3				
QJ, QJIANG, KEEWAY, LEONE, tell, KUBA, RKS, BENELLI, VENGO	2	-	28	-				
QUADRO VEHICLES	-	-	19	-				
QUADRO, QUADRO VEHICLES	-	-	20	-				
RENAULT	1	-	2	1				
RENLI	-	-	18	-				
RIYA, HONLING, YAMAKOYO, TIANYING, GOES, SANYOU, BM, FUN BIKE, WOTTA	-	-	1	-				
ROYAL ENFIELD	1	-	11	3				
Royalloy, Royal Alloy, RA, SCOMADI, VALENTINO, VALENTINO MOTORI	1	-	21	-				
SACHS	-	-	-	1				
SAHSUVAROGLU	_	-	_	1				
SAKURA, GOLDENLION, E.F.O., Fauro, Viverra, Nitrox, STRELLA City, Artisan	2	-	23	-				
SAN YANG	_	-	_	5				
SCUTUM, ETRIX, SILENCE	-	_	1	-				
SHANYANG, ATLAS PANTHER, YAMAZUKI MOTO, MOTORKING, Hirlee, XB	9	-	29	_				
SHARE'NGO, ZHIDOU			6					
SHARE NGO, ZHIDOO SHENGWO NEW ENERGY, YUKI	4	-	40	-				
SHERCO	4	-	-	-				
SHERCO SHINERAY, MONDIAL, DAYTONA MOTORS, WK, ROMET MOTORS,	-	-	1	4				
MASH, M1NSK, WK BIKES, DERRACE	-	-	1	-				

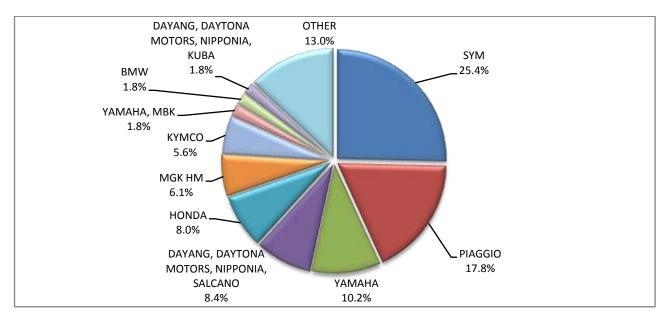
Make	Motorcycles			
	August		January - August	
	new	used	new	used
SKYTEAM, SACIN, CSR, METALCO, SOKUDO, BAZUKA, MINICO, MOTOSBASI, MOTOS BORDOY, SUMKO, ROXON, MONKEY BIKES	2	-	9	-
SKYTEAM, SACIN, METALCO, SOKUDO, BAZUKA, MINICO, MOTOS BORDOY, SUMCO, ROXON, CSR, MONKEY BIKES, FAZTEK	-	-	6	-
STANDARD MOTOR	-	-	-	1
SUZUKI	34	19	332	131
SWM	-	-	1	-
SYM	817	11	6,034	86
TAYO, HAOJIANG, ZHONGYU, THUMP, THUMPSTAR, KIDEN, ZONTES, Junak, SENKE, TANNY, TYAN, ROMET	15	-	193	1
TAYO, HAOJIANG, ZHONGYU, THUMP, THUMPSTAR, KIDEN, ZONTES, Junak, SENKE, TANNY, TYAN, ROMET, ROMET MOTORS, ROUTER	1	-	50	-
TAYO,HAOJIANG,ZHONGYU,THUMP,THUMPSTAR,KIDEN,ZONTES,J unak,SENKE,TANNY,TYAN,ROMET,ROMET MOTORS,ROUTER	1	-	15	-
TGB	-	-	-	3
TIANYING, RIYA, HONGYUNDA, TYM, HONLING	1	-	21	-
TIANYING, RIYA, HONGYUNDA, TYM, HONLING, TAMCO, ALISON, DMK MOTORS, WLIE, LEEWAY, WLXQ, AP Gmoto, ALFA	7	-	21	-
TIANYING, TYM, XINBEN, TEYIN, RIYA, HONGYUNDA, SANBEN, ALFA, Senzo, La Souris, TCB	2	-	6	-
TRIUMPH	11	1	92	9
URAL	1	-	1	-
VESPA GS 150	-	-	-	1
VMOTO-SOCO, E-MAX, VMOTO, SUPER SOCO	1	-	3	-
WANGYE, SANBEN, UM, KENOS, SUPERBYKE, MDC, MISTRAL, STREET ELEGANCE, 4WMOTO, RIVERO, VIKERS, ZIPP, SANLI, GOWINN	-	_	1	-
WONJAN, SAMADA	-	-	2	-
WUYANG	-	_	1	-
XGJAO, ZIPP, TOROS, ROMET, ROMET MOTORS, ROUTER, VEEROAD, DAYTONA MOTORS, GEMINI, MH MOTORCYCLES, MTG MOTORS	9	-	51	2
XIAOFEILU	-	-	1	-
XINRI, SUNRA ,APACHI, ISILDAR, ISILDAR APACHI, Wayscral, KRAL	2	-	2	-
Xintian, Kinroad	-	-	-	1
YADEA, KUBA, RKS, E-MON, YUKI	-	-	1	-
YAMAHA	252	53	2,431	469
ҮАМАНА, МВК	51	-	440	3
YINGANG, BENYI, ROMET MOTORS, YUKI, ROUTER, MOTORAN, DAYTONA MOTORS, M1NSK, HAMACHI, KUBA, MONDIAL	2	-	23	-
YINXIANG	1	1	1	1
YINXIANG, KENBO	-	-	5	-
YINXIANG, MONDIAL, GEMINI, TCB	-	-	2	-
ZHENHUA, ACTIONBIKES	-	-	1	-
ZHONGNENG, ZNEN, AGM, AJS, YUKI, COLIBRI, EUROCKA, BTC, NOVA MOTORS, LEXMOTO, Actionbikes Motors	7	-	35	1
ZHONGNENG, ZNEN, AGM, AJS, YUKI,COLIBRI, EUROCKA, BTC, NOVA MOTORS, LEXMOTO	3	-	28	-

	Motorcycles			
Make	August		January - August	
	new	used	new	used
ZONGSHEN, Lexmoto, ICONE, VORTEX, M1NSK, MACBOR, MONDIAL, ROMET MOTORS, SINNIS, SPARKSTER, OVER BIKES	2	-	3	-
ZONGSHEN, ZIP STAR, Lexmoto, ICONE, VORTEX, M1NSK, MACBOR, MONDIAL, ROMET MOTORS	-	-	7	-
ZONGSHEN, ZIP STAR, Lexmoto, ICONE, VORTEX, M1NSK, MACBOR, MONDIAL, ROMET MOTORS ,SINNIS, SPARKSTER, OVER BIKES	-	-	2	-
ZONGSHEN, ZIP STAR, ZEALSUN, RYMCO	1	-	3	-
ZONGSHEN, ZIPSTAR, ICONE, JUNAK, Lexmoto, MH Motorcycles, MINSK,MONDIAL, ROMET MOTORS, SINNIS, SPARKSTER	-	-	2	-
TOTAL	2,892	235	23,785	2,121









#### **EXPLANATORY NOTES**

Survey on the issuing of new road motor vehicle circulation licenses is a census survey. The released data give information, at country level, on the brand and type of the motor vehicle, as well as whether it is new or used. The survey does not include vehicles that move on rails, trolley busses, agricultural tractors and machinery. In addition, the following are excluded: all motor vehicles of the Armed Forces, Police, Fire Brigade, State Services, Diplomatic Corps, Foreign Missions, and Invalids of Wars, as well as motorcycles with a cylinder capacity less than 50 cc.

- Legal basis Law 3832/2010
- **Reference Period** August 2020
  - **Coverage** The production of monthly data is based on the registers held by the Ministry of Infrastructure, Transport and Networks, which records all the monthly changes observed in the vehicle registration licenses at country level.

**Definitions** Road motor vehicle is any vehicle that, irrespective of the number of wheels, is moved by an engine and is designed to transport persons or cargo or both of them, either they are on the same single vehicle or on a trailer carried by the main motor vehicle.
New road motor vehicle is any motor vehicle that is registered for the first time in Greece during the reference month and has not been put into circulation in any other country.
Used motor vehicle is any motor vehicle that is registered for the first time in Greece and has been imported as a used one from abroad

**Passenger motor vehicle**: it is a motor vehicle designed to carry mostly people, having no more than 9 seats, including the driver's seat.

**Bus**: it is a motor vehicle, which is designed to carry mostly people, having more than 10 seats, including the driver's seat. In the corresponding tables of this Press Release, this category also includes articulated buses.

**Lorry**: it is motor vehicle designed to carry mostly cargo. In the corresponding tables of this Press Release, this category also includes tractors, tow trucks, articulated tractors, and trucks with trailers.

**Motorcycle**: any two-wheeled motor vehicle, with or without sidecar, with maximum authorized design speed over 45 km/h, or in case it is powered by a combustion engine, with a cylinder capacity of 50 cc or over. In the corresponding tables of this Press Release, this category also includes the three-wheeled motor vehicles – motor tricycles.

**Tricycle motor vehicle**: it is a motor vehicle with three symmetrical wheels with maximum authorized design speed over 45 km/h, or in case it is powered by a combustion engine, with a cylinder capacity over the 50 cc. This category also includes four-wheel vehicles, except the light four-wheel motorcycles, whose empty vehicle tare (excluding the weight of the fuel or mixture of fuel-oil or the weight of the batteries for electric cars) is up to 400 kg in the case the vehicle is designed for passenger use or up to 550 kg in case the vehicle is designed to carry cargo and whose engine is up to 15KW.

- **Methodology** Exhaustive Survey. The primary data derive from the Ministry of Infrastructure, Transport and Networks and are based on the issuing of new circulation licenses as they are registered by the Regional Offices for Transport and Communications.
  - **References** More information (graphs, tables) concerning the survey on the issuing of new motor vehicle circulation licenses are available on the webpage of ELSTAT, www.statistics.gr, under the link <u>http://www.statistics.gr/en/statistics/-/publication/SME24/-</u>