

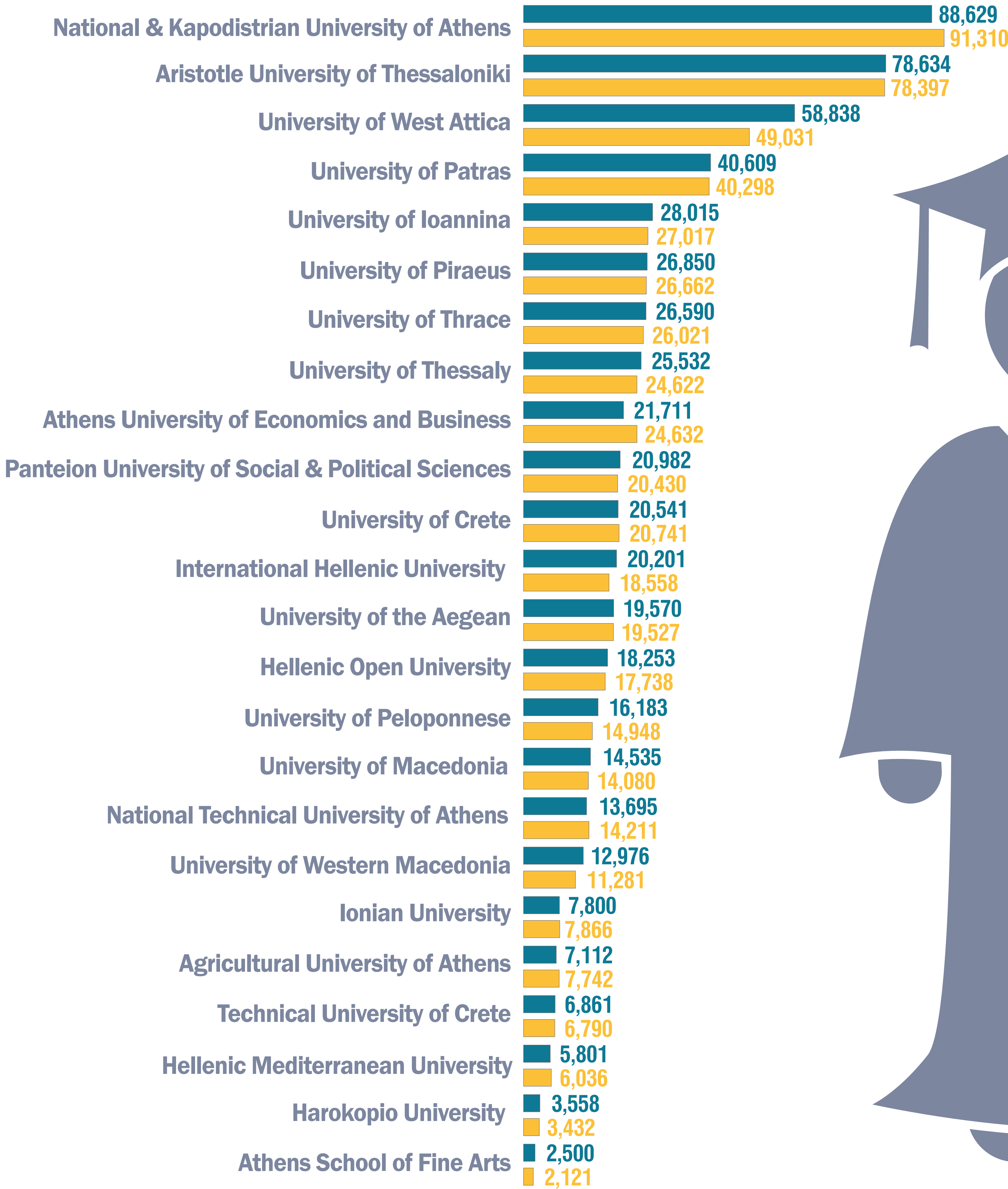
# TERTIARY EDUCATION, 2022/2023

end of academic year  
(UNIVERSITIES AND TECHNOLOGICAL INSTITUTIONS)

2022/2023 2021/2022

## ENROLLED UNDERGRADUATE STUDENTS

### UNIVERSITY EDUCATION



### TECHNOLOGICAL EDUCATION




### VOCATIONAL EDUCATION



### ECCLESIASTICAL EDUCATION



\* In the academic years 2021/2022 and 2022/2023 enrolled students of TEI are those that entered Tertiary Education before the academic year 2019/2020 and continue their studies under the TEI curriculum in order to graduate from the Technological Education sector.



### STUDENTS WHO GRADUATED

57,211  
UNDERGRADUATE  
2022/23 / 2021/22 -0.9%

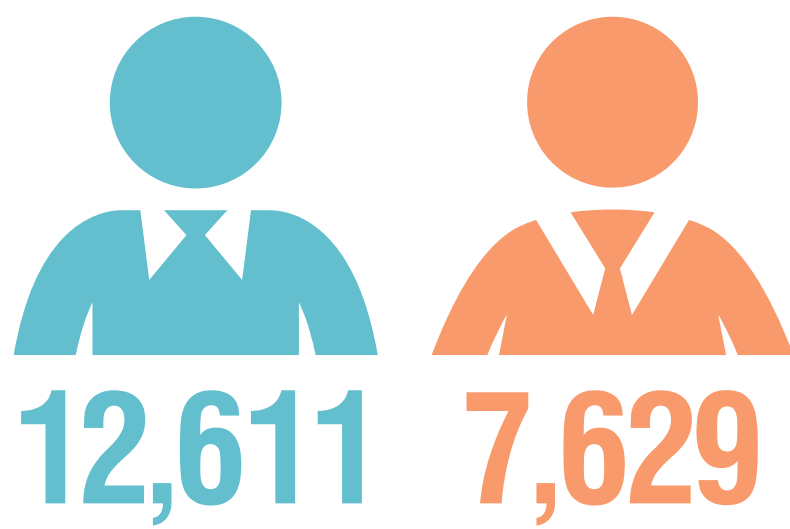
28,588  
POSTGRADUATE (MASTER)  
2022/23 / 2021/22 +11.5%

2,323  
DOCTORAL (PHD)  
2022/23 / 2021/22 +11.4%



### TEACHING STAFF

20,240  
2022/23 / 2021/22 -5.4%



infographic  
ELSTAT

Source: Hellenic Statistical Authority / 7 May 2025

#GreekDataMatter