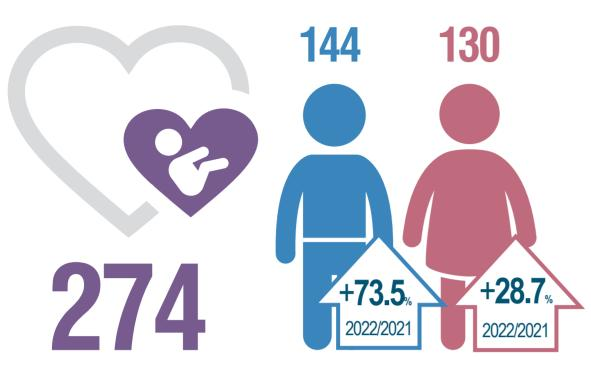
ADOPTIONS, 2022

543

2012

496

ADOPTIONS



ADOPTIONS (by legal status of the adoptees before the adoption)



CHILDREN OUT

OF WEDLOCK


infographic ELSTAT



CHILDREN IN WEDLOCK



NOT REPORTED



MARRIED COUPLE

2013



221

2016



283

2019

333

2018



274

2022

184

2021

217

2020

SINGLE PARENT FAMILY (only father)

FAMILY (only mother)

393

2017

ADOPTIVE PARENTS

271

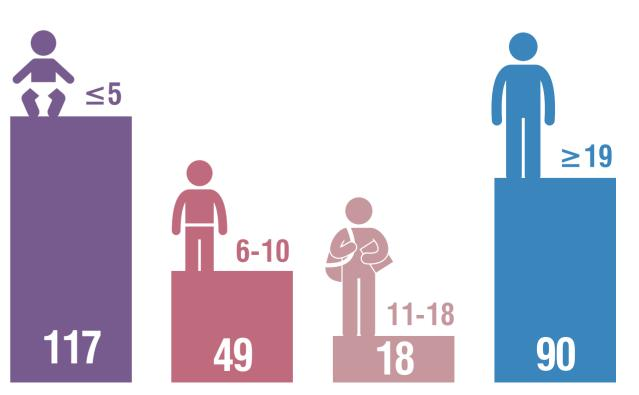
2015

361

2014

SINGLE PARENT HUSBAND/WIFE OF THE BIOLOGICAL PARENT

BY AGE GROUPS



BY REGIONS (NUTS1)



#GreekDataMatter

Source: Hellenic Statistical Authority / 1 November 2023