

Piraeus, 31 March 2022

### PRESS RELEASE

## Maritime accidents on Greek merchant ships of 100 GRT and over and persons injured on board of ships and in areas of port authorities: 2021

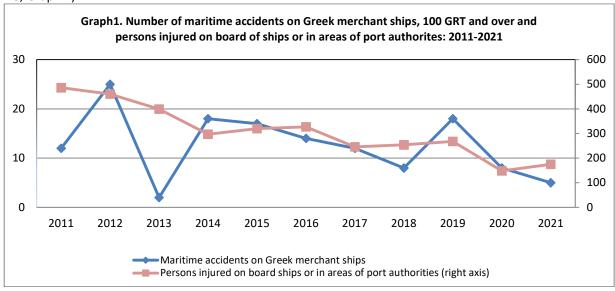
The Hellenic Statistical Authority (ELSTAT) announces the results of the survey on maritime accidents on Greek merchant ships of 100 GRT (Gross Register Tonnage) and over, as well as the results of the survey on persons injured on board of ships and in areas under the competency of port authorities, for the year 2021.

More specifically, as regards the maritime accidents on Greek merchant ships of 100 GRT and over the following are observed:

- In 2021, 5 maritime accidents were recorded on a respective number of Greek merchant ships of a total tonnage of 65,515 GRT. The ships suffering the accidents represent 0.27% of the Greek merchant fleet and 0.17% of the total tonnage (Table1).
- Of the 5 ships on which an accident occurred, one (20.0%) was truck and four (80.0%) were passenger's ships (Graph 2).
- On 4 ships the accidents were due to engine damage, on 1 ship to crash (Table 2, Graph 3).

As regards the persons injured on board of ships or in areas under the competency of port authorities the following are observed:

• The number of persons who were injured on board of ships or in areas under the competency of port authorities amounted to 175. In 2021 compared with 2020, the total number of injured persons increased by 18.2%. In 2020 in comparison with 2019, the corresponding number of injured persons had decreased by 44.8%. In 2021, out of 175 persons who had an accident, 117 (66.9%) got involved in a fatal accident (Table 3, Graph 4).



### Information on methodological issues:

Division of Sectoral Statistics Section of Transport Statistics P. Tzortzi, G. Argyris

Tel: +30 213 135 2187, +30 213 135 3085

E mail: p.tzortzi@statistics.gr q.argyris@statistics.gr Information for data provision:

Tel. +30 213 135 2022

E mail: data.dissem@statistics.gr

- Out of 117 persons who were fatally injured, 112 persons were in sea areas under the competency of port authorities and 5 were on board of the ships. Accordingly, out of 58 persons who did not have non-fatal accidents, 50 persons were in sea areas of port authorities and 8 on board of the ships (Table 3, Graph 4).
- As regards the age of the persons who were injured in 2021 on board of ships or in sea areas, 101 were older than 65 years old, while for the same age group in 2020 and 2019 the corresponding numbers were 84 and 144, respectively (Table 4, Graph 5).
- Out of 13 persons who were injured on board of ships in 2021, 5 persons were fatally injured and 8 were slightly injured (sprain, strain, fracture and other cause). Out of 162 persons who were injured in sea areas under the competency of port authorities, 112 persons were fatally injured (drowning or other cause of death), 28 persons suffered sprain, strain or fracture and 22 other injuries (Table 5, Graph 6).
- The total number of deaths from drowning decreased by 9.5% (from 74 to 67), in 2021 compared with 2020. Similarly, in 2020 compared with 2019 the corresponding number had decreased by 41.7% (from 127 to 74) (Table 5).
- Table 6 presents data on fatal accidents and missing persons from illegal entry in sea areas under the competency of Greek port authorities for the period 2011-2021. These data are not included in Tables 3-5.

Table 1. Maritime accidents on Greek merchant ships of 100 GRT and over, by ship category: 2021 Merchant ships **Greek merchant fleet** suffering an Percentage (%) Category of accident ships Number Tonnage Number Tonnage Number Tonnage of ships GRT of ships **GRT** GRT of ships Total 1,831 39,326,127 5 65,515 0.27 0.17 Cargo ships 390 11,753,753 2,171 0.26 0.02 1 **Tankers** 445 26,177,196 0 0 0.00 0.00 Passenger ships 730 1,279,262 4 63,344 0.55 4.95 Other (1)

0

0

0.00

0.00

115,916

(1) i.e.: towage, salvage, cable ships, fishing-boats, etc.

266

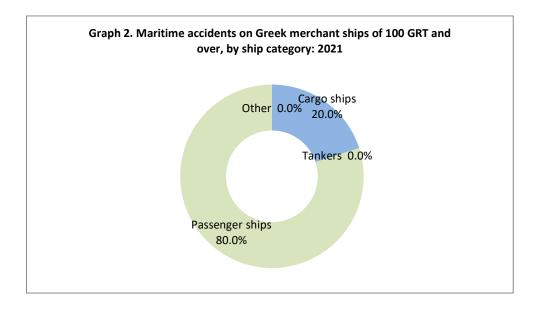


Table 2. Maritime accidents on Greek merchant ships of 100 GRT and over, by cause of the accident: 2019-2021

2017 2021									
	2019		2	.020	2021				
	Number	Tonnage	Number of	Tonnage GRT	Number of	Tonnage GRT			
	of Ships	GRT	Ships		Ships				
Total	18	156,946	8	201,339	5	65,515			
Foundering (1)	0	0	0	0	0	0			
Grounding	4	872	4	166,093	0	0			
Collision	0	0	0	0	0	0			
Fire or explosion	0	0	0	0	0	0			
Crash	1	26,172	2	18,478	1	2,171			
Engine damage (2)	9	123,924	2	16,768	4	63,344			
Other cause	4	5,978	0	0	0	0			

<sup>(1)</sup> Including abrupt foundering of unidentified cause.

<sup>(2)</sup> Including damage of propeller or boiler.

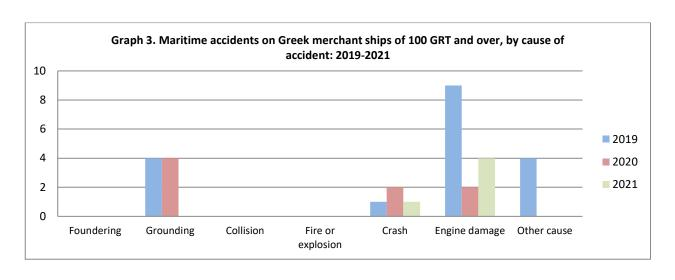


Table 3. Persons injured (fatally or not), by category of ship (1) or in sea areas of port authorities: 2019-2021

	20	21		Total	Change (%)			
	Persons injured							
	Non- fatally injured	Fatally injured	2019	2020	2021	2020/2019	2021/2020	
Total	58	117	268	148	175	-44.8	18.2	
On board of								
ships	8	5	46	18	13	-60.9	-27.8	
Cargo ships	0	0	7	3	0	-57.1	-100.0	
Tankers	1	0	2	0	1	100.0	_	
Passenger ships	5	2	31	13	7	-58.1	-46.2	
Other <sup>(2)</sup>	2	3	6	2	5	-66.7	150.0	
In areas of port authorities	50	112	222	130	162	-41.4	24.6	
Ports	18	8	34	14	26	-58.8	85.7	
Shipyards	1	1	0	1	2	_	100.0	
Coast	31	103	188	115	134	-38.8	16.5	

<sup>(1)</sup> Including persons injured on merchant ships or any other floating means.

<sup>(2)</sup> I.e.: towage, salvage ships, fishing boats, yachts and other ships and boats.

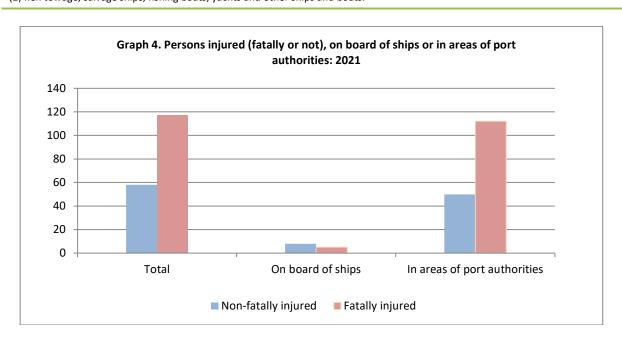


Table 4. Persons injured on board of ships (1) or in sea areas of port authorities, by age group: 2019 - 2021

Age groups	2019	2020	2021	Change (%)			
(years)	2019	2020	2021	2020/2019	2021/2020		
Total	268	148	175	-44.8	18.2		
Up to 24	16	7	13	-56.3	85.7		
25 - 34	18	11	9	-38.9	-18.2		
35 - 44	19	16	15	-15.8	-6.3		
45 - 54	36	17	16	-52.8	-5.9		
55 - 64	35	13	21	-62.9	61.5		
65 and over	144	84	101	-41.7	20.2		

(1) Including persons injured on merchant ships or any other floating means.

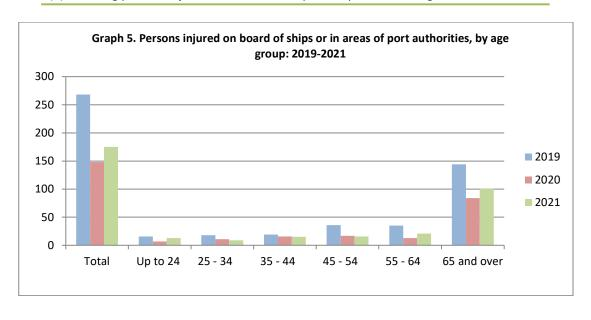


Table 5. Persons injured on board ships (1) or in sea areas of port authorities, by type of injury: 2019-2021 2021 Total Change (%) Persons injured in areas of on 2019 2020 2021 2020/2019 2021/2020 board of port ships authorities Total 13 162 268 148 175 18.2 -44.8 Sprain, strain, fracture 6 28 62 21 61.9 34 -66.1 Other injury, except death 2 22 23 4.3 39 24 -41.0 Drowning 1 66 127 74 67 -41.7 -9.5 Other cause of 46 40 30 50 66.7 death 4 -25.0

(1) Including persons injured on merchant ships or any other floating means.

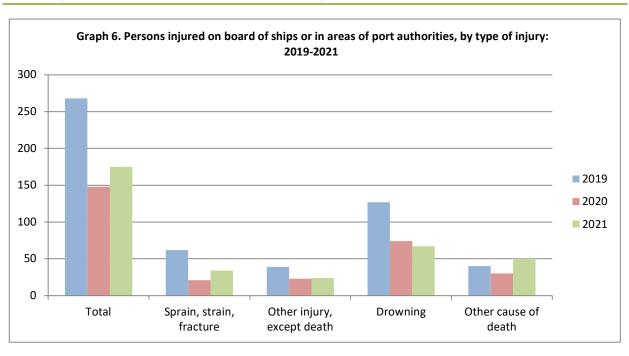
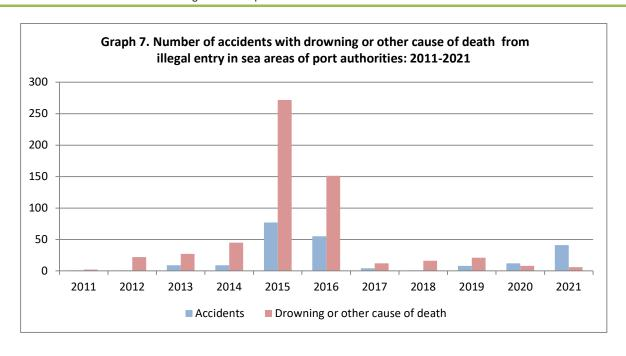


Table 6. Number of fatal accidents and deaths from drowing or other cause and number of accidents with missing persons, due to illegal entry into maritime areas of Greek port authorities jurisdiction: 2011-2021

	2011	2012	2013	2014	2015	2016	2017	2018	2019	2020*	2021
Number of fatal accidents	1	1	9	9	77	55	4	1	8	8	6
Drowning or other cause of death	2	22	27	45	272	151	12	16	21	12	41
Number of accidents with missing persons	3	1	4	5	21	5	2	1	0	1	5
Missing persons	24	6	10	19	152	27	10	3	0	14	54

Source: Headquarters of Port Authorities, Ministry of Shipping and Island Policy

<sup>\*</sup>Corrected data due to incorrect recording in the 2020 press release



### **EXPLANOTARY NOTES**

# shipping casualties and accident

Survey on The surveys on maritime accidents on Greek merchant ships 100 GRT and over and on persons injured on board of ships or in areas under the competency of port authorities are conducted since 1975 on an annual basis. The purpose of the on persons surveys is to fully record maritime accidents of Greek merchant ships 100 GRT and injured in over, which took place during the journey or during the ship's entering the port or maritime uploading of cargo as well as and, to fully record the accidents (various injuries) of persons on board and accidents of persons in the sea, which took place in a port or on the coast area under the competency of the port authorities.

Legal The surveys are conducted pursuant to the provisions of the Permanent Circular framework of the Ministry of Economy and Finance and the National Statistical Service of Greece (NSSG) dated 16/1/1975, which was replaced by the Permanent Joint Circular dated 15/4/1998, with retroactive effect since 1/1/1998.

## Period

**Reference** The results of the survey refer to the year 2021.

### Coverage

The survey covers the maritime accidents of Greek merchant ships of 100 GRT and over that were recorded by the domestic port authorities. Maritime accidents of Greek merchant ships that occurred abroad were recorded by the corresponding consulates and sent to the port authority of Piraeus. Besides, the survey covers persons injured on board of the ships and in the port or on the coast areas under the competency of the port authorities. Particularly, it covers all cases of casualties for which a preliminary inquiry is conducted by the competent port authorities.

Definitions Ship: Seagoing self-propelled vessel, of at least ten NRT, designed for the carriage of goods, transport of passengers, for fishing, towing or especially fitted out for other maritime activities.

> Accidents of persons: Refers to accidents that result to contusion, strain, fracture, burn or scald, amputation, cerebral contusion, caisson disease, drowning and other cause of death.

> Merchant ship: Seagoing self-propelled vessel, of at least ten NRT, designed for the carriage of goods, transport of passengers, for fishing, towing or especially fitted out for other maritime activities.

> Greek merchant fleet: The total number of the merchant ships under Greek flag. The Greek flag carried by these ships means that all their maritime activities (subsidies for ship building, cargo limitations and other tax provisions) are governed by commercial and economic rules which are laid down by the respective Greek authorities.

> Gross Register Tonnage (GRT): unit of measurement of the total volume in cubic feet of the spaces within the hull and of the enclosed spaces above the deck which are available for carrying goods, food, passengers and crew. It equals to the volume of 100 cubic feet or 2.83 m3.

### Methodology

The domestic port authorities report to ELSTAT information about the maritime accidents of Greek merchant ships 100 GRT and over and about the persons injured on board of ships or in areas of port authorities. The information includes the name of ship, tonnage group, registration port, ship's category, whether it was loaded or in ballast, whether the accident was caused by intention or negligence, personal data of the person responsible for the accident, marine region, weather conditions, visibility, date of the accident, damage of the ship or injury/death of a person and cause of the accident.

Information that is collected for the persons injured on board of ships or in areas

of port authorities, include the sex, the year of birth, the place of birth, the citizenship, the marital status, the occupation, where exactly the accident occurred, the date of the accident, who was responsible for the accident, the cause of the accident, the direct impact of the accident, the type of body injury. Additionally, information is recorded regarding accidents and missing persons who entered the country illegally that is sent to ELSTAT by the Headquarters of Port Authorities, Ministry of Shipping and Island Policy.

### References

More information (tables, graphs) concerning the survey on maritime accidents of the Hellenic merchant ships can be found on the webpage of ELSTAT (<a href="https://www.statistics.gr/el/statistics/-/publication/SMA34">www.statistics.gr/el/statistics/-/publication/SMA34</a>