EVOLUTION OF TURNOVER OF ENTERPRISES, 2020



TURNOVER FOR THE TOTAL OF ENTERPRISES

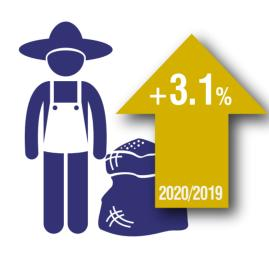
2020/2019




266,083.8

million euro

SECTIONS WITH THE BIGGEST CHANGES IN TURNOVER



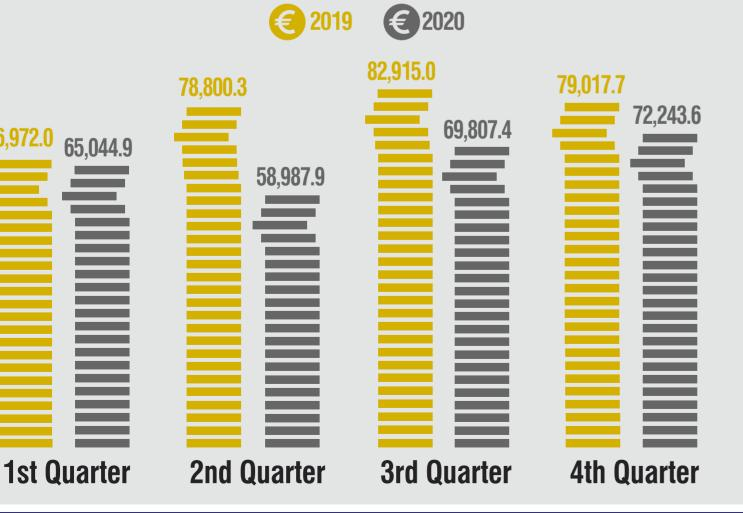
AGRICULTURE, FORESTRY AND FISHING




ACCOMMODATION AND FOOD SERVICE ACTIVITIES

TURNOVER FOR THE TOTAL OF ENTERPRISES

(in million euro)





OF OPERATION IN MARCH 2020

205,984

TURNOVER
18,789.8
million euro

2020/2019

