

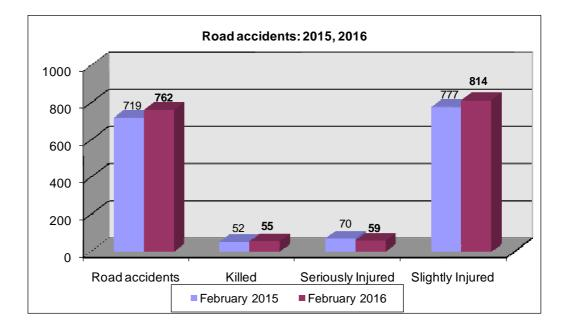
Piraeus, 27 April 2016

PRESS RELEASE

ROAD ACCIDENTS: February 2016

In February 2016 the road traffic accidents, which occurred in Greece resulting in injured or killed persons, increased by 6.0% in comparison with the corresponding month of 2015 (762 road accidents in February 2016 against 719 road accidents in February 2015).

Among the casualties of the injury-causing accidents that occurred in February 2016, 55 persons were killed, 59 persons were seriously injured and 814 persons were slightly injured. In contrast, in February 2015 the corresponding figures were: 52 persons killed, 70 seriously injured and 777 slightly injured. Therefore, road accident casualties in February 2016 recorded an increase by 5.8% for persons killed, a decrease by 15.7% for persons seriously injured and an increase by 4.8% for persons slightly injured.



Contact: Social Statistics Division Justice and Public Order Statistics Section

D. Athanasopoulou Tel : +30 213 1352767 Fax : +30 213 1352764

Region and Department	Road Accidents			Killed			Seriously Injured			Slightly Injured		
	2015	2016	%	2015	2016	%	2015	2016	%	2015	2016	%
Greece total	719	762	6.0%	52	55	5.8%	70	59	-15.7%	777	814	4.8%
Anatoliki Makedonia, Thraki (East Macedonia and Thrace)	24	22	-8.3%	1	0	-100.0%	3	0	-100.0%	32	31	-3.1%
Drama	5	4	-20.0%	0	0		0	0		6	7	
Evros	3	4	33.3%	1	0		0	0		2	5	
Kavala	8	7	-12.5%	0	0		2	0		11	12	
Xanthi	4	2	-50.0%	0	0		0	0		9	2	
Rodopi	4	5	25.0%	0	0		1	0		4	5	
Kentriki Makedonia (Central Macedonia)	144	149	3.5%	10	13	30.0%	11	8	-27.3%	157	156	-0.6%
Imathia	9	5	-44.4%	4	1		0	1		9	3	
Thessaloniki	116	122	5.2%	1	2		6	2		120	136	
Kilkis	6	1	-83.3%	1	1		3	0		8	0	
Pella	2	6	200.0%	1	3		1	0		4	4	
Pieria	2	3	50.0%	1	3		0	2		1	2	
Serres	7	4	-42.9%	0	0		1	0		11	6	
Chalkidiki	2	8	300.0%	2	3		0	3		4	5	
Dytiki Makedonia (West Macedonia)	5	4	-20.0%	0	0	0.0%	1	2	100.0%	6	5	-16.7%
Grevena	1	0	-100.0%	0	0		0	0		1	0	
Kastoria	0	2	-	0	0		0	1		0	3	
Kozani	2	2	0.0%	0	0		0	1		4	2	
Florina	2	0	-100.0%	0	0		1	0		1	0	
lpeiros (Epirus)	9	5	-44.4%	2	3	50.0%	2	0	-100.0%	11	4	-63.6%
Arta	1	0	-100.0%	1	0		0	0		0	0	
Thesprotia	4	2	-50.0%	0	0		0	0		6	3	
Ioannina	2	2	0.0%	0	1		0	0		3	1	
Preveza	2	1	-50.0%	1	2		2	0		2	0	
Thessalia (Thessaly)	11	13	18.2%	3	5	66.7%	1	6	500.0%	13	9	-30.8%
Karditsa	2	4	100.0%	0	0		0	2		2	4	
Larisa	2	5	150.0%	1	2		0	1		1	4	
Magnisia	3	1	-66.7%	1	1		0	2		7	0	
Trikala	4	3	-25.0%	1	2		1	1		3	1	
Ionioi Nisoi (Ionian Islands)	5	8	60.0%	0	1	-	2	2	0.0%	3	9	200.0%
Zakynthos	0	1	-	0	0		0	0		0	2	
Kerkyra	4	3	-25.0%	0	0		2	0		2	4	
Kefallinia	1	3	200.0%	0	0		0	2		1	3	
Lefkada	0	1	-	0	1		0	0		0	0	

Table 1. Road accidents and casualties, by region (NUTS 2) and department - February 2015 and 2016

Region and Department	Road Accidents			Killed			Seriously Injured			Slightly Injured		
	2015	2016	%	2015	2016	%	2015	2016	%	2015	2016	%
Dytiki Ellas (West Greece)	19	27	42.1%	4	4	0.0%	1	3	200.0%	21	35	66.7%
Aitolia, Akarnania	8	8	0.0%	1	0		1	2		7	10	
Achaia	7	13	85.7%	2	2		0	0		6	18	
lleia	4	6	50.0%	1	2		0	1		8	7	
Sterea Ellas	25	28	12.0%	5	2	-60.0%	7	4	-42.9%	19	31	63.2%
Voiotia	5	9	80.0%	2	1		3	1		2	13	
Evvoia	9	8	-11.1%	1	1		0	2		8	7	
Evrytania	0	1	-	0	0		0	0		0	1	
Fthiotida	10	8	-20.0%	2	0		4	1		8	7	
Fokida	1	2	100.0%	0	0		0	0		1	3	
Attiki (Attica)	405	445	9.9%	19	14	-26.3%	16	20	25.0%	452	485	7.3%
Peloponnisos (Peloponnese)	50	30	-40.0%	3	4	33.3%	15	4	-73.3%	46	31	-32.6%
Argolida	11	5	-54.5%	0	3		2	1		13	8	
Arkadia	7	4	-42.9%	0	0		3	1		5	3	
Korinthia	15	13	-13.3%	1	0		9	1		9	13	
Lakonia	6	2	-66.7%	1	0		0	0		5	3	
Messinia	11	6	-45.5%	1	1		1	1		14	4	
Voreio Aigaio (North Aegean)	4	9	125.0%	0	3	-	1	1	0.0%	6	6	0.0%
Lesvos	4	5	25.0%	0	1		1	1		6	4	
Samos	0	1	-	0	0		0	0		0	1	
Chios	0	3	-	0	2		0	0		0	1	
Notio Aigaio (South Aegean)	9	11	22.2%	3	2	-33.3%	6	4	-33.3%	6	5	-16.7%
Dodekanisos	5	6	20.0%	3	2		1	2		4	2	
Kyklades	4	5	25.0%	0	0		5	2		2	3	
Kriti (Crete)	9	11	22.2%	2	4	100.0%	4	5	25.0%	5	7	40.0%
Irakleio	2	4	100.0%	0	2		2	0		1	5	
Lasithi	0	0	0.0%	0	0		0	0		0	0	
Rethymni	2	0	-100.0%	1	0		1	0		1	0	
Chania	5	7	40.0%	1	2		1	5		3	2	

Table 1. Continued

Table 2. Road accidents and casualties, for the period January - February of the years 2014, 2015 and 2016

	Janu	uary - Febru	Percentage Change			
Period:	2014	2015	2016	2015/2014	2016/2015	
Road accidents	1,703	1,482	1,593	-13.0	7.5	
Killed	104	107	122	2.9	14.0	
Seriously injured	117	133	123	13.7	-7.5	
Slightly injured	1,959	1,628	1,723	-16.9	5.8	
Casualties-Total	2,076	1,761	1,846	-15.2	4.8	

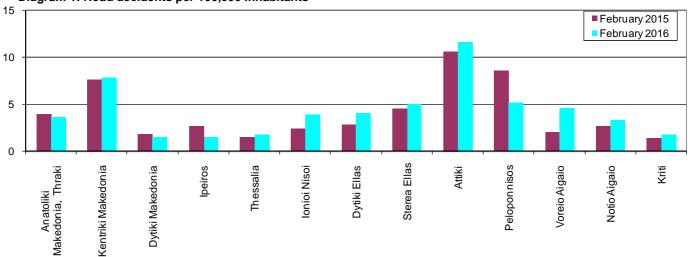
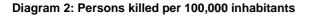
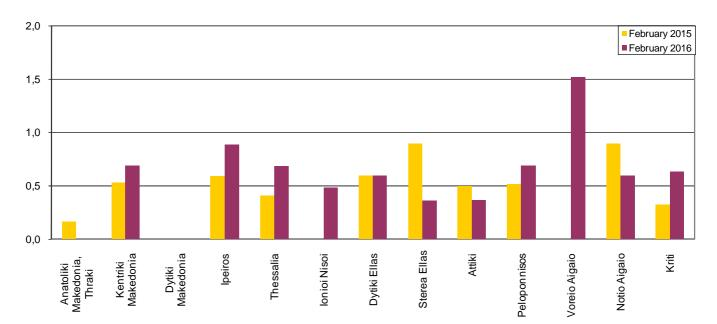


Diagram 1: Road accidents per 100,000 inhabitants





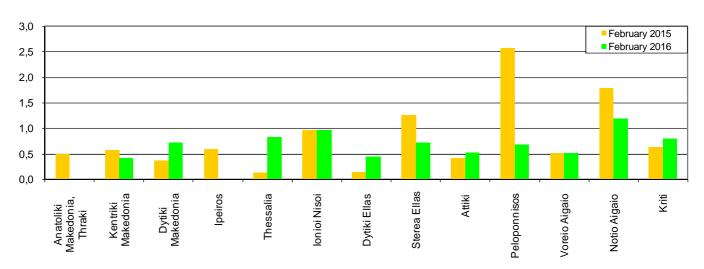


Diagram 3: Persons seriously injured per 100,000 inhabitants

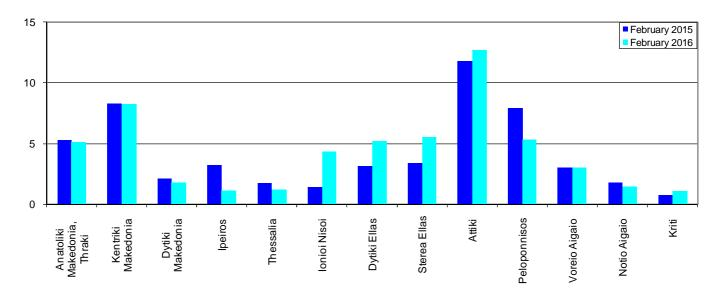


Diagram 4: Persons slightly injured per 100,000 inhabitants

EXPLANATORY NOTES

Survey on Road Accidents	The survey on road accidents is conducted on a monthly basis and it records, for each Department of Greece and for each month separately, the number of accidents by fatal and/or non-fatal accident, as well as the number of persons injured by categories (drivers, passengers, pedestrians). On a yearly basis, road accidents are further analyzed. The competent agencies for filling in/collecting the questionnaires on road accidents are the local Police Authorities and the local Port Authorities of Greece. The lower level of analysis for the place where an injury road accident occurred is the settlement (oikismos), which is described by a 8-digit geographic code. Data are collected on a monthly basis. The main variables are the following: place of accident, kind of road, casualties, conditions of road surface and type of road.
Legal basis	The Survey on Road Traffic Accidents is governed by Council Decision 93/704/EC.
Reference Period	01.02.2016 to 29.02.2016

Availability of Provisional data: 2 months after the accident Final data: 1 year after the reference year

National Definitions Road accident (injury accident): Any accident involving at least one road motor vehicle in motion on a public road or square to which the public has access (excluding yards, industrial sites or vehicle depot of public transport enterprises), resulting in at least one injured or killed person. Accidents with only material damages are not included.

Person killed: Any person killed immediately or dying within 30 days as a result of an injury accident (This national definition applies since 01.01.1996)

Person injured: Any person who sustained an injury as result of an injury accident, and who normally needs medical treatment.

Seriously injured: Any person who sustained an injury as result of an injury accident, such as brain damages, mutilation, multiple injuries, which may result in lack of awareness or which are life-threatening.

Slightly injured: Any person injured who sustained minor and not life-threatening injuries.

Vehicle: For the purposes of road accidents statistics, vehicles include motor vehicles, trolleybuses, motorcycles, bicycles, motorbikes, agricultural and road making machines, animal and hand-drawn vehicles. Railway vehicles are excluded, unless the road accident involves one of the aforementioned types of vehicles and therefore, railway vehicles are considered vehicles.

- **Methodology** The questionnaires of the survey are filled in by the local Police Authorities and the local Port Authorities as well.
- **References** More information about road accidents is available on ELSTAT's website and more specifically at the link: <u>www.statistics.gr</u> > Population & Social Conditions > Accidents > Road Traffic Accidents.

It should be noted that previous press releases and time series are available on ELSTAT's website: <u>www.statistics.gr</u>