

Labour Force Survey

Special bilateral event and Workshop ELSTAT – Statistics Poland Piraeus, 29 March 2019

Labour Force Survey Section, Population and Labour Market Statistics Division



Labour Force Survey

Legal Framework: (EC) No. 577/98 with amendments

Method: Designed on a quarterly basis, two-way stratification, 6-wave rotating panel Statistical Unit: Persons, Households

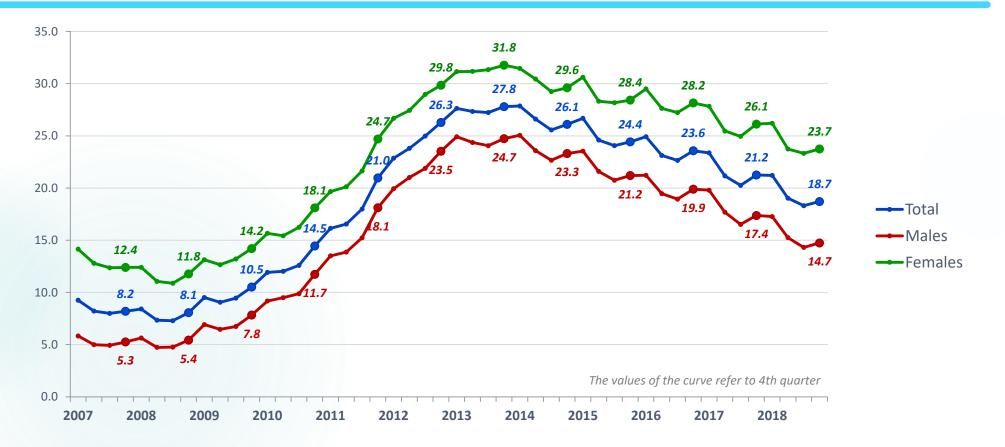
Frequency of data collection: Continuous (data are collected throughout the year)
Reference period: Reference week; sample uniformly split in the 13 (or 14) weeks of the quarter
Main variables: Labour status (Employed-Unemployed-Inactive),

- Employed: Economic activity, Occupation, Professional status, Full-time/Part-time
- Unemployed: Duration of unemployment, Previous employment experience
- All: Educational attainment, Participation in education

Main breakdowns: Sex, Age, NUTS-2



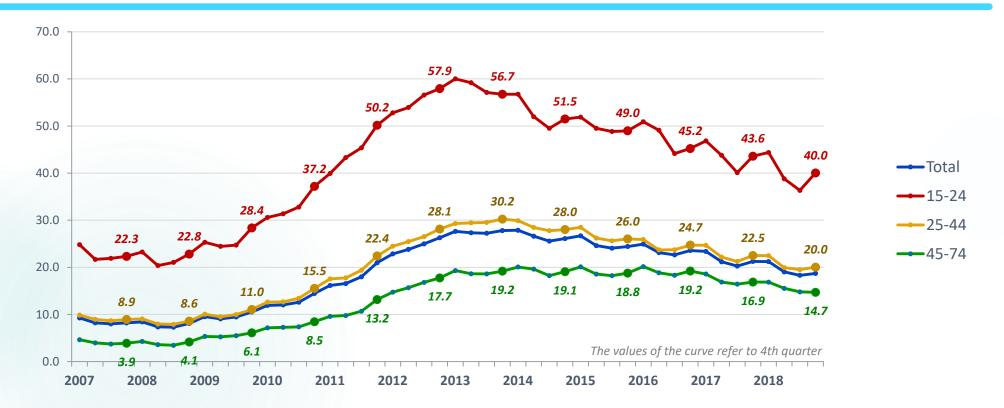
Unemployment Rate by sex: 2007 – 2017 Quarterly Labour Force Survey results



Unemployment rises dramatically during the years of economic crisis, reaching a peak in 2013



Unemployment Rate by age: 2007 – 2017 Quarterly Labour Force Survey results

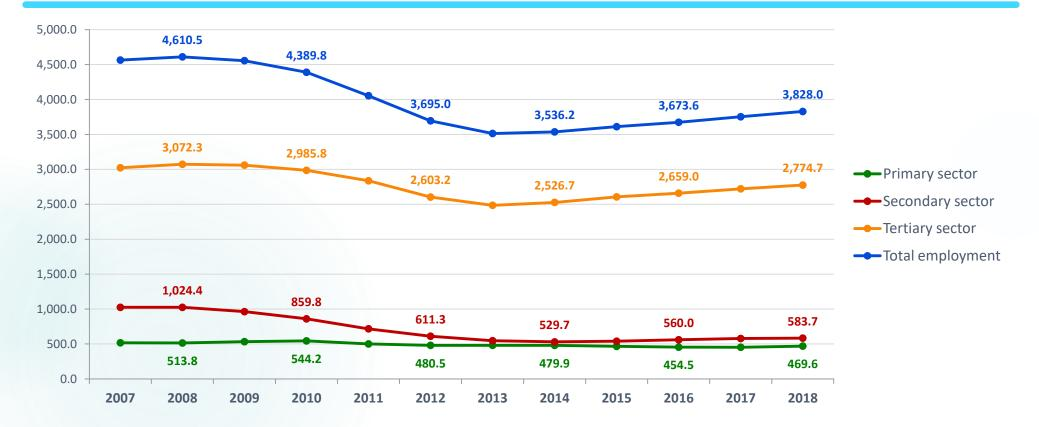


✓ Younger people mostly affected by unemployment and vice versa

4



Employment by sector of economic activity 2007 – 2017 Quarterly Labour Force Survey results (yearly estimates)



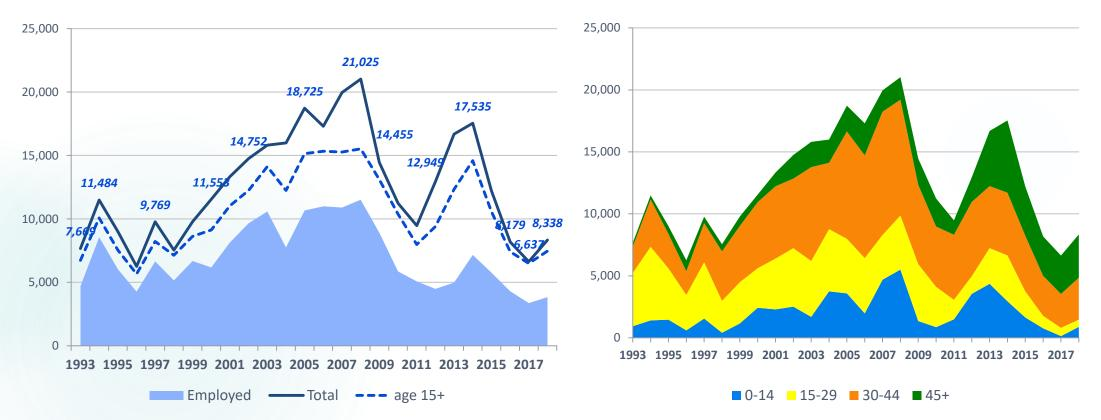
✓ Economy is dominated by tertiary sector; steadily increasing since 2013
 ✓ Secondary sector decreased until 2014; then slowly increasing
 ✓ Primary sector seems stabilized

5



Polish nationals in Greece

Quarterly Labour Force Survey results (yearly estimates)

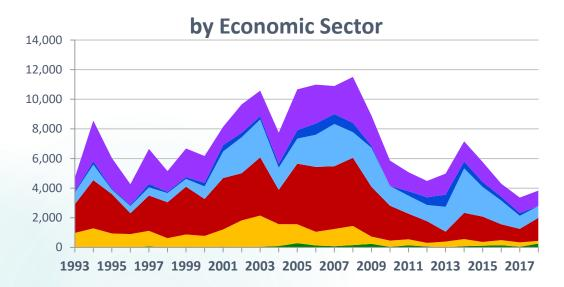


✓ Polish nationals population peaked in middle 2000's, then declines
 ✓ Population is aging

6

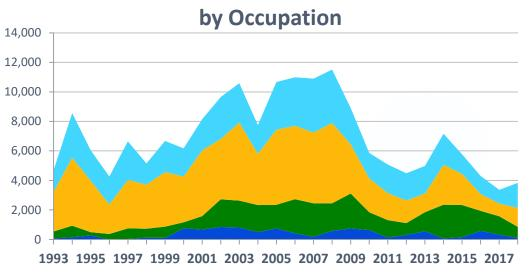


Employed Polish nationals in Greece Quarterly Labour Force Survey results (yearly estimates)





- Industry including energy
- Construction
- Trade, hotels and restaurants, transport and communication
- Financial, real estate, renting and business activities
- Other service activities



- Highly skilled non-manual
 Low skilled non-manual
- Skilled manual
- Elementary occupations

Traditionally work in secondary sector; mostly involved in manual occupations
 Employment in services sector have been increased in the last years