

HELLENIC REPUBLIC

HELLENIC STATISTICAL AUTHORITY

Peiraias, 26/9/2014

PRESS RELEASE

INDEX OF WAGES OF THE WHOLE ECONOMY:

 1^{st} quarter 2006 – 2^{nd} quarter 2014

The Hellenic Statistical Authority (ELSTAT) presents provisional data for the 2nd quarter of 2014 for the Index of Wages for the Greek economy (primary Sector and activities of Households are not covered), with and without seasonal adjustment. The present Press Release provides also revised data for the 1st quarter of 2014 as well as data for the period 2006-2013.

The data presented for the 2nd quarter of 2014 are provisional estimates, based on the collection of a part of questionnaires of the survey conducted by the Hellenic Statistical Authority, and therefore, the data may be revised.

The unadjusted Index of wages of the 2^{nd} quarter 2014, compared with the corresponding index of the 2^{nd} quarter of 2013, recorded a decrease of 1.4%, while a decrease of 7.4% had been recorded when comparing the corresponding Index of 2013 with that of 2012.

It should be noted that the Index of wages presented in table 1 below is neither seasonally nor working days adjusted. This fact, in combination with the fact that the 14th salary is paid in the fourth quarter of every year and several overtime payments are paid in specific sectors of the economy during that period, should be taken into account when considering the high figures of the index systematically recorded for that specific period of time.

The seasonally adjusted Index of wages of the 2^{nd} quarter 2014, recorded a decrease of 1.0% compared with the corresponding index of the 2^{nd} quarter of 2013, while a decrease of 9.1% had been recorded when comparing the corresponding Index of 2013 with that of 2012. It should be noted that the Index of wages presented in table 2 below is only seasonally

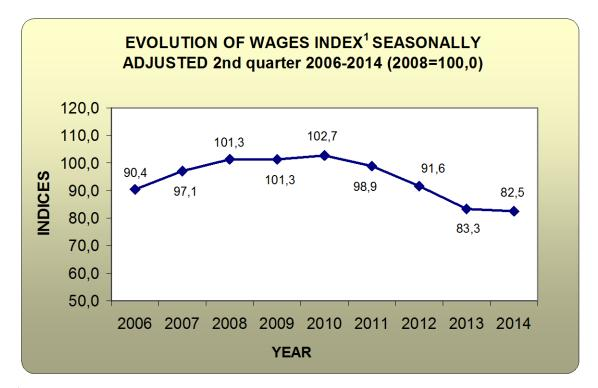
It should be noted that the Index of wages presented in table 2 below is only seasonally adjusted, and not working days adjusted

Table 3 below shows the year-on-year percent change of the index for Greece and for other member states of the EU. Data are working days adjusted.

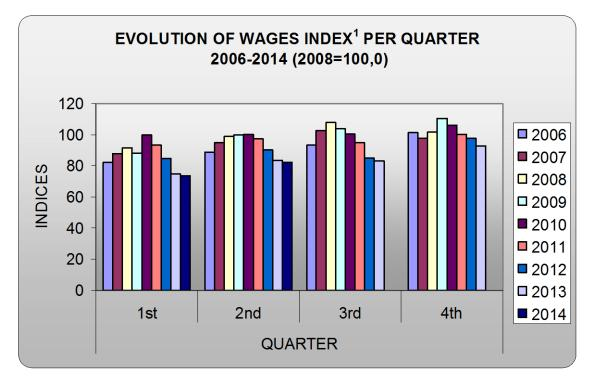
Information: Population and Labour Market Statistics Division Wages and Salaries Statistics Section Sophia Bakalidou tel: + 30 213 135 2175 fax: + 30 213 135 2876 e-mail: sofbak@statistics.gr



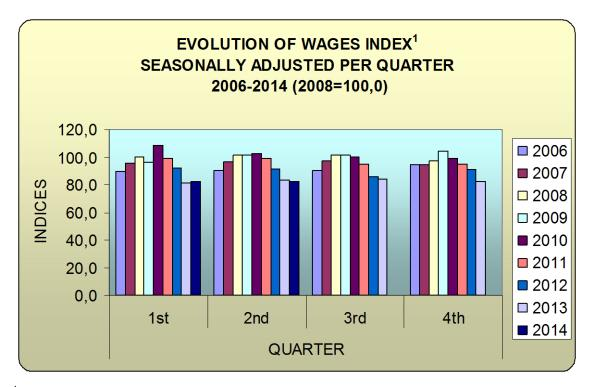
¹ Sectors of economic activity covered by the index are B-S (Nace rev2). The index is **without any adjustment** (seasonal or number of working days).



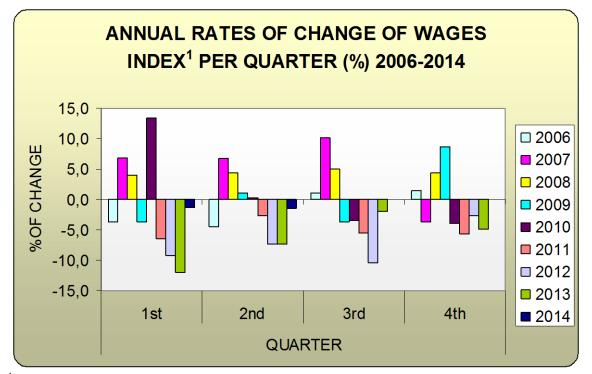
¹ Sectors of economic activity covered by the index are B-S (Nace rev2). The index is **seasonally** adjusted.



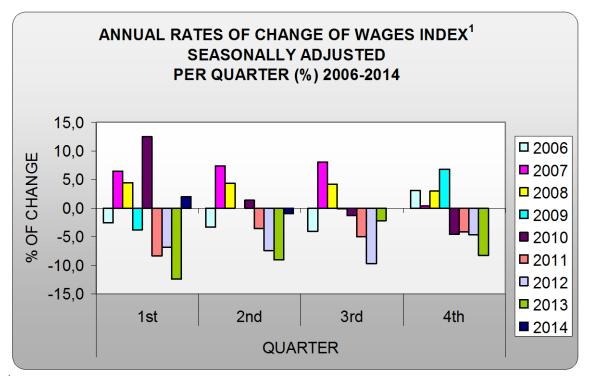
¹ Sectors of economic activity covered by the index are B-S (Nace rev2). The index is **without any adjustment** (seasonal or number of working days).



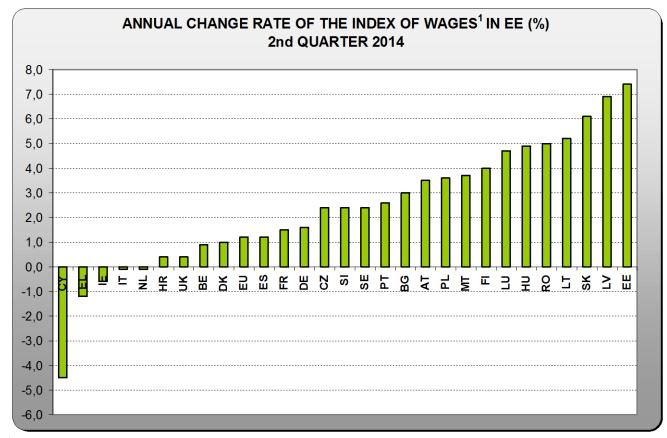
¹ Sectors of economic activity covered by the index are B-S (Nace rev2). The index is **with seasonal adjustment**.



¹Sectors of economic activity covered by the index are B-S (Nace rev2). The index is **without any adjustment** (seasonal or number of working days).



¹Sectors of economic activity covered by the index are B-S (Nace rev2). The index is **with seasonal adjustment**.



¹Sectors of economic activity covered by the index are B-S (Nace rev2). The index is **with working days** adjustment and without seasonal adjustment.



¹Sectors of economic activity covered by the index are B-S (Nace rev2). The index is **with working days adjustment** and **without seasonal adjustment**.

Table1: Evolution of the Index of Wages for the branches B-S

Not seasonally adjusted data and not adjusted for the number of the working days

2008 = 100,0

Year-Quarter	Index ¹	Quarterly rate of change (%)	Annual rate of change (%)
2006 Q1	82,3	-17,6	-3,7
Q2	88,8	7,9	-4,5
Q3	93,3	5,1	1,1
Q4 ²	101,4	8,7	1,5
2007 Q1	87,9	-13,3	6,8
Q2	94,8	7,8	6,8
Q3	102,8	8,4	10,2
Q4 ²	97,6	-5,1	-3,7
2008 Q1	91,4	-6,4	4,0
Q2	98,9	8,2	4,3
Q3	107,9	9,1	5,0
Q4 ²	101,8	-5,7	4,3
2009 Q1	88,0	-13,6	-3,7
Q2	99,9	13,5	1,0
Q3	103,9	4,0	-3,7
Q4 ²	110,6	6,4	8,6
2010 Q1	99,8	-9,8	13,4
Q2	100,1	0,3	0,2
Q3	100,4	0,3	-3,4
Q4 ²	106,3	5,9	-3,9
2011 Q1	93,4	-12,1	-6,4
Q2	97,5	4,4	-2,6
Q3	94,8	-2,8	-5,6
Q4 ²	100,3	5,8	-5,6
2012 Q1	84,8	-15,5	-9,2
Q2	90,3	6,5	-7,4
Q3	84,9	-6,0	-10,4
Q4 ²	97,7	15,1	-2,6
2013 Q1	74,7	-23,5	-11,9
Q2	83,6	11,9	-7,4
Q3	83,2	-0,5	-2,0
Q4 ²	92,9	11,7	-4,9
2014 Q1 ³	73,7	-20,7	-1,3*
Q2 ⁴	82,4	11,8	-1,4

¹ The variation of the index is due to seasonality and to the payment of bonuses.

² During Q4, the 14th salary is paid alongside bonuses, which are usually paid in the end of the year, resulting in an increase in the index.

³ Revised data.

⁴ Provisional estimates.

* In some enterprises, the 14th salary has been paid in the first quarter of 2014 instead of the last quarter of 2013, as it was the case in previous years.

Table 2: Evolution of the Index of Wages for the branches B-S

Seasonally adjusted data but not adjusted for the number of the working days

Year-Quarter	Index	Quarterly rate of change (%)	Annual rate of change (%)
2006 Q1	89,9	-1,6	-2,6
Q2	90,4	0,5	-3,3
Q3	90,2	-0,2	-4,1
Q4	94,3	4,5	3,1
2007 Q1	95,8	1,6	6,5
Q2	97,1	1,4	7,4
Q3	97,5	0,4	8,1
Q4	94,6	-2,9	0,4
2008 Q1	100,0	5,7	4,5
Q2	101,3	1,3	4,3
Q3	101,5	0,2	4,2
Q4	97,4	-4,0	3,0
2009 Q1	96,2	-1,2	-3,8
Q2	101,3	5,3	0,0
Q3	101,4	0,1	-0,1
Q4	104,1	2,6	6,8
2010 Q1	108,2	4,0	12,5
Q2	102,7	-5,1	1,4
Q3	100,1	-2,5	-1,3
Q4	99,3	-0,8	-4,6
2011 Q1	98,8	-0,5	-8,7
Q2	98,9	0,1	-3,7
Q3	94,7	-4,2	-5,4
Q4	94,8	0,1	-4,5
2012 Q1	92,4	-2,5	-6,5
Q2	91,6	-0,9	-7,4
Q3	85,9	-6,2	-9,3
Q4	90,7	5,6	-4,3
2013 Q1	80,9	-10,9	-12,4
Q2	83,3	3,0	-9,1
Q3	84,0	0,8	-2,2
Q4	83,3	-0,8	-8,3
2014 Q1 ¹	82,5	-1,0	2,0*
Q2 ²	82,5	0,0	-1,0

¹ Revised data.

² Provisional estimates.

* In some enterprises, the 14th salary has been paid in the first quarter of 2014 instead of the last quarter of 2013, as it was the case in previous years.

 Table 3: Annual change rate of the Index of Wages for the branches B-S in EE¹

 Working days adjusted but not seasonally adjusted data

	2013 Q2	2013 Q3	2013 Q4	2014 Q1	2014 Q2	Code
European Union (28 countries)	1,2	1,0	1,4	1,4	1,2	EU
Belgium	2,2	2,2	1,6	0,8	0,9	BE
Bulgaria	8,6	7,2	8,7	2,8	3,0	BG
Czech Republic [*]	1,5	-2,9	0,2	2,4	2,4	CZ
Denmark	1,4	0,7	1,0	0,9	1,0	DK
Germany	1,5	0,7	1,2	1,3	1,6	DE
Estonia	8,6	8,0	7,6	7,7	7,4	EE
Ireland	0,4	-1,3	0,2	0,0	-0,6	IE
Greece	-7,5	-2,2	-2,9	-3,6	-1,2**	EL
Spain	-0,7	-0,1	3,7	0,6	1,2	ES
France	1,9	1,7	1,7	1,9	1,5	FR
Croatia	-0,6	0,3	0,2	-1,7	0,4	HR
Italy	1,1	0,7	1,3	-0,4	-0,1	IT
Cyprus	-3,7	-4,5	-5,3	-5,7	-4,5	CY
Latvia	4,3	5,4	5,7	7,4	6,9	LV
Lithuania	5,2	6,4	5,1	3,6	5,2	LT
Luxembourg	2,5	1,7	3,0	3,0	4,7	LU
Hungary	3,7	3,0	4,6	3,1	4,9	HU
Malta [*]	1,4	2,3	-0,7	1,5	3,7	MT
Netherlands	1,3	2,2	2,5	0,7	-0,1	NL
Austria	1,9	4,2	2,5	2,6	3,5	AT
Poland	2,0	2,3	3,7	3,6	3,6	PL
Portugal	4,5	-1,2	1,1	-1,8	2,6	PT
Romania	6,0	4,2	3,2	5,3	5,0	RO
Slovenia	-5,9	-0,5	2,2	3,0	2,4	SI
Slovakia	3,0	1,6	0,8	3,5	6,1	SK
Finland*	1,9	1,5	1,4	1,8	4,0	FI
Sweden	2,1	2,2	2,2	2,9	2,4	SE
United Kingdom	0,8	0,5	0,6	2,2	0,4	UK

¹ Revised data.

* Not working days adjusted data.

** Provisional estimates.

0	The last of A	METHODOLOGICAL NOTES
General	2008=100,00.	Vages in the Sectors B-S is a quarterly index with base year
Purpose of the index – Definitions	The purpose of The Index is a It is compiled of received by em The Index in ca the hours work Gross earnings payments), boo bonuses, holid well as payme	the index is to measure the wages in the branches B-S. Laspeyres-type chain index with base year the year 2008. In a quarterly basis and includes the total of the gross earnings ployees during the reference period. alculated on the basis of the gross earnings in comparison with ed. Is include salaries and wages (regular payments and overtime huses and extra extraordinary bonuses (Christmas and Easter ay pay and any other king of bonuses not regularly paid), as ents for non working days (e.g. holidays, national holidays, a, child benefits, severance payments, etc).
Legal Framework	450/2003 (EC)	Vages in the Sectors B-S is compiled by virtue of Regulation of the European Parliament and of the Council. It is also eleased by international organizations (EUROSTAT, IMF).
Reference period	Quarter	
Base year Statistical	2008=100,00	
Classification		stat classification of economic activities, NACE Rev.2, is used , which are covered by the index, correspond to branches B-S.
Geographical coverage	Greece total	
Sectors of economic activity	Sectors of Economic Activity by NACE Rev. 2	Description
Sectors of	Economic Activity by NACE Rev. 2	
Sectors of	Economic Activity by NACE Rev. 2 B Min C Ma	ning and quarrying nufacturing
Sectors of	Economic Activity by NACE Rev. 2 B Min C Ma D Ele	ning and quarrying nufacturing ectricity, gas, steam and air conditioning
Sectors of	Economic Activity by NACE Rev. 2 B Min C Ma D Ele E Wa	ning and quarrying nufacturing ectricity, gas, steam and air conditioning ater supply, sewerage, waste management and remediation
Sectors of	Economic Activity by NACE Rev. 2 B Min C Ma D Ele E Wa act	ning and quarrying nufacturing cctricity, gas, steam and air conditioning ater supply, sewerage, waste management and remediation ivities
Sectors of	Economic Activity by NACE Rev. 2 B Min C Ma D Ele E act F Co G Wh	ning and quarrying nufacturing ectricity, gas, steam and air conditioning ater supply, sewerage, waste management and remediation ivities nstruction nolesale and Retail Trade, Repair of Motor Vehicles and
Sectors of	Economic Activity by NACE Rev. 2 B Min C Ma D Ele E Wa E act F Co G Wh	ning and quarrying nufacturing ectricity, gas, steam and air conditioning ater supply, sewerage, waste management and remediation ivities nstruction nolesale and Retail Trade, Repair of Motor Vehicles and torcycles
Sectors of	Economic Activity by NACE Rev. 2 B Min C Ma D Ele E Wa E act F Co G Wh Mo H Tra	ning and quarrying nufacturing ectricity, gas, steam and air conditioning ater supply, sewerage, waste management and remediation ivities nstruction nolesale and Retail Trade, Repair of Motor Vehicles and
Sectors of	Economic Activity by NACE Rev. 2 B Min C Ma D Ele E Wa E act F Co G Wh Mo H Tra I Ac	ning and quarrying nufacturing ectricity, gas, steam and air conditioning ater supply, sewerage, waste management and remediation ivities nstruction nolesale and Retail Trade, Repair of Motor Vehicles and torcycles unsportation and Storage
Sectors of	Economic Activity by NACE Rev. 2 B Min C Ma D Ele E Wa E act F Co G Wh G Mo H Tra I Ac J Inf	ning and quarrying nufacturing ectricity, gas, steam and air conditioning ater supply, sewerage, waste management and remediation ivities nstruction nolesale and Retail Trade, Repair of Motor Vehicles and torcycles insportation and Storage tivities Accommodation Services and Food Services
Sectors of	Economic Activity by NACE Rev. 2 B Min C Ma D Ele E Wa E act F Co G Wf G Mo H Tra I Ac J Inf K Fir L Re	ning and quarrying nufacturing ectricity, gas, steam and air conditioning ater supply, sewerage, waste management and remediation ivities nstruction holesale and Retail Trade, Repair of Motor Vehicles and torcycles ansportation and Storage tivities Accommodation Services and Food Services ormation and Communication ancial and insurance activities al Estate
Sectors of	Economic Activity by NACE Rev. 2 B Min C Ma D Ele E Wa E act F Co G Wf G Mo H Tra I Ac J Inf K Fir L Re M Pro	ning and quarrying nufacturing ectricity, gas, steam and air conditioning ater supply, sewerage, waste management and remediation ivities instruction holesale and Retail Trade, Repair of Motor Vehicles and torcycles insportation and Storage tivities Accommodation Services and Food Services formation and Communication ancial and insurance activities al Estate ofessional, scientific and technical activities
Sectors of	Economic Activity by NACE Rev. 2 B Min C Ma D Ele E Wa E act F Co G Wf G Mo H Tra I Acc J Inf K Fir L Re M Pro N Ad	ning and quarrying nufacturing ectricity, gas, steam and air conditioning ater supply, sewerage, waste management and remediation ivities nstruction holesale and Retail Trade, Repair of Motor Vehicles and torcycles insportation and Storage tivities Accommodation Services and Food Services formation and Communication ancial and insurance activities al Estate ofessional, scientific and technical activities ministrative and support service activities
Sectors of	Economic Activity by NACE Rev. 2 B Min C Ma D Ele E Wa E act F Co G Wh G Mo H Tra I Ac J Infr K Fir L Re M Pro N Ad O Pu	ning and quarrying nufacturing ectricity, gas, steam and air conditioning ater supply, sewerage, waste management and remediation ivities nstruction nolesale and Retail Trade, Repair of Motor Vehicles and torcycles insportation and Storage tivities Accommodation Services and Food Services ormation and Communication ancial and insurance activities al Estate ofessional, scientific and technical activities ministrative and support service activities blic Administration and Defence; Compulsory Social Security
Sectors of	Economic Activity by NACE Rev. 2 B Min C Ma D Ele E Wa E act F Co G Wh G Mo H Tra I Ac J Inf K Fir L Re M Pro N Ad O Pu P Ed	ning and quarrying nufacturing ectricity, gas, steam and air conditioning ater supply, sewerage, waste management and remediation ivities nstruction holesale and Retail Trade, Repair of Motor Vehicles and torcycles insportation and Storage tivities Accommodation Services and Food Services formation and Communication ancial and insurance activities al Estate ofessional, scientific and technical activities ministrative and support service activities blic Administration and Defence; Compulsory Social Security ucation
Sectors of	Economic Activity by NACE Rev. 2 B Min C Ma D Ele E Wa E act F Co G Wh G Mo H Tra I Ac J Inf K Fir L Re M Pro N Ad O Pu P Ed Q Hu	ning and quarrying nufacturing extricity, gas, steam and air conditioning ater supply, sewerage, waste management and remediation ivities nstruction holesale and Retail Trade, Repair of Motor Vehicles and torcycles insportation and Storage tivities Accommodation Services and Food Services formation and Communication ancial and insurance activities al Estate ofessional, scientific and technical activities ministrative and support service activities blic Administration and Defence; Compulsory Social Security ucation man Health and Social Work Activities
Sectors of	Economic Activity by NACE Rev. 2 B Min C Ma D Ele E Wa E act F Co G Wf G Mo H Tra I Ac J Inf K Fir L Re M Pro N Ad O Pu P Ed Q Hu R Art	ning and quarrying nufacturing ectricity, gas, steam and air conditioning ater supply, sewerage, waste management and remediation ivities nstruction holesale and Retail Trade, Repair of Motor Vehicles and torcycles unsportation and Storage tivities Accommodation Services and Food Services formation and Communication ancial and insurance activities al Estate ofessional, scientific and technical activities ministrative and support service activities blic Administration and Defence; Compulsory Social Security ucation