



HELLENIC STATISTICAL

AUTHORITY

Peiraias, 28 / 3 / 2014

PRESS RELEASE

INDEX OF WAGES OF THE WHOLE ECONOMY:

1st quarter 2006 – 4th quarter 2013

As part of its program to increase the availability of statistics, the Hellenic Statistical Authority (ELSTAT) hereby presents the quarterly Press Release 'Index of Wages for the whole economy' with the purpose of disseminating data on the quarterly index of wages for the Greek Economy (primary Sector and activities of Households are not covered), with and without seasonal adjustment. The present Press Release provides data for the first, second, third and forth quarter of 2013 as well as data for the period 2006-2012. Data for the 4th quarter of 2013 are provisional and Table 3 provides revised data of EU Member States.

The index is compiled by virtue of Regulation 450/2003 of the European Parliament and of the Council. It is also available and released by international organizations (EUROSTAT, IMF).

The sectors, which are covered by the index, correspond to branches B-S of the statistical classification Nace rev.2. An explicit description of the branches of economic activities covered can be found in the Annex of this Press Release.

The Index of wages provided is a Laspeyres-type chain index with base year the year 2008. It is compiled on a quarterly basis and includes the total of the gross earnings received by employees during the reference period. Gross earnings are defined as the total of wages and salaries, bonuses and extraordinary payments, as well as the payments for the days when no work was carried out.

It should be noted that the data presented for the 4th quarter of 2013 are provisional estimates, based on the collection of a part of questionnaires of the survey conducted by the Hellenic Statistical Authority, and therefore, the data may be revised.

The following tables show in an analytical manner the changes of the index beginning from the first quarter 2006 until the forth quarter 2013.

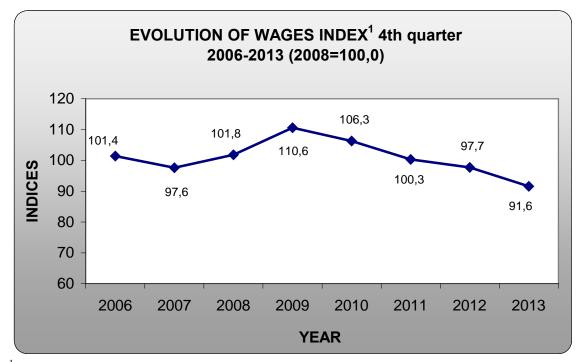
It should be noted that the Index of wages presented in table 1 below is neither seasonally nor working days adjusted. This fact, in combination with the fact that the 14th salary is paid in the fourth quarter of every year and several overtime payments are paid in specific sectors of the economy during that period, should be taken into account when considering the high figures of the index systematically recorded for that specific period of time.

The unadjusted Index of wages of the 4th quarter 2013, compared with the corresponding index of the 4th quarter of 2012, recorded a decrease of 6.2%, while a decrease of 2.6% had been recorded when comparing the corresponding Index of 2012 with that of 2011.

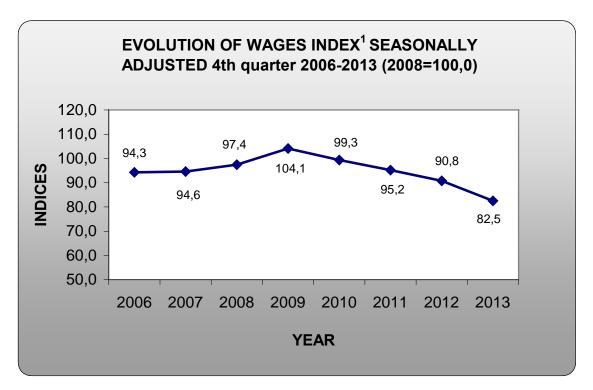
It should be noted that the Index of wages presented in table 2 below is only seasonally adjusted, and not working days adjusted. The seasonally adjusted Index of wages of the 4th quarter 2013, recorded a decrease of 9.1% compared with the corresponding index of the 4th quarter of 2012, while a decrease of 4.6% had been recorded when comparing the corresponding Index of 2012 with that of 2011.

Table 3 below shows the year-on-year percent change of the index for Greece and for other member states of the EU. Data are working days adjusted.

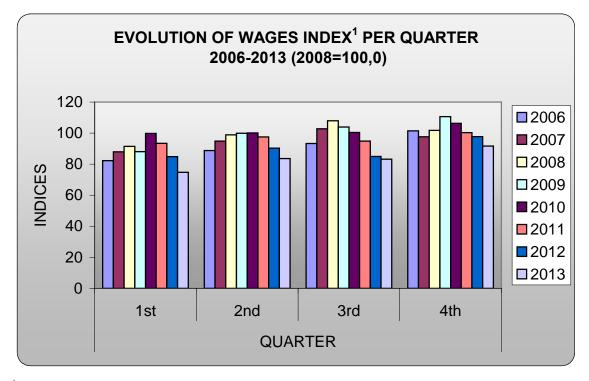
Information: Population and Labour Market Statistics Division Wages and Salaries Statistics Section Sophia Bakalidou tel: + 30 213 135 2175 fax: + 30 213 135 2876 e-mail: sofbak@statistics.gr



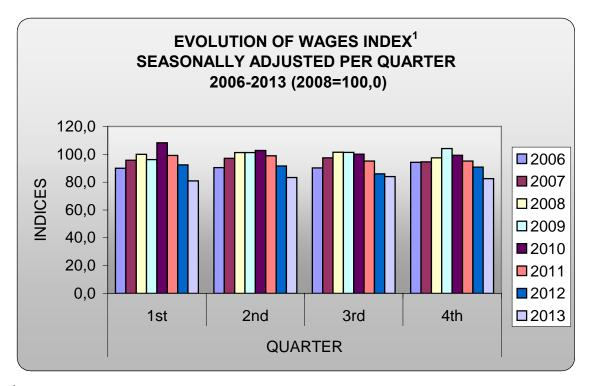
¹ Sectors of economic activity covered by the index are B-S (Nace rev2). The index is **without any adjustment** (seasonal or number of working days).



¹ Sectors of economic activity covered by the index are B-S (Nace rev2). The index is **seasonally adjusted**.



¹ Sectors of economic activity covered by the index are B-S (Nace rev2). The index is **without any adjustment** (seasonal or number of working days).



¹ Sectors of economic activity covered by the index are B-S (Nace rev2). The index is **with** seasonal adjustment.



¹Sectors of economic activity covered by the index are B-S (Nace rev2). The index is **without any adjustment** (seasonal or number of working days).



¹Sectors of economic activity covered by the index are B-S (Nace rev2). The index is **with** seasonal adjustment.

Table1: Evolution of the Index of Wages for the branches B-S

Not seasonally adjusted data and not adjusted for the number of the working days

| Year-Quarter | Index ¹ | Quarterly rate of change (%) | Annual rate of change (%) |
|-------------------|--------------------|------------------------------|---------------------------|
| 2006 Q1 | 82,3 | -17,6 | -3,7 |
| Q2 | 88,8 | 7,9 | -4,5 |
| Q3 | 93,3 | 5,1 | 1,1 |
| $Q4^2$ | 101,4 | 8,7 | 1,5 |
| 2007 Q1 | 87,9 | -13,3 | 6,8 |
| Q2 | 94,8 | 7,8 | 6,8 |
| Q3 | 102,8 | 8,4 | 10,2 |
| $Q4^2$ | 97,6 | -5,1 | -3,7 |
| 2008 Q1 | 91,4 | -6,4 | 4,0 |
| Q2 | 98,9 | 8,2 | 4,3 |
| Q3 | 107,9 | 9,1 | 5,0 |
| $Q4^2$ | 101,8 | -5,7 | 4,3 |
| 2009 Q1 | 88,0 | -13,6 | -3,7 |
| Q2 | 99,9 | 13,5 | 1,0 |
| Q3 | 103,9 | 4,0 | -3,7 |
| Q4 ² | 110,6 | 6,4 | 8,6 |
| 2010 Q1 | 99,8 | -9,8 | 13,4 |
| Q2 | 100,1 | 0,3 | 0,2 |
| Q3 | 100,4 | 0,3 | -3,4 |
| Q4 ² | 106,3 | 5,9 | -3,9 |
| 2011 Q1* | 93,4 | -12,1 | -6,4 |
| Q2* | 97,5 | 4,4 | -2,6 |
| Q3* | 94,8 | -2,8 | -5,6 |
| Q4* ² | 100,3 | 5,8 | -5,6 |
| 2012 Q1* | 84,8 | -15,5 | -9,2 |
| Q2* | 90,3 | 6,5 | -7,4 |
| Q3* | 84,9 | -6,0 | -10,4 |
| Q4* ² | 97,7 | 15,1 | -2,6 |
| 2013 Q1* | 74,7 | -23,5 | -11,9 |
| Q2* | 83,6 | 11,9 | -7,4 |
| Q3 | 83,2 | -0,5 | -2,0 |
| Q4 ^{2,3} | 91,6 | 10,1 | -6,2 |

¹ The variation of the index is due to seasonality and to the payment of bonuses. ² During Q4, the 14th salary is paid alongside bonuses, which are usually paid in the end of the year,

resulting in an increase in the index.

³ Provisional estimates.

*Data from 2011 up to second quarter of 2013 has revised due to the revision in weighting of group B-S

Table 2: Evolution of the Index of Wages for the branches B-SSeasonally adjusted data but not adjusted for the number of the working days

| | | | 2000 - 100, |
|--------------|-------|------------------------------|---------------------------|
| Year-Quarter | Index | Quarterly rate of change (%) | Annual rate of change (%) |
| 2006 Q1 | 89,9 | -1,6 | -2,6 |
| Q2 | 90,4 | 0,5 | -3,3 |
| Q3 | 90,2 | -0,2 | -4,1 |
| Q4 | 94,3 | 4,5 | 3,1 |
| 2007 Q1 | 95,8 | 1,6 | 6,5 |
| Q2 | 97,1 | 1,4 | 7,4 |
| Q3 | 97,5 | 0,4 | 8,1 |
| Q4 | 94,6 | -2,9 | 0,4 |
| 2008 Q1 | 100,0 | 5,7 | 4,5 |
| Q2 | 101,3 | 1,3 | 4,3 |
| Q3 | 101,5 | 0,2 | 4,2 |
| Q4 | 97,4 | -4,0 | 3,0 |
| 2009 Q1 | 96,2 | -1,2 | -3,8 |
| Q2 | 101,3 | 5,3 | 0,0 |
| Q3 | 101,4 | 0,1 | -0,1 |
| Q4 | 104,1 | 2,6 | 6,8 |
| 2010 Q1 | 108,2 | 4,0 | 12,5 |
| Q2 | 102,7 | -5,1 | 1,4 |
| Q3 | 100,1 | -2,5 | -1,3 |
| Q4 | 99,3 | -0,8 | -4,6 |
| 2011 Q1* | 99,2 | -0,1 | -8,4 |
| Q2* | 99,0 | -0,2 | -3,6 |
| Q3* | 95,1 | -3,9 | -5,0 |
| Q4* | 95,2 | 0,1 | -4,1 |
| 2012 Q1* | 92,4 | -2,9 | -6,9 |
| Q2* | 91,6 | -0,9 | -7,5 |
| Q3* | 85,9 | -6,2 | -9,7 |
| Q4* | 90,8 | 5,7 | -4,6 |
| 2013 Q1* | 80,9 | -10,9 | -12,4 |
| Q2* | 83,3 | 3,0 | -9,1 |
| Q3 | 84,0 | 0,8 | -2,2 |
| $Q4^1$ | 82,5 | -1,8 | -9,1 |

2008 = 100,0

¹ Provisional estimates.

*Data from 2011 up to second quarter of 2013 has revised due to the revision in weighting of group B-S

| | 2012 Q4 | 2013 Q1 | 2013 Q2 | 2013 Q3 | 2013 Q4 |
|-------------------------------|---------|---------|---------|---------|---------|
| European Union (28 countries) | 1,4 | 2,3 | 1,4 | 1,2 | 1,6 |
| Belgium | 2,6 | 2,7 | 2,3 | 2,2 | 1,6 |
| Bulgaria | 8,4 | 4,5 | 3,2 | 2,6 | 4,0 |
| Czech Republic ² | 1,3 | 5,5 | 1,5 | -2,9 | 0,1 |
| Denmark | 1,4 | 1,0 | 1,4 | 0,7 | 0,9 |
| Germany | 3,5 | 3,9 | 2,1 | 2,1 | 2,2 |
| Estonia | 6,7 | 8,1 | 7,8 | 8,1 | 7,7 |
| Ireland | 0,1 | 0,4 | 0,4 | -1,3 | 0,4 |
| Greece | -3,3 | -10,4 | -7,5 | -2,1 | -4,1* |
| Spain | -4,4 | -1,4 | -0,8 | -0,1 | 3,7 |
| France | 2,1 | 1,6 | 1,9 | 1,7 | 1,7 |
| Croatia ² | 1,8 | 4,1 | -0,6 | 0,3 | 0,2 |
| Italy | 1,6 | 2,6 | 0,9 | 0,6 | 1,4 |
| Cyprus | -2,1 | -2,0 | -6,0 | -6,9 | -6,7 |
| Latvia | 3,9 | 4,6 | 4,3 | 5,5 | 5,7 |
| Lithuania | 3,4 | 4,4 | 5,9 | 6,0 | 5,8 |
| Luxembourg | 2,5 | 5,9 | 2,3 | 1,7 | 2,9 |
| Hungary | 4,6 | 4,9 | 3,5 | 2,9 | 4,2 |
| Malta ² | 3,7 | 5,2 | 2,4 | 2,6 | 0,7 |
| Netherlands | 0,6 | 1,9 | 1,9 | 1,7 | 2,6 |
| Austria | 3,8 | 3,6 | 1,9 | 4,3 | 2,0 |
| Poland | 1,8 | 3,8 | 2,0 | 2,1 | 3,8 |
| Portugal | -6,1 | -1,7 | 1,2 | -0,7 | 0,5 |
| Romania | 7,6 | 8,5 | 6,0 | 4,2 | 3,2 |
| Slovenia | -1,6 | -3,8 | -5,9 | -0,4 | 2,2 |
| Slovakia | 4,0 | 5,0 | 2,4 | 1,9 | 0,5 |
| Finland | 4,1 | 3,3 | 1,7 | 1,8 | 2,3 |
| Sweden | 3,1 | 2,6 | 2,1 | 2,2 | 2,0 |
| United Kingdom | -0,8 | 1,4 | 0,9 | 0,5 | 0,5 |

Table 3: Annual change rate of the Index of Wages for the branches B-S in EE1Working days adjusted but not seasonally adjusted data

¹ Revised data.

² Not working days adjusted data.

* Provisional estimates.

| General Purpose of the index – Definitions | 2008=100,0 The purpos Index in cal hours worke and overtin (Christmas not regularly | METHODOLOGICAL NOTES of Wages in the Sectors B-S is a quarterly index with base year 00. e of the index is to measure the wages in the branches B-S. The culated on the basis of the gross earnings in comparison with the ed. Gross earnings include salaries and wages (regular payments me payments), bonuses and extra extraordinary bonuses and Easter bonuses, holiday pay and any other king of bonuses y paid), as well as payments for non working days (e.g. holidays, idays, maternity leave, child benefits, severance payments, etc). |
|---|---|--|
| Legal Framework | implementa and of the C | of Wages in the Sectors B-S is compiled in the framework of the tion of the Regulation (EC) 450/2003 of the European Parliament Council on the compilation of the Labour cost index. |
| Reference period | Quarter | |
| Base year | 2008=100,0 | |
| Statistical | The new Eu | rrostat classification of economic activities, NACE Rev.2, is used. |
| Classification | a | |
| Geographical | Greece tota | |
| coverage Sectors of economic activity | Sectors of Economic Activity by | Description |
| | NACE Rev. 2 | 2 |
| | | |
| | В | Mining and quarrying |
| | B | Mining and quarrying Manufacturing |
| | С | Manufacturing |
| | C D | Manufacturing Electricity, gas, steam and air conditioning |
| | С | Manufacturing |
| | C D | Manufacturing Electricity, gas, steam and air conditioning Water supply, sewerage, waste management and remediation |
| | C D E | Manufacturing Electricity, gas, steam and air conditioning Water supply, sewerage, waste management and remediation activities Construction Wholesale and Retail Trade, Repair of Motor Vehicles and |
| | C D E F | Manufacturing Electricity, gas, steam and air conditioning Water supply, sewerage, waste management and remediation activities Construction Wholesale and Retail Trade, Repair of Motor Vehicles and Motorcycles |
| | C D E F G | Manufacturing Electricity, gas, steam and air conditioning Water supply, sewerage, waste management and remediation activities Construction Wholesale and Retail Trade, Repair of Motor Vehicles and Motorcycles Transportation and Storage |
| | C D F G H | Manufacturing Electricity, gas, steam and air conditioning Water supply, sewerage, waste management and remediation activities Construction Wholesale and Retail Trade, Repair of Motor Vehicles and Motorcycles Transportation and Storage Activities Accommodation Services and Food Services |
| | C D F G H I | Manufacturing Electricity, gas, steam and air conditioning Water supply, sewerage, waste management and remediation activities Construction Wholesale and Retail Trade, Repair of Motor Vehicles and Motorcycles Transportation and Storage Activities Accommodation Services and Food Services Information and Communication |
| | C D F G H I J K | Manufacturing Electricity, gas, steam and air conditioning Water supply, sewerage, waste management and remediation activities Construction Wholesale and Retail Trade, Repair of Motor Vehicles and Motorcycles Transportation and Storage Activities Accommodation Services and Food Services Information and Communication Financial and insurance activities |
| | C D F G H I J | Manufacturing Electricity, gas, steam and air conditioning Water supply, sewerage, waste management and remediation activities Construction Wholesale and Retail Trade, Repair of Motor Vehicles and Motorcycles Transportation and Storage Activities Accommodation Services and Food Services Information and Communication Financial and insurance activities Real Estate |
| | C D F G H J K L | Manufacturing Electricity, gas, steam and air conditioning Water supply, sewerage, waste management and remediation activities Construction Wholesale and Retail Trade, Repair of Motor Vehicles and Motorcycles Transportation and Storage Activities Accommodation Services and Food Services Information and Communication Financial and insurance activities Real Estate Professional, scientific and technical activities |
| | C D F G H I J K L M | Manufacturing Electricity, gas, steam and air conditioning Water supply, sewerage, waste management and remediation activities Construction Wholesale and Retail Trade, Repair of Motor Vehicles and Motorcycles Transportation and Storage Activities Accommodation Services and Food Services Information and Communication Financial and insurance activities Real Estate Professional, scientific and technical activities Administrative and support service activities |
| | C D F G H J K L M N | Manufacturing Electricity, gas, steam and air conditioning Water supply, sewerage, waste management and remediation activities Construction Wholesale and Retail Trade, Repair of Motor Vehicles and Motorcycles Transportation and Storage Activities Accommodation Services and Food Services Information and Communication Financial and insurance activities Real Estate Professional, scientific and technical activities Administrative and support service activities Public Administration and Defence; Compulsory Social Security |
| | C D F G H I J K L M N O P | Manufacturing Electricity, gas, steam and air conditioning Water supply, sewerage, waste management and remediation activities Construction Wholesale and Retail Trade, Repair of Motor Vehicles and Motorcycles Transportation and Storage Activities Accommodation Services and Food Services Information and Communication Financial and insurance activities Real Estate Professional, scientific and technical activities Administrative and support service activities Public Administration and Defence; Compulsory Social Security Education |
| | C D F G H I J K L M N O P Q | Manufacturing Electricity, gas, steam and air conditioning Water supply, sewerage, waste management and remediation activities Construction Wholesale and Retail Trade, Repair of Motor Vehicles and Motorcycles Transportation and Storage Activities Accommodation Services and Food Services Information and Communication Financial and insurance activities Real Estate Professional, scientific and technical activities Administrative and support service activities Public Administration and Defence; Compulsory Social Security Education Human Health and Social Work Activities |
| | C D F G H J K L M N O P Q R | Manufacturing Electricity, gas, steam and air conditioning Water supply, sewerage, waste management and remediation activities Construction Wholesale and Retail Trade, Repair of Motor Vehicles and Motorcycles Transportation and Storage Activities Accommodation Services and Food Services Information and Communication Financial and insurance activities Real Estate Professional, scientific and technical activities Administrative and support service activities Public Administration and Defence; Compulsory Social Security Education Human Health and Social Work Activities Arts, Entertainment and Recreation |
| | C D F G H I J K L M N O P Q | Manufacturing Electricity, gas, steam and air conditioning Water supply, sewerage, waste management and remediation activities Construction Wholesale and Retail Trade, Repair of Motor Vehicles and Motorcycles Transportation and Storage Activities Accommodation Services and Food Services Information and Communication Financial and insurance activities Real Estate Professional, scientific and technical activities Administrative and support service activities Public Administration and Defence; Compulsory Social Security Education Human Health and Social Work Activities |