Piraeus, November 1, 2018

PRESS RELEASE

SURVEY ON ACTS OF ADOPTION, 2017

The Hellenic Statistical Authority (ELSTAT) announces the data of the Survey on Adoptions, with reference year the year 2017.

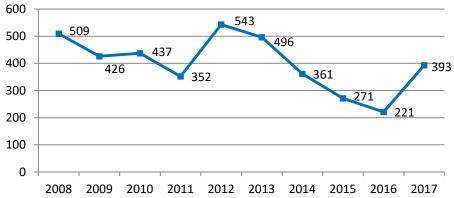
On the basis of available survey data, in 2017, the total number of acts of adoptions amounted to 393, recording an 77.8% increase in comparison with 2016 when the number of acts of adoption was 221.

The biggest increase, in absolute values, was recorded in Nisia Aigaiou, Kriti (93.8%) and in Attiki (93.2%) (Table 1, Graph 2).

Table 1. Acts of adoption by NUTS 1 Regions, 2016 and 2017

Regions	2016	2017	Change (%) 2017/2016
Attiki	103	199	93.2
Nisia Aigaiou, Kriti	16	31	93.8
Voreia Ellada	73	120	64.4
Kentriki Ellada	29	43	48.2
Total	221	393	77.8

Graph 1. Acts of adoption, 2008-2017



<u>Information</u>

Division of Social Statistics
Section of Health and Social Security and Protection Statistics
Apostolou Vicky, Konstantinos Giasafakis
Tel: +30 213 135 2762, Fax: +30 213 135 2763

E-mail: social stat@statistics.gr

■ Kentriki Ellada ■ Voreia Ellada ■ Nisia Aigaiou,Kriti Attiki

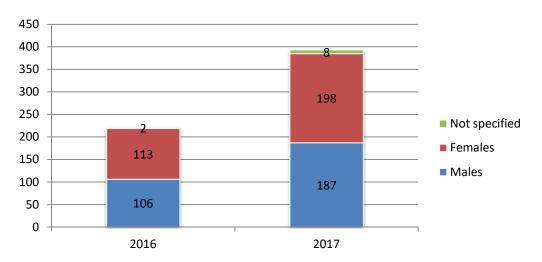
Graph 2. Acts of adoption by NUTS 1 Regions, 2016 and 2017

On the basis of available survey data, in 2017 the adoptions of females amounted to 198 while the adoptions of males to 187, recording an increase of 75.2% and 76.4%, respectively in comparison with 2016. (Table 2, Graph 3).

Table 2. Acts of adoption by gender of adoptees, 2016 and 2017

Gender	2016	2017	Change (%) 2017/2016
Males	106	187	76.4
Females	113	198	75.2
Not specified	2	8	300.0
Total	221	393	77.8

Graph 3. Acts of adoption by gender of adoptees, 2016 and 2017

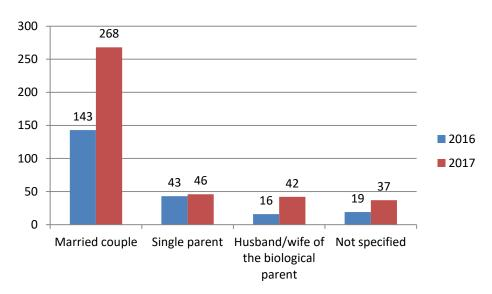


The adoptive parents are mostly married couples (husband and wife) (Table 3, Graph 4). In 2017, the adoptions by married couples increased by 87.4% in comparison with 2016. The biggest increase, 162.5%, was recorded for adoptions by parents who represent husband/wife of the biological parent.

Table 3. Acts of adoption by type of adoptive parents, 2016 and 2017

Type of adoptive parents	2016	2017	Change (%) 2017/2016
Married couple	143	268	87.4
Single parent	43	46	6.9
Husband/wife of the biological parent	16	42	162.5
Not specified	19	37	94.7
Total	221	393	77.8

Graph 4. Acts of adoption by type of adoptive parents, 2016 and 2017

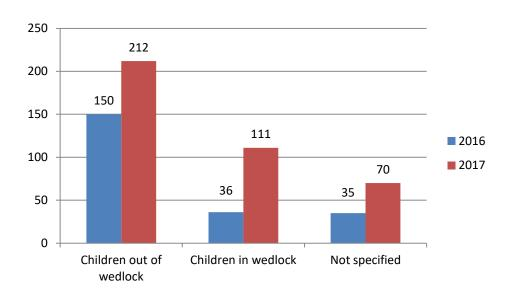


As regards the legal status of the biological parents of the adoptees, on the basis of the available data it is observed that most of the adoptees are children out of wedlock (Table 4, Graph 5). The biggest increase observed in the number of adoptions in 2017 compared with 2016 was for children in wedlock, by 208.3%.

Table 4. Acts of adoption by legal status of the biological parents of the adoptees, 2016 and 2017

Legal status	2016	2017	Change (%) 2017/2016
Children out of wedlock	150	212	41.3
Children in wedlock	36	111	208.3
Not specified	35	70	100.0
Total	221	393	77.8

Graph 5. Acts of adoption by legal status of the biological parents of the adoptees, 2016 and 2017

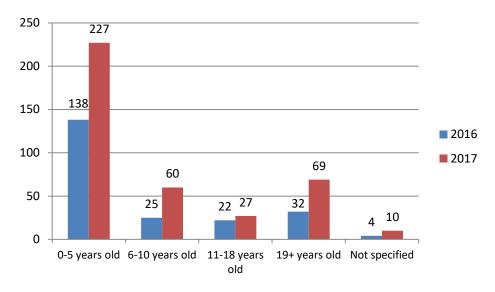


As regards the age of the adoptees, in 2017, the majority of acts of adoption (57.8%) refer to children belonging to the age group 0-5 years old (Table 5, Graph 6). The biggest increase, in absolute values, in 2017 compared with 2016, is observed in the age group 6-10 years old (140.0%).

Table 5. Acts of adoptions by age group of adoptees, 2016 and 2017

Age group	2016	2017	Change (%) 2017/2016
0-5 years old	138	227	64.5
6-10 years old	25	60	140.0
11-18 years old	22	27	22.7
≥19 years old	32	69	115.6
Not specified	4	10	150.0
Total	221	393	77.8

Graph 6. Acts of adoption by age group of adoptees, 2016 and 2017



EXPLANATORY NOTES

Survey on acts of adoption

The number of acts of adoption is based on the judicial decisions recorded throughout Greece during one calendar year, by NUTS 1 Region, gender, age group, category of adopters and legal status of the adoptees.

Reference period

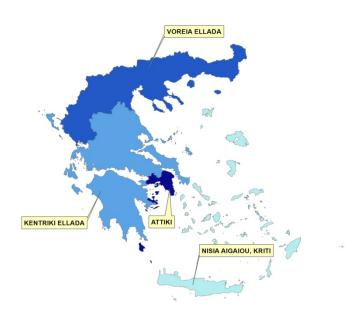
The survey results refer to the period January-December 2017.

Coverage

Greece total.

NUTS 1 Regions in Table 1 are further broken down as follows:

- "Attiki"
- "Nisia Aigaiou, Kriti" includes islands of Voreio Aigaio, islands of Notio Aigaio and Kriti
- "Voreia Ellada" includes Anatoliki Makedonia and Thraki, Kentriki Makedonia, Dytiki Makedonia and Ipeiros.
- "Kentriki Ellada" includes Thessalia, Dytiki Ellada, Kentriki Ellada, Peloponnisos and Ionia Nisia.



Maps of 4 NUTS 1 Regions of Greece

Methodology

The survey is a census survey and the data derive from the National Register of Adoptions of the National Centre for Social Solidarity (EKKA).

The category "unspecified" includes adoptions for which basic information is available but the specific variable is missing.

References

More information on the Survey on Acts of Adoption can be found on the website of ELSTAT at the following link: http://www.statistics.gr/en/statistics/-/publication/SHE33/-