Piraeus, July 10, 2018



PRESS RELEASE

ISSUING OF MOTOR VEHICLE LICENSES: JUNE 2018

The Hellenic Statistical Authority announces that in June 2018, 20,469 road motor cars (both new and used from abroad) were put into circulation for the first time, recording an 28.4% increase compared with the corresponding month of 2017 when the number of road motor cars was 15,945. In June 2017, a 28.2% increase had been observed in comparison with the corresponding month of 2016 (Table 1, Graphs 1,2,3,5). A total number of 13,168 new cars were put into circulation in June 2018 compared with 10,809 in June 2017, recording a 21.8% increase.

The new motorcycles (over 50cc) that were put into circulation for the first time in June 2018 amounted to 5,301, against 4,236 in 2017, thus recording a 25.1% increase. In June 2017, a 21.4% decrease had been observed in comparison with the corresponding month of 2016 (Table 1, Graph 4). Out of the above motorcycles 4,849 were new, while the corresponding figure in June 2017 was 3.926, recording a 23.5% increase.

During the period January - June 2018, 108,957 road motor cars (both new and used from abroad) were put into circulation for the first time, representing an increase of 28.8% compared to the corresponding period of 2017 when the number of road motor cars was 84,590. During the period January - June 2017 an increase of 16.6% had been observed in comparison with the corresponding period of 2016 (Table 3, Graphs 6,7). Out of the above number of road motor cars that were put into circulation, from January to June 2018, 66,108 were new, while the corresponding number during the respective period of 2017 was 54,107, recording an increase of 22.2%.

During the period January - June 2018 the circulation of new motorcycles (over 50cc) amounted to 19,235 against 15,854 in 2017, thus representing a 21.3% increase. A decrease of 22.2% had been observed during the period January - June 2017 in comparison with the corresponding period of 2016 (Table 3, Graphs 6,7). A total number of 17,404 new motorcycles were put into circulation, from January to June 2018, compared with 14,364 during the corresponding period of 2017, recording a 21.2% increase.

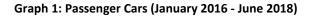
Information:

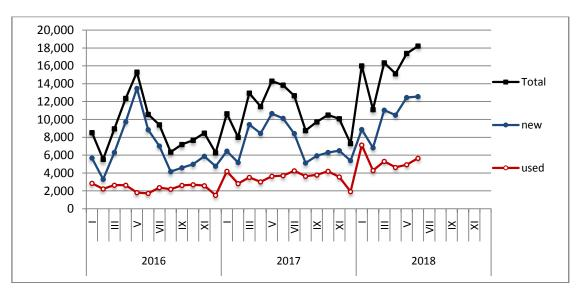
Trade and Services Statistics Division Transport, Communications and Mass Media Section Konstantinos Menexes Tel: +30 213 135 2500 FAX: +30 213 135 2496 E-mail : k.menexes@statistics.gr

	Tabl	e 1. Road	motor veh	icles, bot	h new and	l used, put	: into circu	lation for t	the first tir	ne in Gre	ece: June	2016 - 201	8		
June						Change (%)									
		2016			2017			2018			2017/2016	;		2018/2017	
Category of Road Motor Vehicles	Total	New	Used	Total	New	Used	Total	New	Used	Total	New	Used	Total	New	Used
						G	reece, total								
Road Motor Vehicles,total	17,821	14,619	3,202	20,181	14,735	5,446	25,770	18,017	7,753	13.2%	0.8%	70.1%	27.7%	22.3%	42.4%
1. Road motor cars	12,434	9,583	2,851	15,945	10,809	5,136	20,469	13,168	7,301	28.2%	12.8%	80.1%	28.4%	21.8%	42.2%
Passenger Cars	10,577	8,856	1,721	13,841	10,136	3,705	18,219	12,566	5,653	30.9%	14.5%	115.3%	31.6%	24.0%	52.6%
Buses	10,577	40	73	88	10,130	73	136	12,500	118	-22.1%	-62.5%	0.0%	54.5%	20.0%	61.6%
Lorries	1,744	687	1,057	2,016	658	1,358	2,114	584	1,530	15.6%	-4.2%	28.5%	4.9%	-11.2%	12.7%
2. Motorcycles > 50 cc	5,387	5,036	351	4,236	3,926	310	5,301	4,849	452	-21.4%	-22.0%	-11.7%	25.1%	23.5%	45.8%
				1	1		cture of Atti							I	
Road Motor Vehicles,total	9,401	8,494	907	10,393	8,688	1,705	12,779	10,234	2,545	10.6%	2.3%	88.0%	23.0%	17.8%	49.3%
1. Road motor cars	7,589	6,707	882	8,845	7,181	1,664	10,876	8,390	2.400	16.6%	7.1%	88.7%	23.0%	16.8%	49.4%
1. Road motor cars	7,569	6,707	002	0,045	7,101	1,004	10,870	8,390	2,486	10.0%	7.1%	00.7%	23.0%	10.0%	49.4%
Passenger Cars	6,974	6,330	644	8,099	6,756	1,343	10,221	8,108	2,113	16.1%	6.7%	108.5%	26.2%	20.0%	57.3%
Buses	39	11	28	27	5	22	40	2	38	-30.8%	-54.5%	-21.4%	48.1%	-60.0%	72.7%
Lorries	576	366	210	719	420	299	615	280	335	24.8%	14.8%	42.4%	-14.5%	-33.3%	12.0%
2. Motorcycles > 50 cc	1,812	1,787	25	1,548	1,507	41	1,903	1,844	59	-14.6%	-15.7%	64.0%	22.9%	22.4%	43.9%

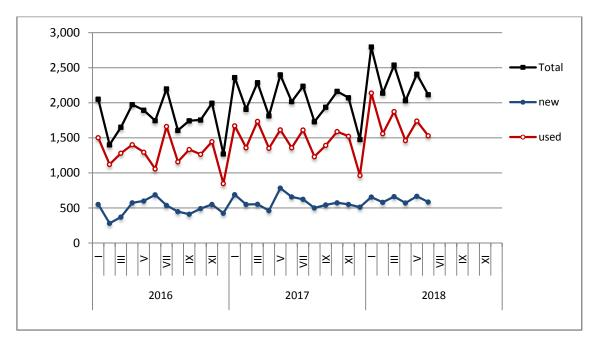
Table 2. Road motor vehicles, both new and used, put into circulation for the first time in Greece: July 2016 - June 2018

	Average Jul. 2016 - Jun. 2017						Change (%) Average Jul. 2017 - Jun. 2018 / Average Jul. 2016 - Jun. 2017				
Category of Road Motor Vehicles				Average	e Jul. 2017 -	Jun. 2018					
	Total	New	Used	Total	New	Used	Total	New	Used		
Greece, total											
Road Motor Vehicles,total	15,046	10,443	4,603	17,926	11,589	6,337	19.1%	11.0%	37.7%		
1. Road motor cars	11,748	7,372	4,376	15,006	8,932	6,074	27.7%	21.2%	38.8%		
Passenger Cars	9,713	6,811	2,902	12,770	8,330	4,440	31.5%	22.3%	53.0%		
Buses	89	15	74	100	17	83	12.4%	13.3%	12.2%		
Lorries	1,946	546	1,400	2,136	585	1,551	9.8%	7.1%	10.8%		
2. Motorcycles > 50 cc	3,298	3,071	227	2,920	2,657	263	-11.5%	-13.5%	15.9%		

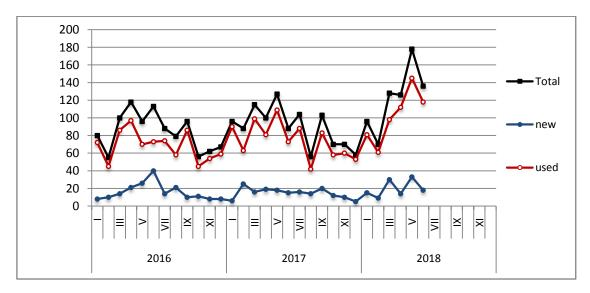




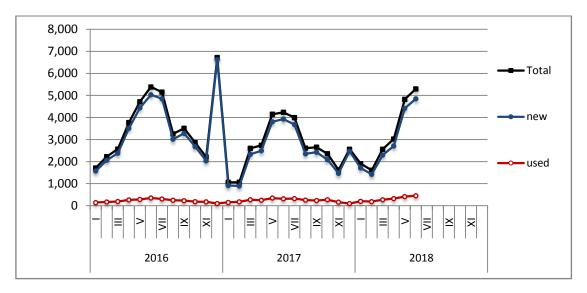
Graph 2: Lorries (January 2016 - June 2018)



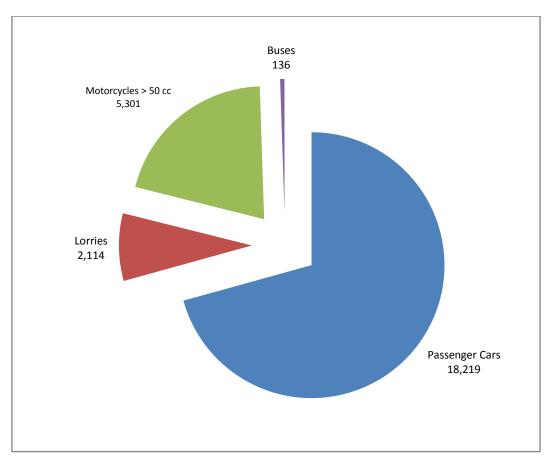
Graph 3: Buses (January 2016 - June 2018)





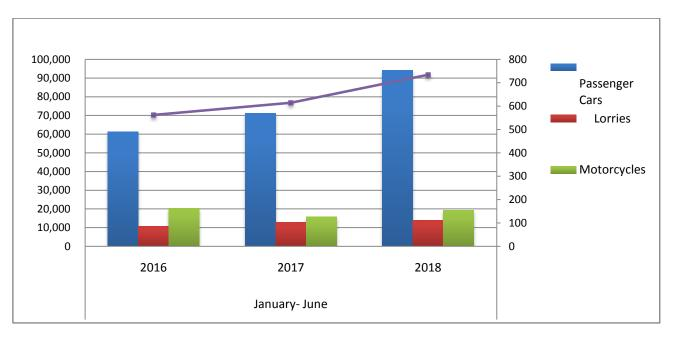


Graph 5: New Registrations of Motor Vehicles (June 2018)



Ta	ble 3. Roa	d motor	vehicles, b	oth new a	and used,	put into o	circulation	for the fi	rst time ir	Greece:	Jan. 201	L6 - Jun. 2	2018		Table 3. Road motor vehicles, both new and used, put into circulation for the first time in Greece: Jan. 2016 - Jun. 2018									
	January- June					Change (%)																		
		2016			2017			2018		2	2017/2016		2	2018/2017										
Category of Road Motor Vehicles	Total	New	Used	Total	New	Used	Total	New	Used	Total	New	Used	Total	New	Used									
						Greece	, total																	
Road Motor Vehicles,total	92,918	69,550	23,368	100,444	68,471	31,973	128,192	83,512	44,680	8.1%	-1.6%	36.8%	27.6%	22.0%	39.7%									
1. Road motor cars	72,530	50,549	21,981	84,590	54,107	30,483	108,957	66,108	42,849	16.6%	7.0%	38.7%	28.8%	22.2%	40.6%									
Passenger Cars	61,252	47,371	13,881	71,195	50,315	20,880	94,205	62,272	31,933	16.2%	6.2%	50.4%	32.3%	23.8%	52.9%									
Buses	562	119	443	614	99	515	734	119	615	9.3%	-16.8%	16.3%	19.5%	20.2%	19.4%									
Lorries	10,716	3,059	7,657	12,781	3,693	9,088	14,018	3,717	10,301	19.3%	20.7%	18.7%	9.7%	0.6%	13.3%									
2. Motorcycles > 50 cc	20,388	19,001	1,387	15,854	14,364	1,490	19,235	17,404	1,831	-22.2%	-24.4%	7.4%	21.3%	21.2%	22.9%									
						Prefecture																		
Road Motor Vehicles, total	50,607	43,919	6,688	52,214	42,631	9,583	66,457	52,151	14,306	3.2%	-2.9%	43.3%	27.3%	22.3%	49.3%									
1. Road motor cars	42,544	35,997	6,547	45,762	36,387	9,375	58,254	44,253	14,001	7.6%	1.1%	43.2%	27.3%	21.6%	49.3%									
Passenger Cars	39,416	34,372	5,044	41,659	34,241	7,418	53,935	42,289	11,646	5.7%	-0.4%	47.1%	29.5%	23.5%	57.0%									
Buses	39,416 193	52	5,044	41,659	34,241 56	7,418	282	42,289	227	5.7%	-0.4%	9.2%	29.5%	-1.8%	47.4%									
Lorries	2,935	1,573	1,362	3.893	2.090	1,803	4,037	1,909	2,128	8.8% 32.6%	32.9%	9.2%	34.3%	-1.8%	47.4%									
LUTTICS	2,955	1,373	1,502	3,695	2,090	1,005	4,057	1,909	2,120	52.0%	52.9%	52.4%	5.7%	-0.7%	18.0%									
2. Motorcycles > 50 cc	8,063	7,922	141	6,452	6,244	208	8,203	7,898	305	-20.0%	-21.2%	47.5%	27.1%	26.5%	46.6%									

Graph 6. New Motor Vehicles Circulation Licenses: January 2016 - June 2018



Graph 7. New Registrations of Motor Vehicles January - June 2018

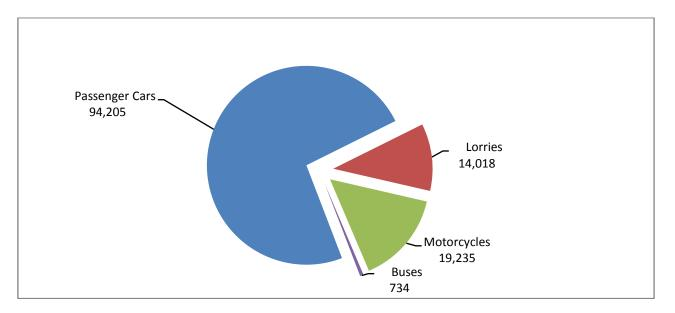


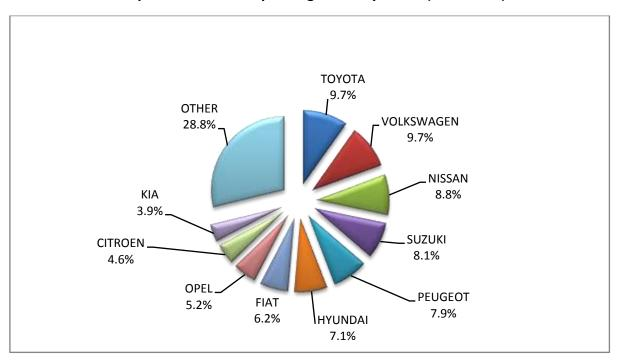
Table 4Sales of new and used passenger cars by make: June 2018 and January- June 2018

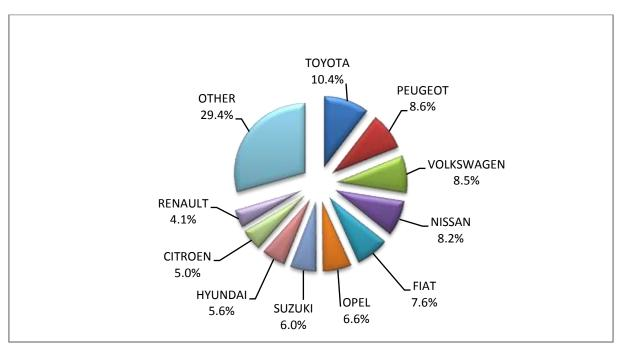
	Passenger cars							
Make	June		January- June					
	new	used	new .	used				
ALFA LANCIA	-	-	-	1				
ALFA ROMEO	51	43	313	218				
ASTON MARTIN	1	-	1	1				
AUDI	296	31	1,531	271				
AUSTIN	-	1	-	2/1				
AUTOBIANCHI	-	1	-	3				
BENTLEY	_	-	1	1				
BMW	304	51	1,535	304				
BRM	-	-	-	4				
CADILLAC	-	-	-	3				
CARAVANS INTERNATIONAL	-	-	_	1				
CHANGA CO	-	-	-	1				
CHEVROLET	_	102	-	544				
CHRYSLER	-	102	-	10				
CITROEN	581	202	3,138	1,286				
DACIA	245	19	792	111				
DACIA, RENAULT	-	-	-	1				
DAIHATSU	_	51	-	309				
DE TOMASO	_	-	-	1				
DETHLEFFS	-	11	-	26				
DODGE	-	-	-	20				
DR MOTOR		1	_	1				
FERRARI		-	-	5				
FIAT	776	391	4,759	2,166				
FIAT-IVECO	-	-		1				
FORD	322	356	2,382	2,134				
HONDA	55	116	325	556				
HYUNDAI	897	296	3,466	1,417				
ISUZU	-	-	-	1				
IVECO HOBBY	_	-	-	1				
JAGUAR	14	1	62	19				
JEEP	128	5	682	19				
KIA	486	77	1,926	405				
LADA	-	-		2				
LAMBORGHINI	-	_	_	1				
LANCIA	-	27	-	162				
LAND ROVER	28	14	101	100				
LEXUS	4	2	30	11				
LMC	-	-	1	-				
MARTIN	-	-	_	2				
MASERATI	1	_	3	3				
MAZDA	-	46	2	263				
MERCEDES	339	196	2,051	1,139				
MERCEDES Z.MANTOS	1	-	33	-,_00				
MG	-	-	-	2				
MINI	200	30	902	232				
MITSUBISHI	200	76	147	418				
MORGAN	-	1	-	2				

	Passenger cars						
Make	June		January- J	une			
	new	used	new	used			
NISSAN	1,101	385	5,116	2,026			
OPEL	658	702	4,092	4,103			
PEUGEOT	992	204	5,333	1,153			
PEUGEOT AUTO RIBEIRO	-	-	117	1			
PONTIAC	-	-	-	1			
PORSCHE	5	6	45	49			
RANGE ROVER	-	-	1	5			
RENAULT	402	246	2,526	1,407			
RIMOR, XGO, BLUCAMP, KENTUCKY CAMP, AHORN	-	-	1	-			
ROVER	-	-	-	1			
SAAB	-	1	-	8			
SEA / MOBILVETT	-	-	-	5			
SEAT	477	51	1,932	235			
SECMA	-	-	2	-			
SKODA	412	95	2,246	448			
SMART	68	234	345	1,429			
SSANGYONG	4	2	9	6			
SUBARU	3	5	26	40			
SUZUKI	1,013	202	3,750	1,163			
ТАТА	-	-	-	2			
TESLA MOTORS	1	-	2	1			
ΤΟΥΟΤΑ	1,225	1,136	6,491	6,374			
TRIUMPH	-	-	-	4			
VOLKSWAGEN	1,221	225	5,264	1,235			
VOLVO	233	11	791	75			
TOTAL	12,566	5,653	62,272	31,933			

Table 4 (cont)Sales of new and used passenger cars by make: June 2018 and January- June 2018

Graph 8. Sales of new passenger cars by make (June 2018)





Graph 9. Sales of new passenger cars by make (January - June 2018)

Table 5Sales of new and used lorries by make: June 2018 and January- June 2018

MakeBMWCADILLACCHEVROLETCHRYSLERCITROENDACIADAEWOODAFDAF TECMEC A.E.B.E.DAF A. & Ι. ΔΕΡΒΙΣΗ Ο.ΕDAF ΑΝΔΡΕΑΣ ΚΑΡΚΑΓΓΕΛΗΣDAF TAΞΙΑΡΧΟΥDAIHATSUDENNIS EAGLEDODGEFIATFIAT TAΞIAPXOYFIAT TAΞIAPXOY <tr< th=""><th colspan="8">Lorries</th></tr<>	Lorries							
Make	Jur	ne	Janu	ary- June				
	new	used	new	used				
BMW	-	-	-	2				
CADILLAC	-	-	-	1				
CHEVROLET	-	-	-	1				
	-	1	-	3				
CITROEN	46	47	215	306				
	10	3	42	15				
DAEWOO	-	1	-	1				
	-	23	6	189				
	1	-	2	-				
	-	-	1	-				
	-	1	-	1				
	-	-	1	-				
	-	-	-	4				
DENNIS EAGLE	-	-	-	1				
DODGE	-	-	-	5				
FIAT	65	188	538	1,277				
FIAT ΤΑΞΙΑΡΧΟΥ	2	-	2	-				
FIAT DYNA TRAILERS S.A.	-	-	2	-				
FIAT-IVECO	-	4	1	37				
FORD	123	160	631	1,049				
FORD A. KAOUSSIS SA	1	-	3	-				
FORD STATHIS	-	-	-	1				
GINAF	-	1	-	1				
GONOW	-	-	-	1				
GREAT WALL MOTOR	-	-	-	2				
HONDA	-	1	-	1				
HYUNDAI	-	4	1	37				

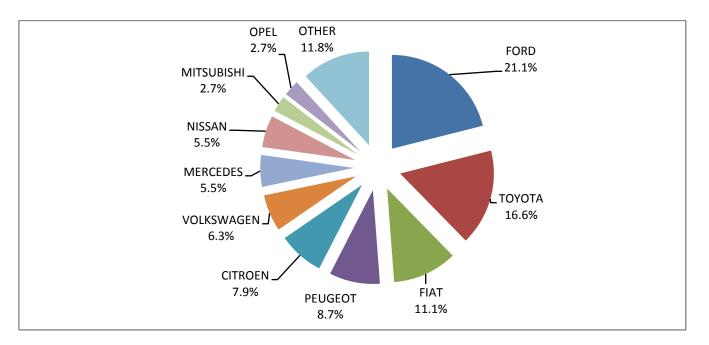
Table 5 (cont)Sales of new and used lorries by make: June 2018 and January- June 2018

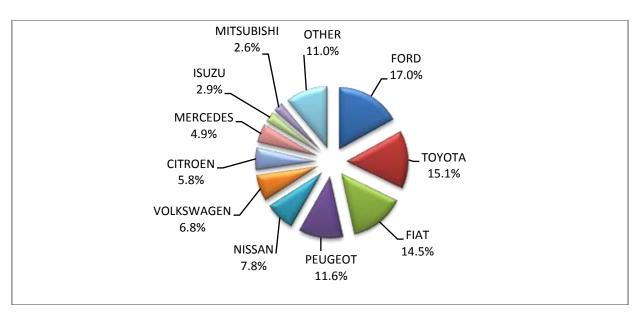
	Lorries						
Make	June	e	Januar	January- June			
	new	used	new	used			
INTRALL POLSKA	-	-	-	1			
ISUZU	11	17	107	116			
ΙSUZU ΗΦΑΙΣΤΟΣ ΣΤΕΦΑΝΟΣ	3	-	3	-			
ISUZU ΘΕΟΧΑΡΗΣ ΝΤΟΥΝΑΣ	1	-	1	-			
IVECO	-	22	8	128			
IVECO MAGIRUS	-	1	-	20			
IVECO SPA	-	-	-	3			
KIA	-	-	-	4			
LAND ROVER	-	1	-	8			
MAHINDRA	-	-	-	2			
MAN	-	58	9	359			
MAN A. KAOUSSIS SA	-	-	10	-			
MAN DYNA TRAILERS S.A.	-	-	5	-			
ΜΑΝ Β.ΚΑΡΑΒΙΑΣ & Ε.ΞΕΝΙΟΣ - ΚΑΞΕΚΩ Ο.Ε	-	-	1	-			
ΜΑΝ ΕΥΓΕΝΕΙΑΔΟΥ ΜΑΡΙΑ & ΣΙΑ Ο.Ε.	-	-	3	-			
ΜΑΝ ΖΑΚΟΣ GROUP A.B.E.E.	-	-	2	-			
MAZDA	-	32	2	190			
MERCEDES	32	355	183	2,266			
MERCEDES Α&Ι ΔΕΡΒΙΣΗΣ	-	-	-	2			
MERCEDES A. KAOUSSIS SA	2	-	21	-			
MERCEDES CONTRUCK MECHANICA	2	-	2	-			
MERCEDES DENNIS EAGLE	-	1	-	1			
MERCEDES DYNA TRAILERS S.A.	4	-	28	-			
MERCEDES F.X. MEILLER	-	-	-	1			
MERCEDES RAUSCH GMBH & CO KG	-	-	-	1			
MERCEDES SMYRLIADIS	-	-	1	-			
MERCEDES ΘΕΟΧΑΡΗΣ ΝΤΟΥΝΑΣ	6	-	17	-			
MERCEDES Σ.ΜΑΡΚΕΤΟΣ - Κ.ΤΑΛΑΡΟΣ ΕΠΕ	-	-	1	-			
MERCEDES TAEIAPXOY	-	-	1	-			
MERCEDES ΤΣΙΛΙΜΠΑΡΗΣ ΣΠ. & ΣΙΑ Ε.Ε.	-	-	1	-			
MITSUBISHI	16	48	97	388			
MITSUBISHI DYNA TRAILERS S.A.	-	-	1	-			
MITSUBISHI NEXTRA EVOLUTION	1	-	1	-			
MITSUBISHI A. KAOUSSIS SA	-	-	2	-			
NISSAN	32	101	289	685			
NISSAN THEODORIDIS TANK S.M.P.C.	-	-	3	-			
NISSAN ΝΤΟΥΝΑΣ ΘΕΟΧΑΡΗΣ	-	-	1	-			
OAF	-	2	-	3			
OPEL	16	74	83	506			
PEUGEOT	51	42	430	282			
PFAU	-	-	-	3			
PIAGGIO	5	8	13	30			
PIAGGIO NEXTRA EVOLUTION	-	-	1	-			

Table 5 (cont)Sales of new and used lorries by make: June 2018 and January- June 2018

	Lorries						
Make	Jui	ne	Janu	ary- June			
	new	used	new	used			
PIAGGIO & C SPA A. KAOUSSIS SA	3	-	4	-			
PSAUS	-	-	-	1			
RAM	-	-	-	1			
RENAULT	10	92	97	604			
RENAULT ΑΡΜΑ ΠΑΝΤΕΛΙΔΗΣ	-	-	-	1			
SCAM SRL	-	-	-	1			
SCANIA	-	27	5	235			
SCANIA A. KAOUSSIS SA	5	-	5	-			
SEAT	-	2	-	8			
SKODA	-	3	-	35			
SSANGYONG	1	1	1	4			
STEYER	-	-	-	2			
SUZUKI	-	3	-	6			
ТАТА	-	-	-	2			
TERBERG	-	-	-	1			
ΤΟΥΟΤΑ	97	61	563	407			
VOLKSWAGEN	37	83	254	613			
VOLKSWAGEN ΘΕΟΧΑΡΗΣ ΝΤΟΥΝΑΣ	1	-	1	-			
VOLVO	-	60	12	444			
VOLVO A. KAOUSSIS SA	-	-	1	-			
VOLVO DYNA TRAILERS S.A.	-	-	1	-			
VOLVO Α. & Ι. ΔΕΡΒΙΣΗ Ο.Ε	-	-	1	-			
Α. & Ι. ΔΕΡΒΙΣΗ Ο.Ε.	-	1	-	1			
ΠΑΠΑΔΑΚΗ ΑΦΟΙ ΑΒΕΤΕ	-	1	-	1			
TOTAL	584	1,530	3,717	10,301			

Graph 10. Sales of new lorries by make (June 2018)





Graph 11. Sales of new lorries by make (January - June 2018)

Table 6Sales of new and used buses by make: June 2018 and January- June 2018

	Buses						
Make	June		Januar	y- June			
	new	used	new	used			
BOVA	-	3	1	29			
DAF	-	-	-	1			
EVOBUS	-	2	-	12			
FIAT	-	1	-	6			
FIAT IVECO	-	3	-	5			
FORD	1	1	5	13			
GULERYUZ	-	1	-	1			
IRISBUS	-	-	-	1			
IRIZAR	-	-	-	1			
ISUZU	-	-	1	1			
IVECO	-	2	1	8			
IVECO NIKAS	-	-	1	-			
KASSBOHRER	-	1	-	2			
MAGYAR	-	-	-	1			
MAN	-	19	-	44			
MAN/NEOPLAN	-	1	2	1			
MERCEDES	3	61	14	328			
MERCEDES ERMISBUS	-	-	11	-			
MERCEDES CENTO BUS	-	-	1	-			
MERCEDES ERDUMAN	1	-	7	1			
MERCEDES ERMISBUS	3	-	3	-			
MERCEDES NIKAS	1	1	25	1			
MERCEDES PAPADAKIS	-	-	8	-			
MERCUS	-	-	-	1			
NEOPLAN	-	6	5	26			
OPEL	9	-	12	-			
OTOKAR	-	-	1	2			

Table 6 (cont)Sales of new and used buses by make: June 2018 and January- June 2018

	Buses							
Make	June		January- June					
	new	used	new	used				
PEUGEOT	-	-	-	1				
RENAULT	-	1	-	8				
SCANIA	-	3	-	18				
SCANIA HIGER	-	-	4	-				
SETRA	-	7	12	54				
TEMSA	-	1	3	20				
VAN HOOL	-	-	-	9				
VOLKSWAGEN	-	3	-	11				
VOLVO	-	1	-	6				
VOLVO IRIZAR	-	-	2	-				
XIAMEN KING LONG	-	-	-	3				
TOTAL	18	118	119	615				

Graph 12. Sales of new buses by make (January -June 2018)

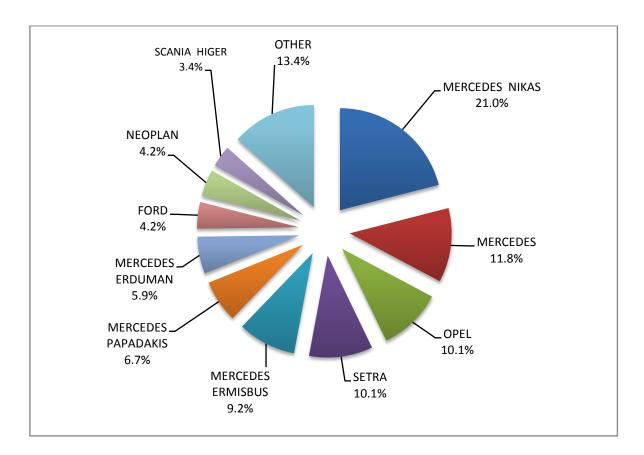


Table 7
Sales of new and used motorcycles by make or manufacturer: June and January- June 2018

		Motor	cycles		
Make	Jur	ne	January- June		
	new	used	new	used	
AEON MOTOR	-	-	2	-	
AGUSTA	-	-	-	1	
AIE	-	-	-	1	
APRILIA	4	9	19	70	
APRILIA, DERBI, GILERA di Piaggio & C. S.p.A.	1	-	1	-	
ARCTIC CAT, MASSEY FERGUSON	-	-	-	2	
ASKOLL	-	_	1	-	
BAJAJ	3	-	14	-	
BAROSSA MOTOR	-	1	-	1	
BASHAN	1	-	3	1	
BASHAN, AMGroup, AMGroup Bike, DON, IRBIS, WORKER BEAR, Nomik ATV 2	11	_	11		
BASHAN, AMGIOUP, AMGIOUP BIKE, DON, INBIS, WORKER BEAR, NORM ATV 2	11		11		
BENELLI	-	-		-	
BENZHOU	34	1	141	3	
	-	2	- 30	4	
BETA	1	-		1	
	76	8	397	63	
BOMBARDIER RECREATIONAL PRODUCTS ING (BRP)	2	3	4	5	
BRIXTON	13	-	50	-	
BUYANG	1	-	1	-	
CASALINI	-	-	-	1	
СЕМОТО	6	-	13	2	
CFMOTO, GOES	19	-	19	-	
CFMOTO, MONDIAL, DERRACE	-	1	-	1	
CG	-	-	6	-	
DAELIM	3	-	29	5	
DAYANG, DAYTONA	1	-	3	-	
DAYANG, DAYTONA MOTORS, NIPPONIA	-	-	2	-	
DAYANG, DAYTONA MOTORS, NIPPONIA, KUBA	82	1	329	3	
DAYANG, DAYTONA MOTORS, NIPPONIA, SALCANO	353	3	1,345	4	
DAYTONA	5	-	23	1	
DAZON	1	-	1	-	
DERBI	-	-	3	-	
DONGFENG	-	-	1	-	
DUCATI	30	2	105	10	
EAGLE MOTORSPORTS	-	-	-	1	
E-TON	-	1	-	1	
EVA, EMBUGGY, VINTAGE, EVANGEL	6	-	6	2	
FULU, LICHI	1	-	1	-	
GAGIVA MOTOR	-	1	-	1	
GAS GAS	_	-	-	1	
GILERA	_	1	-	9	
HAOJIAN, ZONTES, TAYO, Sharpon, IFINO, KIDEN, ZHONGYU, CUBTOM, DIYUN,		1		J	
NAMIN, TIM DERVI, VUKA, THUMP, RIPPER	1	-	15	-	
HAOJIANG, SENKE, ZONTES, TAYO, YINGZHI	-	-	1	-	
HAOJIANG, SENKE, ZONTES, TAYO, YINGZHI, KIDEN, TANNY, ZHONGYU, RIPPER,					
FNX, RAFINZ, MONDIAL, FERRO, GB MOTORS	1	-	3	-	
HAOJIANG, SENKE, ZONTES, TAYO, YINGZHI, KIDEN, TANNY, ZHONGYU, RIPPER,					
REVATTO, ZIPP, RAFINZ	-	-	5	-	
HARLEY DAVIDSON	13	5	56	26	
HESHAN, GOUJI, NANLIAN, MOTORCYCLE INDUSTRY, ORCAL, AJS, HERALD	-	-			
MOTOR COMPANY, MACBOR, MOTOBI	-	-	2	-	

 Table 7 (cont)

 Sales of new and used motorcycles by make or manufacturer: June and January- June 2018

Make	Motorcycles			
	June		January- June	
	new	used	new	used
HONDA	511	74	1,949	326
HSUN	-	-	-	1
HSUN, HISUN, APACHI, ICHIBAN, INCA, FAST POWER, Q-MOTO, EMU	1		1	-
HSUN, HISUN, APACHI, ICHIBAN, INCA, FAST POWER, Q-MOTO, EMU, FORSAGE,				-
NISSAMARAN, LAPO MOTORS, STELS	3	-	3	-
HSUN, HISUN, APACHI, Mx, MASAI, HYTRACK, TRAPPER, PUMAREX, ASYAMOTOR, DAYTONA MOTORS, GEON, KRAL	2	-	3	-
HSUN, HISUN, APACHI, Mx, MASAI, HYTRACK, TRAPPER, PUMAREX, GEON, ASYAMOTOR, DAYTONA MOTORS, KRAL	35	-	84	-
HUSABERG	_	1	_	3
HUSQVARNA	4	_	16	2
HYOSUNG	1		2	2
INDIAN MOTORCYCLE	2	-	18	-
	2	-	10	-
ITALCAR	-	-	-	1
	-	-	-	1
JIAJI, HUATIAN, FEILING, LINTEX, GOMAX, SOMOTO, TECHMOOVE, TAURIS	-	-	2	-
JIAJUE, JINDING, LANYING, DHS, MIROMOTO, ALPHAMOTO, SPRINT, QLINK, MAXON, RICH MOTORS, EUROCKA(CKA), PEDA	-	-	1	-
JIAJUE, JOYRACE, MAXON, GINEVA MOTO, MONDIAL, UGUR, DERRACE, VIARELLI, Berini, MAGPOWER, ROMET MOTORS	20	-	22	-
JIALING	-	-	1	-
JIALING, MOTORAN, TRAXX, SPADA, SKYWING, SPD, ASUS, RACING	1	-	4	-
JIANSHE	2	-	8	1
JIAYUAN	11	-	44	-
JINCHENG	1	_	2	_
JINLANG, ZIPP, HORS, IVA, Ariic, figuretta motorcycles fat boy, btc, agm, lintex,	-			
razory, romet, motors	1	-	3	-
JINLANG, ZUNDAPP, XHODNA, APGmoto, COLIBRI, RAZORY, VIARELLI, SUMCO, FLEX TECH, IVA, TNT moto	4	-	12	-
JLAJI, HUATIAN, FEILING, TUTU, EPM, Mondid, KINGWAY, ROMET MOTORS	_	_	2	_
JMSTAR, SHENKE, HUIBANG, JONWAY, MOTORAN, MINELLI, LAPO MOTORS	1		3	
JONWAY, SHENKE, JMSTAR, HUIBAN		-	1	1
	-	-	1	
JOYNER	-	1	-	2
K.T.M	-	-	1	1
KAWASAKI	23	7	135	28
KENBO	1	-	2	-
KL	1	-	2	-
КТМ	39	-	186	7
KWANG YANG	-	3	-	11
КҮМСО	342	83	1,011	283
LAMBRETTA	-	-	3	-
LIFAN, HONLEI, SKYGO, BISAN-LIFAN	5	-	6	-
LIFAN, SKYGO, HONLEI, BISAN-LIFAN, TRUVA, SALCANO, YUKI, RAMZEY, BRANSON, SUMCO, NEMO, XPLORER, LEVO, ACONDA	4	-	12	-
LINHAI	-	-	1	-
LINHAI, KUBA, LHY	4	_	5	_
LINHAI, KUBA, ONLINE, LHY	46	_	82	1
LML	-	_	1	1
LONCIN	1		1	- L
LONCIN LONCIN, KINLON, LONGTING, KUBA, YUKI, MONDIAL, STMAX, KANUNI,	T	-	±	-
MOTORAN, ASYA, QUSWA, PUMAREX, RALLY USA, MOD, CCM	2	-	15	-

Table 7 (cont) Sales of new and used motorcycles by make or manufacturer: June and January- June 2018

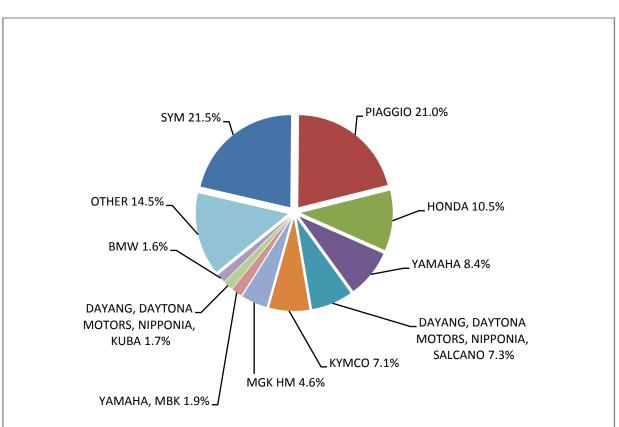
Make	Motorcycles			
	June		January- June	
	new	used	new	used
LONGJIA, ITALJET, ORCAL, BEELINE	4	-	8	-
LONGJIA, ITALJET, ORCAL, BEELINE, ROMET MOTORS, GEMINI, Lexmoto,	4		0	
Jahanro, VGA, Daytona MOTORS	1	-	9	-
LONGJIA, ORCAL, TNT MOTOR, BEELINE, VGA, ITALJET, GEMINI, lexmoto,	10		60	
Jahanro, italo, NECO	10	-	00	-
MALAGUTI	-	1	-	5
МВК	-	3	-	10
MELEX	1	-	9	-
MG MOTO	3	-	22	-
MGK HM	223	1	1,124	4
MINSK, ZONGSHEN, IRIBIS, MONDIAL, LEXMOTO, JUNAK, HONLEY, OVERBIKES	1	-	4	-
MODENAS	1	1	4	1
MONDIAL, PELPI INTERNATIONAL	-	-	1	-
MOTO GUZZI	5	1	20	3
MOTO GUZZI DI PIAGGIO & C.S.p.A.	2	-	3	-
MOTO S.P.A	-	-	11	-
MOTOBECANE	_	1		1
MOTO-ROMA	1	-	1	-
MV AGUSTA	-	-	6	1
MZ		-	1	
MZ MOTORRAD			5	
NIPPI	-	-	J	1
	-	-	-	
	-	-	-	1
NORTON	-	1	-	1
ORCAL	1	-	2	-
PEUGEOT	14	5	92	6
PIAGGIO	1,016	70	3,376	246
PIAGGIO, APRILIA	-	-	1	-
PIONEER, LEXMOTO, PULSE, BULLIT, OMAKS, JHC, ASYA, MONDIAL, KUBA, ACE	1	-	3	-
PIONEER, LEXMOTO, PULSE, BULLIT, HERALD, WOTTAN, EURO MOTORS,	-	-	1	-
VERVEMOTO, SP BIKE, EXPLORER, RIDE				
POLARIS	14	-	32	-
QINGQI, CLEVELAND CYCLEWERKS ACE, CLEVELAND ACE, CLEVELAND CYCLEWERKS ACE DELUXE	4	-	16	1
QINGQI, KADIRGA	-	-	1	-
QINGQI, PIONEER, i-moto, SUPERBYKE, KENROD, QLINK,YUKI, SACHS-Bikes,				
DAYTONA	1	-	10	1
QINGQI, YUKI, KARCHER, DAYTONA, SINNIS, KREIDLER	5	1	9	1
QJ, QJIANG, KEEWAY, LEONE, KUBA, RKS, EMPIRE KEEWAY, BENELLI, TELL,		_	-	
KREIDLER, KSR MOTO, GENERIC, EXPLORER, RIDE	1	-	3	-
QJ, QJIANG, KEEWAY, LEONE, KUBA, RKS, GENERIC, EXPLORER, RIDE, VENGO	2	-	5	-
QJ, QJIANG, KEEWAY, LEONE, KUBA, RKS, TELL, EMPIRE KEEWAY, BENELLI,				
VENGO	40	-	86	-
QJ, QJIANG, KEEWAY, LEONE, KUBA, RKS, tell,VENGO	1	-	5	-
QJ, QJIANG, KEEWAY, LEONE, RKS, TELL, VENGO	1	-	2	-
QJ, QJIANG, KEEWAY, LEONE, tell, KUBA, RKS, BENELLI, VENGO	14	-	39	-
QUADDY	-	-	1	-
QUADRO	1	-	1	1
REGAL-RAPTOR, CAJERO, AJS, YUK		-	-	1
RENAULT	_	-	_	1
RENLI	4	_	4	
	4	-	4	-

Table 7 (cont)Sales of new and used motorcycles by make or manufacturer: June and January- June 2018

Make	Motorcycles			
	June		January- June	
	new	used	new	used
RIYA, HONLING, YAMAKOYO, TIANYING, GOES, SANYOU, BM, FUN BIKE, WOTTA	-	-	1	-
ROYAL ENFIELD	3	-	3	-
SANYANG	-	1	-	6
SANYOU, TARO, CHUANGTAI, GOES, JUNAK, WOTTAN, BARTON MOTORS,			2	
MAGPOWER, CAPIRELLI, OVERBIKES, PEDA	-	-	2	-
SHANYANG, ATLAS PANTHER, YAMAZUKI MOTO, MOTORKING, Hirlee, XB	4	-	40	-
SHERCO	-	-	3	2
SHINERAY	1	-	6	-
SHINERAY, KUDAKI	-	-	1	_
SHINERAY, MASH, SCRAMBLER, MONDIAL, DERRACE	-	-	1	-
SHINERAY, MONDIAL, DAYTONA MOTORS, WK, ROMET MOTORS, MASH,				
M1NSK, WK BIKES	1	-	9	-
SINNIS	-	-	-	1
SKYTEAM, SACIN, METALCO, SOKUDO, BAZUKA, MINICO, MOTOS BORDOY,				
SUMCO	1	-	2	-
SKYTEAM, SACIN, METALCO, SOKUDO, BAZUKA, MINICO, MOTOS BORDOY,				
SUMCO, ROXON, CSR, MONKEY BIKES, FAZTEK	-	-	9	-
SKYTEAM, SASIN, CSR, METALKO, SOKUDO, BAZUKA, MINICO, MOTOSBASI	3	-	19	-
SUZUKI	38	21	260	112
SWM	1	-	1	-
SYM	1,044	22	3,721	72
TAYO, HAOJIANG, ZHONGYU, THUMP, THUMPSTAR, KIDEN, ZONTES, Junak,	1,044	22	3,721	, 2
SENKE, TANNY, TYAN, ROMET	4	-	17	-
TIANYING, RIYA, HONGYUNDA, TYM,HONLING, TAMCO, ALISON, DMK				
MOTORS, WLIE, LEEWAY, WLXQ, AP Gmoto, ALFA	13	-	39	-
TIANYING, RIYA, QISHENG, YAMAKOYO, HONGLING, ZIPP, TOROS, ROMET,				
ROMET MOTORS, ROUTER, VENTO, ASYA, BENYCO, BARA	-	-	4	-
TM RACING	-	-	1	-
TOMBERLIN	-	-	-	1
TRIUMPH	19	3	89	11
URAL	-	-	1	
WANGYE, SANBEN, UM, KENOS, SUPERBYKE, MDC, MISTRAL, STREET				
ELEGANCE, 4WMOTO, RIVERO, VIKERS, ZIPP, SANLI, GOWINN	5	-	39	-
WANGYE, SANBEN, UM, MONDIAL, KENOS, SUPERBYKE, IRBIS, MDC, MISTRAL,				
STREET ELEGANCE	-	-	1	-
WANGYE, SANBEN, UM, MONDIAL, KENOS, SUPERBYKE, RIALLI, MDC, Street				
Elegance, 4WMOTO, MISTRAL, RIVERO, VIKERS	18	-	41	-
WONJAN, SAMADA	-	-	2	-
WUYANG	-	-	1	-
XGJAO	1	-	5	-
XGJAO, YUAN , SKYJET, KAISAR	1	-	6	-
XGJAO, ZIPP, TOROS, ROMET, ROMET MOTORS, ROUTER, VEEROAD, DAYTONA	-		Ű	
MOTORS, GEMINI, MH MOTORCYCLES, MTG MOTORS	8	-	23	-
XINLING	-	-	2	-
XINLING, HEROWAY, LEDOW	_	_	5	_
YAMAHA	407	112	1,275	441
YAMAHA, MBK	407 93	112	329	441
		-		T
YIBEN, MEIDUO, VONROAD, WUBEN, NIM	1	-	1	-
YINGANG	-	-	1	-
YINGANG, BENYI, ROMET MOTORS, YUKI, ROUTER, MOTORAN, DAYTONA	18	-	18	-
MOTORS, M1NSK, HAMACHI, KUBA, MONDIAL				

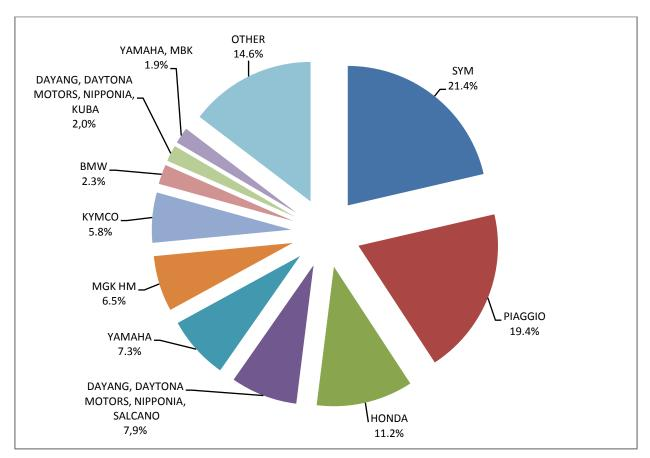
Table 7 (cont) Sales of new and used motorcycles by make or manufacturer: June and January- June 2018

	Motorcycles			
Make	June		January- June	
	new	used	new	used
YINGANG, BENYI, ROMET MOTORS, YUKI, ROUTER, MOTORAN, DAYTONA MOTORS, M1NSK, KUBA, MONDIAL	1	-	5	-
YINXIANG, KENBO	-	-	4	-
YINXIANG, KENBO, CHEETA, FEKON, VE	-	-	1	-
YINXIANG, KENBO, VENOM, CHEETA, ZIPP, NEMO, FEKON, ANATOLIA, CANBO	-	-	1	-
YINXIANG, MONDIAL, GEMINI, TCB	1	-	3	-
YINXIANG,KENBO,JLM,FEKON,RTM,HILTON,DAICHI,EHSAN,PARVAZ,PMS,ARSHA D,NATALI,SAHAR,MSM BRAVIA	-	-	1	-
YIYING, BENZHOU, EAGLE-GING, AIYUMO, RAZZO	-	-	-	1
ZERO ENGINEERIN	-	-	-	3
ZHONGNENG, ASYA, daDo, ZNEN, Baron	-	-	-	2
ZHONGNENG, ZNEN, AGM, AJS, YUKI, COLIBRI, EUROCKA, BTC, NOVA MOTORS, LEXMOTO, Actionbikes Motors	24	-	75	-
ZHONGNENG, ZNEN, AGM, AJS, YUKI, COLIBRI, EUROCKA, BTC, NOVA MOTORS, LEXMOTO, Actionbikes Motors, FLEX TECH	5	-	13	-
ZHONGNENG, ZNEN, AGM, AJS, YUKI, COLIBRI,EUROCKA, BTC, NOVA MOTORS, LEXMOTO	4	-	9	-
ZHONGNENG, ZNEN, DADO, DIRECT BIKES, GOWINN, VIVACOX, NECO, AGM, LEE, ASYA	-	-	2	1
ZONGSHEN, ZIP STAR, Lexmoto, ICONE, VORTEX, M1NSK, MACBOR, MONDIAL, ROMET MOTORS	3	-	4	-
ZONGSHEN, ZIP STAR, PIAGGIO, HONLEY, LEXMOTO, MONDIAL, PULSE, OVERBIKES, XR HORIZONT, KTNS, DERRACE	12	-	12	-
ZONGSHEN, ZIP STAR, ZEALSUN, KENTOYA, MOTOROMA, PRONAR, KEEWAY, MOTOVELO, ASYA	3	-	17	1
ZONGSHEN, ZIP STAR, ZEALSUN, RYMCO	1	-	5	-
ZONGSHEN, ZIPSTAR, ICONE, JUNAK, Lexmoto, MH Motorcycles, MINSK, MONDIAL, ROMET MOTORS, SINNIS	1	-	2	-
ZONGSHEN, ZIPSTAR, ZEALSUN, KENTO	1	-	7	-
ZXMCO, ZHONGXING, BEWHEEL, TURBHO, RAZZO, MOTORAN, RABBIT MOTORS	-	-	1	-
TOTAL	4,849	452	17,404	1,831



Graph 13. Sales of new motorcycles (June 2018)





EXPLANATORY NOTES

Survey on the issuing of new road motor vehicle circulation licenses is a census survey. The released data give information, at country level, on the brand and type of the motor vehicle, as well as whether it is new or used. The survey does not include vehicles that move on rails, trolley busses, agricultural tractors and machinery. In addition, the following are excluded: all motor vehicles of the Armed Forces, Police, Fire Brigade, State Services, Diplomatic Corps, Foreign Missions, and Invalids of Wars, as well as motorcycles with a cylinder capacity less than 50 cc.

- Legal basis Law 3832/2010
- Reference Period June 2018
 - **Coverage** The production of monthly data is based on the registers held by the Ministry of Infrastructure, Transport and Networks, which records all the monthly changes observed in the vehicle registration licenses at country level.

Definitions Road motor vehicle is any vehicle that, irrespective of the number of wheels, is moved by an engine and is designed to transport persons or cargo or both of them, either they are on the same single vehicle or on a trailer carried by the main motor vehicle.

New road motor vehicle is any motor vehicle that is registered for the first time in Greece during the reference month and has not been put into circulation in any other country.

Used motor vehicle is any motor vehicle that is registered for the first time in Greece and has been imported as a used one from abroad

Passenger motor vehicle: it is a motor vehicle designed to carry mostly people, having no more than 9 seats, including the driver's seat.

Bus: it is a motor vehicle, which is designed to carry mostly people, having more than 10 seats, including the driver's seat. (In the corresponding tables of this Press Release, this category also includes articulated buses.)

Lorry: it is motor vehicle designed to carry mostly cargo. (In the corresponding tables of this Press Release, this category also includes tractors, tow trucks, articulated tractors, and trucks with trailers).

Motorcycle: any two-wheeled motor vehicle, with or without sidecar, with maximum authorized design speed over 45 km/h, or in case it is powered by a combustion engine, with a cylinder capacity of 50 cc or over (In the corresponding tables of this Press Release, this category also includes the three-wheeled motor vehicles – motor tricycles).

Tricycle motor vehicle: it is a motor vehicle with three symmetrical wheels with maximum authorized design speed over 45 km/h, or in case it is powered by a combustion engine, with a cylinder capacity over the 50 cc. This category also includes four-wheel vehicles, except the light four-wheel motorcycles, whose empty vehicle tare (excluding the weight of the fuel or mixture of fuel-oil or the weight of the batteries for electric cars) is up to 400 kg in the case the vehicle is designed for passenger use or up to 550 kg in case the vehicle is designed to carry cargo and whose engine is up to 15KW.

- **Methodology** Exhaustive Survey. The primary data derive from the Ministry of Infrastructure, Transport and Networks and are based on the issuing of new circulation licenses as they are registered by the Regional Offices for Transport and Communications.
 - **References** More information (graphs, tables) concerning the survey on the issuing of new motor vehicle circulation licenses are available on the webpage of ELSTAT, www.statistics.gr, under the link <u>http://www.statistics.gr/en/statistics/-/publication/SME24/-</u>