

Piraeus, 28 March 2018

PRESS RELEASE

Maritime accidents on Greek merchant ships of 100 GRT and over and persons injured on board of ships and in areas of port authorities: 2017

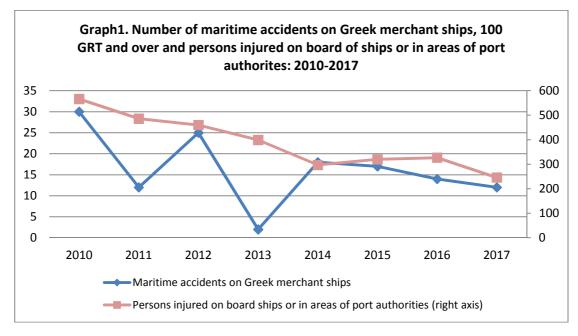
The Hellenic Statistical Authority (ELSTAT) announces the results of the survey on maritime accidents on Greek merchant ships of 100 GRT (Gross Register Tonnage) and over and of the survey on the persons injured on board of ships and in areas of port authorities, for the year 2017.

Particularly, regarding maritime accidents on Greek merchant ships of 100 GRT and over:

- The total number of 12 maritime accidents was recorded in Greek merchant ships during 2017 with total tonnage 82,999 GRT. The ships suffering the accidents represent 0.65% of the Greek merchant fleet and 0.19% of the total tonnage (Table1).
- The majority of the above 12 ships that suffered an accident were passenger ships (50.0%) and tankers (25.0%) (Graph 2).
- The cause for the majority of the accidents was the foundering (4 ships) or the engine damage (3 ships), while 2 accidents occurred due to crash, 2 due to grounding and 1 due to other reasons (Table 2, Graph 3).

Concerning the persons injured on board of ships or in areas of port authorities:

• The number persons who were injured on board of ships or in areas under the competency of port authorities amounted to 246. The total number of injured persons decreased by 24.8% in 2017 compared with 2016. On the contrary, the corresponding number in 2016 had increased by 2.2% in comparison with 2015. Out of the 246 persons who had an accident, the majority (78.9%) had a fatal accident (Table 3, Graph 4).



Information:

Division of Trade and Services Statistics Shipping Statistics Section Kostas Papandreou

Tel.: +30 213 135 2187 Fax: +30 213 135 2398 email: k.papandreou@statistics.gr

- Out of the 194 fatal accidents, 186 (95.9%) occurred in sea areas under the competency of port authorities and 8 (4.1%) on board of the ships. Accordingly, out of the 52 not fatal accidents, 30 occurred in sea areas of port authorities and 22 on board of the ships (Table 3).
- As regards the age of the persons who were injured on board of ships or in sea areas, in 2017 57.7% (142 persons) were older than 65 years old, while the corresponding percentage for the same age group in 2016 was 58.7% (192 persons) and in 2015, 60.3% (193 persons) (Table 4).
- Out of the 30 persons who were injured on board of ships in 2017, 8 persons were fatally injured (drowning or other cause of death) and 20 were slightly injured (sprain, strain or fracture). Out of the 216 persons who were injured in sea areas under the competence of port authorities, 186 persons were fatally injured (drowning or other cause of death), 23 persons suffered sprain, strain or fracture and 7 other injuries (Table 5).
- The total number of drowning decreased by 23.0% (from 217 to 167), in 2017 compared with 2016, while, in 2016 it had increased by 13.0% (from 192 to 217) compared with 2015 (Table 5).
- Table 6 presents data on fatal accidents and missing persons from illegal entry in sea areas under the competency of Greek port authorities for the period 2010-2017. These data are not included in Tables 3-5.

Table 1. Maritime accidents on Greek merchant ships of 100 GRT and over, by ship category: 2017 Greek merchant fleet Merchant ships suffering Percentage (%) an accident Category of ships Number **GRT** Number of **GRT** Number **GRT** of ships ships of ships **Total** 1,855 43,984,682 12 82,999 0.65 0.19 Cargo ships 2 0.02 428 13,349,194 1,973 0.46 **Tankers** 518 29,175,159 3 58,474 0.58 0.21 **Passenger** ships 647 6 22,319 0.93 1.63 1,367,835 Other⁽¹⁾ 262 92.494 233 0.38 0.25 1

(1) i.e.: towage, salvage, cable ships, fishing-boats, etc.

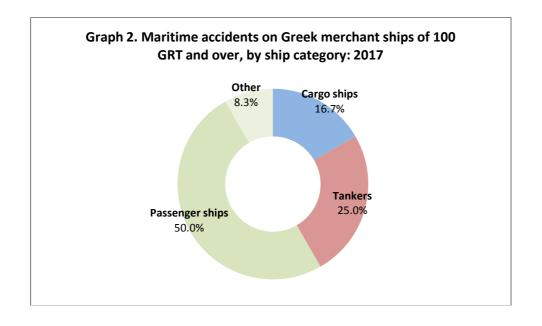


Table 2. Maritime accidents on Greek merchant ships of 100 GRT and over, by cause of the accident: 2015-2017

	2017	7	2016	6	2015		
	Number of Ships	Tonnage GRT	Number of Ships	Tonnage GRT	Number of Ships	Tonnage GRT	
Total	12	82,999	14	70,767	17	58,311	
Foundering ⁽¹⁾	4	2,812	0	0	2	1,621	
Grounding	2	39,309	6	4,310	4	10,852	
Collision	0	0	0	0	2	406	
Fire or explosion	0	0	1	141	1	433	
Crash	2	9,447	2	487	3	13,384	
Engine damage ⁽²⁾	3	3,031	3	60,589	2	28,523	
Other cause	1	28,400	2	5,240	3	3,092	

⁽¹⁾ Including abrupt foundering of unidentified cause.(2) Including damage of propeller or boiler.

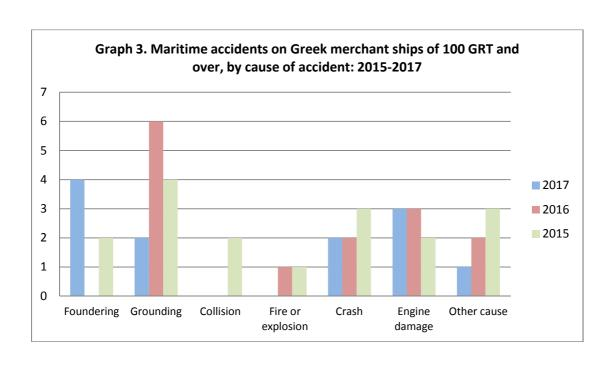
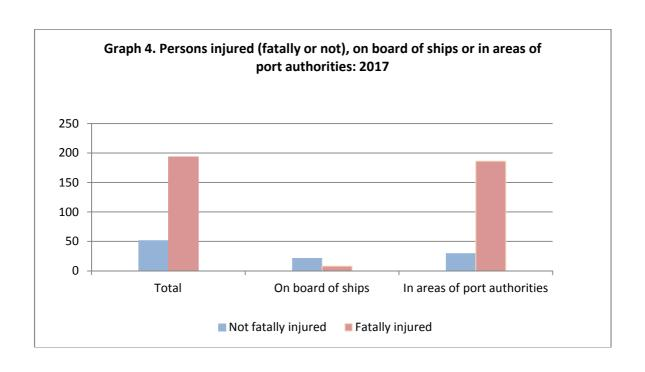


Table 3. Persons injured (fatally or not), by category of ship⁽¹⁾ or in areas of port authorities: 2015-2017 2017 Total Change (%) Persons injured Not fatally 2017 2016 2015 2017/2016 2016/2015 Fatally injured injured **Total** 52 194 246 327 320 -24.8 2.2 22 8 30 35 49 -14.3 -28.6 On board of ships Cargo ships 5 0 5 4 2 25.0 100.0 2 **Tankers** 0 2 3 1 -33.3 200.0 Passenger ships 12 6 18 21 31 -14.3 -32.3 Other⁽²⁾ 3 2 5 7 15 -28.6 -53.3 In areas of port 30 186 216 292 271 -26.0 7.7 authorities Ports 10 19 29 23 17 26.1 35.3 Shipyards 0 0 0 0 0.0 -100.0 Coast 20 167 187 269 253 -30.5 6.3



⁽¹⁾ Including persons injured on merchant ships or any other floating means.

⁽²⁾ I.e.: towage, salvage ships, fishing boats, yachts and other ships and boats.

Table 4. Persons injured on board of ships⁽¹⁾ or in areas of port authorities, by age group: 2015 - 2017

Age groups	2017	2016	2015	Change (%)			
(years)		2010	2015	2017/2016	2016/2015		
Total	246	327	320	-24.8	2.2		
Up to 24	9	13	18	-30.8	-27.8		
25 - 34	11	17	22	-35.3	-22.7		
35 - 44	20	21	33	-4.8	-36.4		
45 - 54	27	35	22	-22.9	59.1		
55 - 64	37	49	32	-24.5	53.1		
65 and over	142	192	193	-26.0	-0.5		
(1) Including persons injured on merchant ships or any other floating means.							

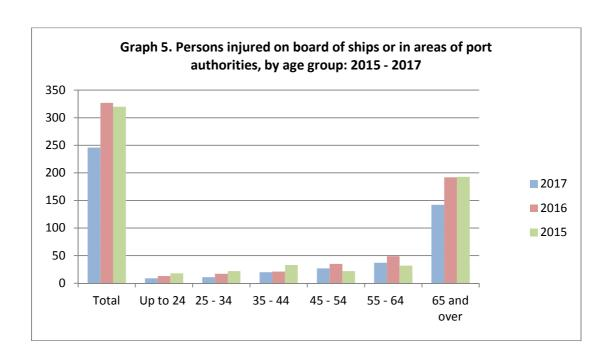


Table 5. Persons injured on board ships⁽¹⁾ or in areas of port authorities, by type of injury: 2015-2017 2017 Total Change (%) Persons injured 2017/2016 2016/2015 2017 2016 2015 on board in areas of port authorities of ships Total 30 216 246 327 320 -24.8 2.2 Sprain, strain, 44 23 20 43 41 4.9 -6.8 fracture Other injury, except 2 7 9 23 38 -60.9 -39.5 death Drowning 167 166 217 192 -23.0 13.0 Other cause of 7 20 46 46 -41.3 0.0 27 death (1) Including persons injured on merchant ships or any other floating means.

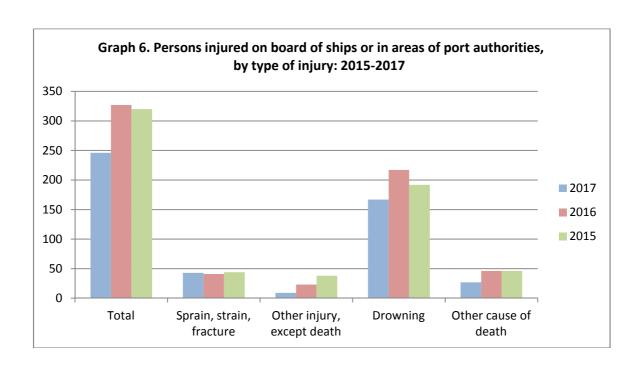
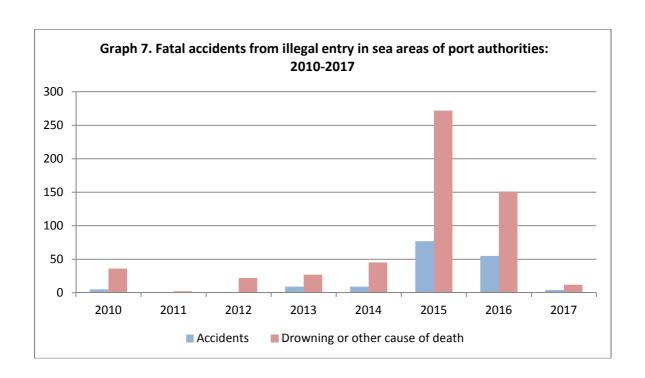


Table 6. Fatal accidents and missing persons from illegal entry in sea areas of Greek port authorities: 2010-2017

	2010	2011	2012	2013	2014	2015	2016	2017
Number of fatal accidents	5	1	1	9	9	77	55	4
Drowning or other cause of death	36	2	22	27	45	272	151	12
Number of accidents with missing persons	2	3	1	4	5	21	5	2
Missing persons	6	24	6	10	19	152	27	10

Source: Headquarters of Port Authorities, Ministry of Shipping and Island Policy.



EXPLANOTARY NOTES

Survey on shipping casualties and on persons injured in maritime accident

The surveys on maritime accidents on Greek merchant ships 100 GRT and over and on persons injured on board of ships or in areas of port authorities are conducted since 1975 on an annual basis. The purpose of the surveys is to fully record maritime accidents of Greek merchant ships 100 GRT and over, which took place during the journey or during the ship's entering the port or uploading of cargo as well as, to fully record the accidents (various injuries) of persons on board and accidents of persons in the sea, which took place in a port or on the coast area under the competency of the port authorities.

Legal framework

The surveys are conducted pursuant to the provisions of the Permanent Circular of the Ministry of Economy and Finance and the National Statistical Service of Greece (NSSG) dated 16/1/1975, which was replaced by the Permanent Joint Circular dated 15/4/1998, with retroactive effect since 1/1/1998.

Reference Period

The results of the survey refer to the year of 2017.

Coverage

The survey covers the maritime accidents of Greek merchant ships of 100 GRT and over that were recorded by the domestic port authorities. Maritime accidents of Greek merchant ships that occurred abroad were recorded by the corresponding consulates and sent to the port authority of Piraeus. Besides, the survey covers persons injured on board of the ships and in the port or on the coast areas under the competency of the port authorities. Particularly, it covers all cases of casualties for which a preliminary inquiry is conducted by the competent port authorities.

Definitions

Ship: Seagoing self-propelled vessel, of at least ten NRT, designed for the carriage of goods, transport of passengers, for fishing, towing or especially fitted out for other maritime activities

Accidents of persons: Refers to accidents that result to contusion, strain, fracture, burn or scald, amputation, cerebral contusion, caisson disease, drowning and other cause of death.

Merchant ship: Seagoing self-propelled vessel, of at least ten NRT, designed for the carriage of goods, transport of passengers, for fishing, towing or especially fitted out for other maritime activities.

Greek merchant fleet: The total number of the merchant ships registered in Greece, which belong to natural or legal persons residing on the Greek territory. The Greek flag carried by these ships means that all their maritime activities (subsidies for ship building, cargo limitations and other tax provisions) are governed by commercial and economic rules which are laid down by the respective Greek authorities.

Gross Register Tonnage (GRT): unit of measurement of the total volume in cubic feet of the spaces within the hull and of the enclosed spaces above the deck which are available for carrying goods, food, passengers and crew. It equals to the volume of 100 cubic feet or 2.83 m3.

Methodology

The domestic port authorities report to ELSTAT information about the maritime accidents of Greek merchant ships 100 GRT and over and about the persons injured on board of ships or in areas of port authorities. The information includes the name of ship, tonnage group, registration port, ship's category, whether it was loaded or in ballast, whether the accident was caused by intention or negligence, personal data of the person responsible for the accident, marine region, weather conditions, visibility, date of the accident, damage of the ship or injury/death of a person and cause of the accident.

Information that is collected for the persons injured on board of ships or in areas of port authorities, include the sex, the year of birth, the place of birth, the citizenship, the marital status, the occupation, where exactly the accident occurred, the date of the accident, who was responsible for the accident, the cause of the accident, the direct impact of the accident, the type of body injury. Additionally, information is recorded regarding accidents and missing persons who entered the country illegally sent to ELSTAT by the Headquarters of Port Authorities, Ministry of Shipping and Island Policy.

References

Further information (tables, graphs) concerning the survey on maritime accidents of the Hellenic merchant ships can be found on the webpage of ELSTAT (www.statistics.gr), at the link: «Industry, Trade, Services, Transport > Transport > Shipping > Marine accidents».