

HELLENIC REPUBLIC

Piraeus, 26 October 2016

# **PRESS RELEASE**

## FOLLOW UP OF DATA ON PHARMACIES, PHARMACISTS AND WHOLESALE DRUGSTORES, 2015

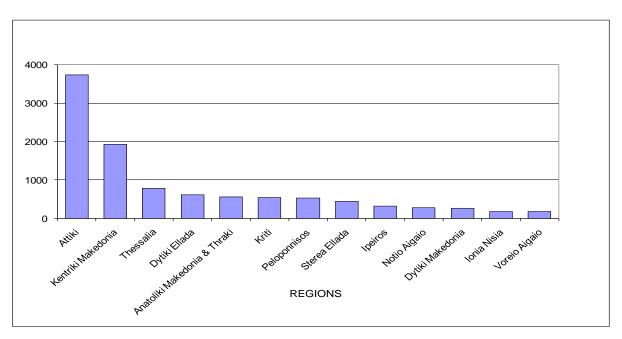
The Hellenic Statistical Authority (ELSTAT) announces, for the first time through this Press Release, the data of the Survey on Pharmacies - Pharmacists and Wholesale Drugstores, with reference year the year 2015.

In 2015, 10,380 pharmacies operated in Greece and out of this number 3,739 pharmacies (36.0%) were located in the Region of Attiki. In comparison with 2014, the total number of pharmacies in Greece recorded a decrease of 1%. The biggest decrease was recorded in Peloponnisos (-8%) and in Dytiki Ellada (-6%), while an increase in the number of pharmacies was mainly observed in Kriti (3%) (Table 1, Graph 1).

Regions (NUTS 2)	2013	2014	2015	Percentage distribution	Change (%) 2014/2013	Change (%) 2015/2014
ΑΤΤΙΚΙ	3726	3725	3739	36,02%	0%	0%
VOREIO AIGAIO	171	173	175	1,69%	1%	1%
NOTIO AIGAIO	272	281	278	2,68%	3%	-1%
KRITI	531	538	555	5,35%	1%	3%
ANATOLIKI MAKEDONIA, THRAKI	558	570	542	5,22%	2%	-5%
KENTRIKI MAKEDONIA	1983	1998	1965	18,93%	1%	-2%
DYTIKI MAKEDONIA	239	243	247	2,38%	2%	2%
IPEIROS	320	327	324	3,12%	2%	-1%
THESALIA	803	817	799	7,70%	2%	-2%
IONIA NISIA	186	186	188	1,81%	0%	1%
DYTIKI ELLADA	658	666	624	6,01%	1%	-6%
STEREA ELLADA	454	465	447	4,31%	2%	-4%
PELOPONNISOS	528	538	497	4,79%	2%	-8%
TOTAL	10,429	10,527	10,380		1%	-1%

#### Table 1.Number of pharmacies by Region (NUTS 2), 2013-2015

Information Division of Social Statistics Section of Health and Social Security and Protection Evangelos Kokotas, Konstantinos Giasafakis Tel: +30 213 135 2133 Fax: +30 213 135 2763 E-mail: social\_stat@statistics.gr



Graph 1. Number of pharmacies by NUTS 2 Regions, 2015

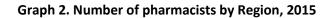
As regards the ratio of pharmacies per 10,000 inhabitants, on the basis of the available data it is concluded that 9.5 pharmacies correspond to 10,000 inhabitants. The Region with the biggest density of pharmacies in relation to its population is Thessalia (10.9), followed by Kentriki Makedonia (10.3), while the lowest density is recoded in Sterea Ellada (8.0)

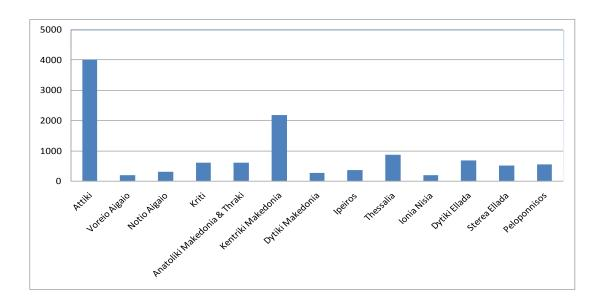
Regions	2013	2014	2015
ΑΤΤΙΚΙ	9.6	9.7	9.7
VOREIO AIGAIO	8.6	8.7	8.8
NOTIO AIGAIO	8.1	8.4	8.3
KRITI	8.4	8.5	8.8
ANATOLIKI MAKEDONIA - THRAKI	9.2	9.4	8.9
KENTRIKI MAKEDONIA	10.4	10.5	10.3
DYTIKI MAKEDONIA	8.5	8.8	8.9
IPEIROS	9.4	9.6	9.5
THESALIA	10.9	11.1	10.9
IONIA NISIA	8.9	9.0	9.1
DYTIKI ELLADA	9.7	9.9	9.2
STEREA ELLADA	8.1	8.3	8.0
PELOPONNISOS	9.0	9.2	8.5
TOTAL	9.5	9.7	9.5

On the basis of the data that ELSTAT collected from the Panhellenic Association of Pharmacists concerning the number of pharmacists (employed in pharmacies) for the year 2015, it is observed that 11,299 pharmacists were employed in pharmacies all over Greece (Table 3, Graph 2).

Regions	Pharmacists	Percentage distribution	Pharmacists per 10.000 inhabitants
ATTIKI	4,018	35.56%	10.5
VOREIO AIGAIO	188	1.66%	9.5
NOTIO AIGAIO	295	2.61%	8.8
KRITI	606	5.36%	9.6
ANATOLIKI MAKEDONIA - THRAKI	606	5.36%	10.0
KENTRIKI MAKEDONIA	2,173	19.23%	11.4
DYTIKI MAKEDONIA	271	2.40%	9.8
IPEIROS	349	3.09%	10.3
THESALIA	865	7.66%	11.8
IONIA NISIA	196	1.73%	9.5
DYTIKI ELLADA	680	6.02%	10.1
STEREA ELLADA	500	4.43%	9.0
PELOPONNISOS	552	4.89%	9.4
TOTAL	11,299	100.00%	10.4

#### Table 3. Number of pharmacists by Region (NUTS 2), 2015





As regards the number of wholesale drugstores, in 2015 they amounted to 126 in comparison with 120 in the year 2014, recording an increase of 5%. There are no available data disaggregated by Region.

### **EXPLANATORY NOTES**

Survey on pharmacies, pharmacists and wholesale drugstores	The data source of this survey is the Panhellenic Association of Pharmacists, the local Pharmaceutical Associations and the Panhellenic Association of Wholesale Drugstores.
Reference period	The 31st of December of every year when the survey is conducted.
Coverage	Greece total.
References	More information on the Survey pharmacies, pharmacists and wholesale drugstores can be found on the website of ELSTAT (www.statistics.gr) under the statistical theme: Population and Social Conditions / Health /Health Care/ pharmacies, and wholesale drugstores. http://www.statistics.gr/en/statistics/-/publication/SHE18/-