



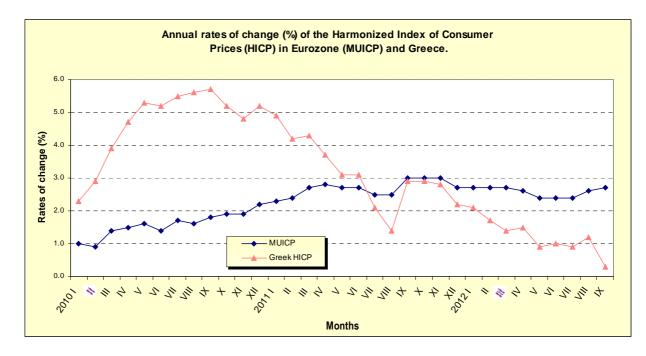
PRESS RELEASE

HARMONIZED INDEX OF CONSUMER PRICES: September 2012 (2005=100.0)

The Harmonized Index of Consumer Prices (HICP) in September 2012 compared with September 2011, increased by 0.3%. In September 2011, the annual rate of change of the HICP was 2.9% (Tables 1,2).

The HICP in September 2012 compared with August 2012, increased by 2.5%. In September 2011, the monthly rate of change of the HICP was 3.4% (Table 2).

In the twelve-month period from October 2011 to September 2012 compared with the period from October 2010 to September 2011, the annual average rate of change of the HICP was 1.6%. The previous year, in the corresponding twelve - month period, the annual average rate of change of the HICP was 3.7% (Tables 2,3).



Information:

Economic and Short-Term Indicators Division

Argiro Kourtaki Tel:0030 213 1352722 Fax:0030 2131352724

cpi@statistics.gr

Note: MUICP September 2012, provisional data.

Table 1
Harmonized Index of Consumer Prices – September 2012 (2005=100.0)

HICP and main	Weights(‰)		Indices	Annual rate of change (%)		
groups	(2012)		September	September		
		2010	2011	2012	2011/2010	2012/2011
HICP (Overall index)	1000.00	119.38	122.83	123.18	2.9	0.3
1. Food and non-						
Alcoholic Beverages	170.12	114.08	116.51	118.36	2.1	1.6
2. Alcoholic Beverages and						
Tobacco	50.09	143.83	152.74	150.64	6.2	-1.4
Clothing and Footwear	83.76	119.13	122.67	121.24	3.0	-1.2
4. Housing	92.02	128.19	139.34	146.78	8.7	5.3
Household Equipment	65.10	111.78	112.74	110.25	0.9	-2.2
6. Health	69.59	116.59	116.98	114.89	0.3	-1.8
7. Transport	135.88	128.19	133.14	136.08	3.9	2.2
8. Communication	39.82	99.27	99.26	97.41	0.0	-1.9
Recreation and Culture	50.74	109.02	109.02	106.73	0.0	-2.1
10. Education	29.51	118.99	118.42	114.02	-0.5	-3.7
11. Hotels. Cafés and						
Restaurants	135.35	118.72	121.97	122.08	2.7	0.1
12. Miscellaneous Goods						
and Services	78.01	117.44	119.86	118.82	2.1	-0.9

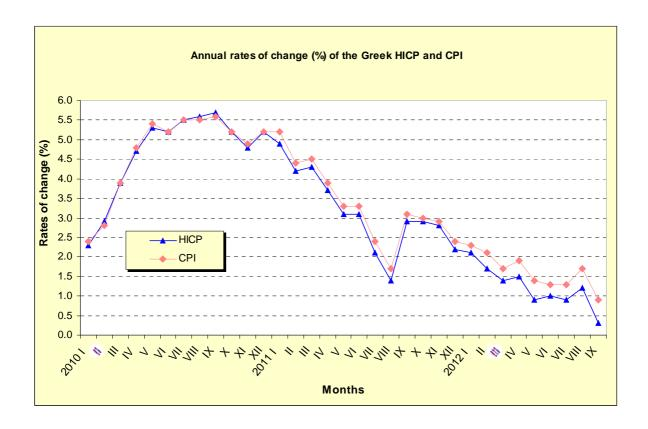
Table 2
Monthly evolution and rates of change of HICP (Overall Index)
(2005=100.0)

				Monthly rate of			,		Annual average rate of	
Months							change			
	Indices		(%)		(%)		(%)			
	2010	2011	2012	2010	2011	2012	2011/2010	2012/2011	2011/2010	2012/2011
January	113.59	119.19	121.64	-0.8	-1.0	-1.1	4.9	2.1	4.9	2.9
February	112.91	117.60	119.56	-0.6	-1.3	-1.7	4.2	1.7	5.0	2.7
March	116.37	121.37	123.02	3.1	3.2	2.9	4.3	1.4	5.0	2.4
April	117.82	122.17	124.03	1.2	0.7	8.0	3.7	1.5	5.0	2.3
May	118.73	122.44	123.60	0.8	0.2	-0.3	3.1	0.9	4.8	2.1
June	118.53	122.19	123.36	-0.2	-0.2	-0.2	3.1	1.0	4.6	1.9
July	118.02	120.51	121.60	-0.4	-1.4	-1.4	2.1	0.9	4.3	1.8
August	117.15	118.80	120.17	-0.7	-1.4	-1.2	1.4	1.2	4.0	1.8
September	119.38	122.83	123.18	1.9	3.4	2.5	2.9	0.3	3.7	1.6
October	119.54	122.96		0.1	0.1		2.9		3.5	
November	119.78	123.19		0.2	0.2		2.8		3.4	
December	120.37	122.98		0.5	-0.2		2.2		3.1	
Annual										
average	117.68	121.35							3.1	
index										

Table 3
Comparison between HICP and CPI
HICP (2005=100.0) CPI (2009=100.0)

Year and month	НІСР	Annual rate of change (%)	Annual average rate of change	СРІ	Annual rate of change (%)	Annual average rate of change
			(%)		` ,	(%)
2009: 1	111.02	2.0	4.1	98.68	1.8	4.0
2	109.77	1.8	3.8	97.78	1.6	3.7
3	111.98	1.5	3.6	99.73	1.3	3.5
4	112.48	1.1	3.3	100.03	1.0	3.2
5	112.76	0.7	3.0	100.27	0.5	2.8
6	112.68	0.7	2.6	100.20	0.5	2.4
7	111.84	0.7	2.3	99.46	0.6	2.1
8	110.90	1.0	1.9	98.73	0.8	1.8
9	112.99	0.7	1.6	100.60	0.7	1.4
10	113.59	1.2	1.4	101.11	1.2	1.2
11	114.31	2.1	1.3	101.61	2.0	1.2
12	114.47	2.6	1.3	101.78	2.6	1.2
2010 : 1	113.59	2.3	1.4	101.03	2.4	1.3
2	112.91	2.9	1.5	100.49	2.8	1.4
3	116.37	3.9	1.7	103.65	3.9	1.6
4	117.82	4.7	2.0	104.87	4.8	1.9
5	118.73	5.3	2.3	105.71	5.4	2.3
6	118.53	5.2	2.7	105.43	5.2	2.7
7	118.02	5.5	3.1	104.93	5.5	3.1
8	117.15	5.6	3.5	104.20	5.5	3.5
9	119.38	5.7	3.9	106.21	5.6	3.9
10	119.54	5.2	4.3	106.37	5.2	4.3
11	119.78	4.8	4.5	106.61	4.9	4.5
12	120.37	5.2	4.7	107.04	5.2	4.7
2011 : 1	119.19	4.9	4.9	106.28	5.2	4.9
2	117.60	4.2	5.0	104.90	4.4	5.1
3	121.37	4.3	5.0	108.32	4.5	5.1
4	122.17	3.7	5.0	108.99	3.9	5.0
5	122.44	3.1	4.8	109.19	3.3	4.9
6	122.19	3.1	4.6	108.95	3.3	4.7
7	120.51	2.1	4.3	107.44	2.4	4.4
8	118.80	1.4	4.0	105.94	1.7	4.1
9	122.83	2.9	3.7	109.45	3.1	3.9
10	122.96	2.9	3.5	109.56	3.0	3.7
11	123.19	2.8	3.4	109.73	2.9	3.6
12	122.98	2.2	3.1	109.63	2.4	3.3
2012 : 1	121.64	2.1	2.9	108.75	2.3	3.1
2	119.56	1.7	2.7	107.10	2.1	2.9
3	123.02	1.4	2.4	110.13	1.7	2.7
4	124.03	1.5	2.3	111.07	1.9	2.5
5	123.60	0.9	2.1	110.71	1.4	2.3
6	123.36	1.0	1.9	110.37	1.3	2.2
7	121.60	0.9	1.8	108.88	1.3	2.1
8	120.17	1.2	1.8	107.78	1.7	2.1
9	123.18	0.3	1.6	110.44	0.9	1.9

DIAGRAM



METHODOLOGICAL NOTES

Generally

The Harmonized Index of Consumer Prices (HICP), together with the national CPI have being compiled in Greece by the Hellenic Statistical Authority (ELSTAT), since 1996.

Purpose and use of the HICPs

The Harmonized Indices of Consumer Prices (HICPs) are compiled by the Member States of E.U. in accordance with EC Regulations, in order to provide comparable data for the international inflation comparisons and, in particular, for the assessment of the convergence criterion, of price stability, in the frame of the European Monetary Union (EMU) requirements. The HICPs are the basis for compiling the European Index of Consumer Prices (EICP) and the Monetary Union Index of Consumer Prices (MUICP), which provide the official measures of inflation in the EU27 and the Euro-zone (17 Member States), respectively.

It should be noted that the HICP is not a cost of living index and it is not applied by a country for domestic use such as indexation or wage bargaining also it is not intended to replace the national Consumer Price Index.

Legal frame

The Harmonized Indices of Consumer Prices are compiled by the Member States in the frame of the basic Council Regulation (EC) No 2494/95 "for the establishment of Harmonized Indices of Consumer Prices" and of other 19 Council and Commission EC Regulations, which lay down particular implementation measures governing the compilation of HICPs.

Reference period

Month

Base year

2005=100.0, according to (EC) Council Regulation No 1708/05.

Characteristics of the HICPs

The characteristic of the HICPs is that they must be compiled according to several technical measures, as these are defined in the above EC Regulations.

The main technical measures are the use of a common classification of the items (COICOP/HICP), the selection of the computation formula for the individual indices, the geographical and population coverage of the whole of the country, the item coverage and compilation of specific sub-indices, the minimum standards for price collection and sampling, the adjustments due to quality differences of items, the common treatment of tariffs of Public Utility Services, the common base year (2005=100.0) and retrospective calculations of the indices data from January 1996 onwards.

Geographical and population coverage of the HICPs

The geographical and population coverage of the HICPs is defined by the Council Regulation (EC) No 1688/98, which specifies that the HICP of each Member State should cover all final monetary consumption expenditure which takes place in the economic territory of the Member State

Classification of items

The classification of items (goods and services) that are included in the HICP is based on the international classification COICOP (Classification of Individual consumption by Purpose) and, in particular, as this has been adapted to the needs of the HICPs, thus creating the COICOP/HICP classification.

Weights of items

The weights of the items of the HICPs are derived on the basis of the consumption expenditure, which takes place in the economic territory of each Member State independently of the consumer category (private households, individuals living in institutions, foreign visitors).

Consequently, the expenditures used for the calculation of the weights of the items entered into the computation of the HICP include the expenditures of private households, the expenditures of foreign visitors and the expenditures of individuals living in collective households, while the expenditures of residents whilst in a foreign country are excluded.

The usual sources of the expenditure data used for the calculation of the weights of the HICP items are the National Accounts and the Household Budget Survey (HBS).

The weights of the items are updated every January by using the prices of the previous December.

Collected prices

The prices used for the computation of the HICPs are the prices actually paid by households to purchase goods and services in their monetary transactions.

Comparison between the national CPI and the Greek HICP

There are similarities and differences between the national CPI and the Greek HICP.

The main similarities between the two indices are the following:

- Same geographic coverage, given that both indices refer to the whole country.
- Same price collection cities.
- Same item coverage.
- Use of the same classification of items (COICOP/HICP).
- Same outlets for the price collection.
- Same frequency of price collection
- Same price data.
- Use of the same formula for the computation of the individual indices for the price collection cities (geometric mean).
- Same treatment of the seasonality of items and of reduced and missing prices.
- Same dates of release of the indices.

The main differences between the two indices are the following:

- Different base year of the HICP(2005=100.0) and CPI (2009=100.0).
- Different population coverage, given that the Greek HICP covers all consumption expenditures which take place on the economic territory of Greece, independently of the consumer category, while the national CPI covers the consumption expenditures, which take place in the economic territory of Greece and abroad, of the private households only.
- Different weights of items because of the use of different data sources for the calculation of the weights and of different frequency of renewal and updating of the weights of items.
- The weights of items of the HICP are price updated in January every year using previous December prices. Such an update of the weights of the items is not anticipated and it does not take place for the national CPI.

Publication of data

The HICP data are released each month in the anticipated press release, on dates pre-defined from the previous year. These data with base year 2005=100.0 have being published since February 2006 with first reference month January 2006. The time series of the index with base year 2005=100.0 starts in January 1996.

References

More information about the methodology concerning the compilation and calculation of the index and for the time series is available on the ELSTAT website (www.statistics.gr).

ANNEX

Harmonised index of consumer prices at constant tax rates

September 2012

The Harmonized Index of consumer prices at constant tax rates (HICP-CT) in September 2012 compared with September 2011 increased by 0.1%. In September 2011, the annual rate of change of the HICP-CT was 1.7%.

The HICP-CT in September 2012 compared with August 2012, increased by 2.5%. In September 2011, the monthly rate of change of the HICP-CT was 2.5%.

Monthly evolution and rates of change of HICP-CT (2005=100.0)

Monthly rate of Annual average rate of Months change Annual rate of change change Indices (%) (%)(%) 2011/2010 2012/2011 2010 2012 2010 2011 2012 2011/2010 2012/2011 2011 January 112.49 112.70 113.96 -0.8 -1.4 -1.1 0.2 1.2 1.2 1.1 February 111.23 111.21 112.01 -1.3 -1.7 0.7 1.3 -1.1 0.0 1.1 March 113.03 114.95 115.25 1.6 3.4 2.9 0.3 1.7 1.1 1.2 April 114.27 115.70 116.20 1.1 0.7 8.0 0.4 1.0 1.1 1.3 May 115.79 114.50 115.97 0.2 0.2 -0.41.3 -0.21.0 1.0 June 114.30 115.73 115.56 -0.2-0.2 -0.21.3 -0.1 0.9 0.9 July 112.39 114.13 113.92 -1.7 -1.4 -1.4 1.6 -0.2 1.0 0.7 August 111.24 112.52 112.57 -1.4 -1.2 0.0 -1.0 1.2 1.0 0.6 September 113.38 115.30 115.40 1.9 2.5 2.5 0.1 0.5 1.7 1.0 October 113.53 115.22 0.1 -0.1 1.5 1.1

1.5

8.0

0.2

0.5

0.2

-0.2

November

December

Annual average

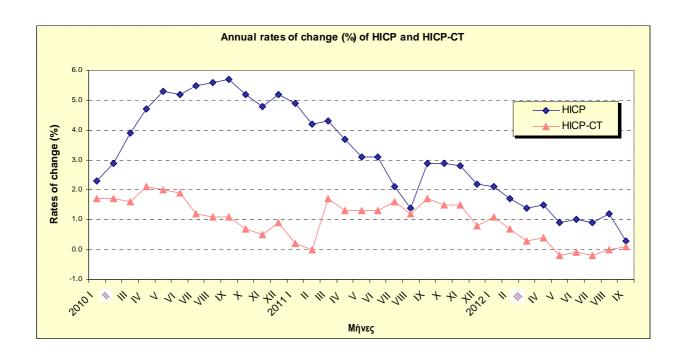
index

113.77

115.44

114.33 115.22

113.21 114.51



1.2

1.2

1,2

METHODOLOGICAL NOTES

General

The Hellenic Statistical Authority (ELSTAT) presents, for the first time, in this annex of the press release for the Harmonized Index of Consumer Prices (HICP), the Harmonized Index of Consumer Prices at constant tax rates (HICP-CT).

Definition

The HICP-CT is an index that measures changes in consumer prices without impact of changes in rates of taxes on products or services during the same period of time. The HICP-CT does not provide an exact measure of the impact of changes in tax rates, rather an indication for the upper limit of the impact.

Computation

The HICP-CT follows the same computation principles as the HICP, the same goods and services as those covered by the HICP and the same weighting which is applied for the HICP but it is based on prices at constant tax rates of previous year.

Tax coverage

The taxes considered in the HICP-CT are those directly linked to final consumption.

These taxes are:

- VAT
- excise duties on alcoholic beverages, tobacco and energy items (petrol, heating oil, natural gas, electricity usage), mobile telephony, vehicles and motor cycles.
- taxes like registration fee on some specific items such as cars.

Differences between HICP and HICP-CT

The difference between HICP and HICP-CT growth rates points to the theoretical impact of tax changes on overall HICP inflation, assuming an instantaneous pass-through of tax rate changes on the price paid by the consumer. In principle, all taxes taken into account in the HICP-CT are kept constant.

Legal frame

The publication of the index is optional for the E.U. Member States. A draft regulation for the compilation of the HICP-CT has been recently accepted by the Europian Statistical System Commitee. There is no any commitment governing the official release of the index. However, the relative data are transmitted to Eurostat in a regular monthly base.

Reference period Monthly

Base year 2005=100.0

Publication of data

The HICP-CT is a monthly index and their relative data series is foreseen to be included in the annex of HICP press release by monthly periodicity. The release dates of the index are the same predefined release dates of the HICP.