

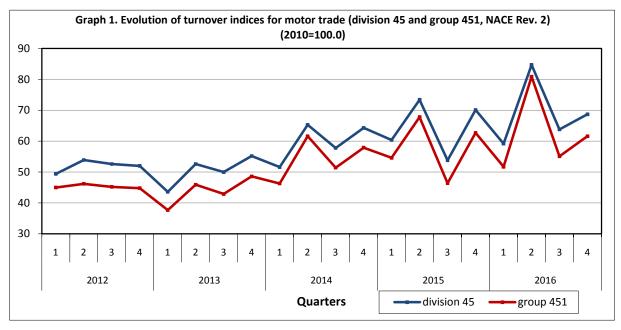
PRESS RELEASE

TURNOVER INDEX FOR MOTOR TRADE: 4th quarter 2016, annual decrease 2.0%

The Hellenic Statistical Authority publishes the turnover indices for Motor Trade with base year 2010=100.0 for the 4th quarter 2016, according to provisional and working day adjusted data, as follows:

- The turnover index for motor trade under division 45 (Wholesale and retail trade and repair of motor vehicles and motorcycles) of NACE Rev. 2 classification of the 4th quarter 2016 compared with the corresponding index of the 4th quarter 2015 decreased by 2.0%, while compared with the corresponding index of the 3rd quarter 2016 increased by 7.7% (Table 1).
- The turnover index for sale of motor vehicles (group 451 of NACE Rev. 2) of the 4th quarter 2016 compared with the corresponding index of the 4th quarter 2015 decreased by 1.8%, while compared with the corresponding index of the 3rd quarter 2016 increased by 13.2% (Table 1).
- The seasonally adjusted (after eliminating the seasonal effects, e.g. the beginning of the school year, holidays, tourist period etc) turnover index for motor trade under division 45 of the 4th quarter 2016 compared with the corresponding index of the 3rd quarter 2016 remained unchanged (Table 2).
- The seasonally adjusted turnover index for motor vehicles (group 451) of the 4th quarter 2016 compared with the corresponding index of the 3rd quarter 2016 recorded a decrease of 2.7% (Table 2).

It should be noted that the turnover index for motor trade (division 45) in the 3rd quarter 2016, which had been announced as provisional in the previous press release remained unchanged after the revision of data, due to new available information, while the previous index of group 451 was revised from 55.1 to 54.4. Therefore, the annual change of group 451 has been revised from 18.8% to 17.2%.

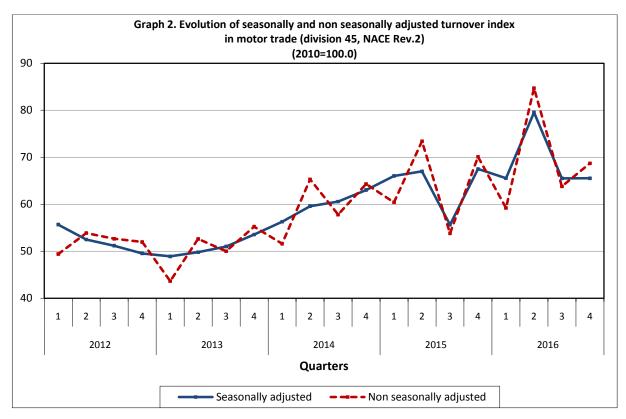


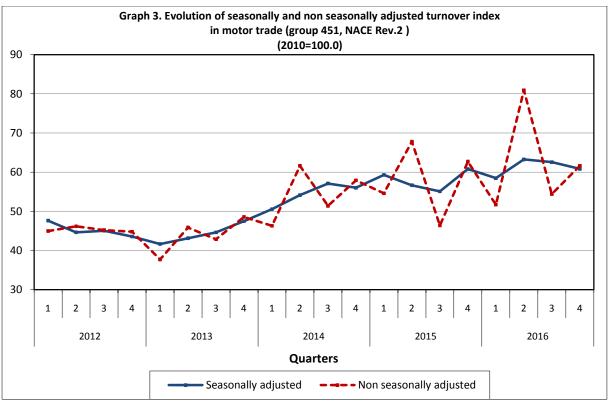
<u>Information</u>

Economic and Short-Term Indicators Division

Retail Sales Value Index Sector Ioannis Nikolaidis – Aikaterini Mertika Tel: +30 213 135 2729 – 2717

Fax: +30 213 135 2729 e-mail: ret.sal@statistics.gr Graphs 2 and 3 depict the evolution of seasonally and non seasonally adjusted turnover indices for the motor trade (45) and motor vehicles (451), respectively.





It should be noted that the whole series with seasonally adjusted indices are *recalculated* every time a *new* observation is added in time series. Therefore, the seasonally adjusted data differ from the published data of the previous Press Release.

Table 1: Evolution of turnover indices for motor trade (NACE Rev.2 division 45, group 451)

(Data adjusted for working days)

Base year: 2010=100.0

Year / Quarter		Division 45 ⁽¹⁾			Group 451 ⁽²⁾		
		Index	Annual Rate of Change (%)	Quarterly Rate of Change (%)	Index	Annual Rate of Change (%)	Quarterly Rate of Change (%)
2012	1	49.4	-36.0	-24.1	45.0	-40.8	-29.7
	2	53.9	-32.0	9.0	46.2	-38.6	2.7
	3	52.6	-27.4	-2.3	45.2	-32.4	-2.1
	4	52.0	-20.1	-1.3	44.8	-29.9	-0.9
Average		52.0	-29.3		45.3	-35.8	
2013	1	43.6	-11.7	-16.0	37.7	-16.2	-15.8
	2	52.6	-2.3	20.6	45.9	-0.7	21.7
	3	50.0	-5.0	-5.0	42.9	-5.2	-6.5
	4	55.2	6.3	10.4	48.6	8.4	13.3
Average		50.4	-3.1		43.8	-3.3	
2014	1	51.6	18.3	-6.5	46.3	22.9	-4.5
	2	65.3	24.1	26.6	61.6	34.2	33.0
	3	57.8	15.6	-11.5	51.4	19.8	-16.6
	4	64.3	16.5	11.2	57.9	19.1	12.6
Average		59.8	18.7		54.3	24.0	
2015	1	60.4	17.1	-6.1	54.6	17.9	-5.7
	2	73.4	12.4	21.5	67.8	10.1	24.2
	3	53.8	-6.9	-26.7	46.4	-9.7	-31.6
	4	70.1	9.0	30.3	62.7	8.3	35.1
Average		64.4	7.7		57.9	6.6	
2016	1	59.2	-2.0	-15.5	51.7	-5.3	-17.5
	2	84.7	15.4	43.1	80.9	19.3	56.5
	3	63.8	18.6	-24.7	54.4	17.2	-32.8
	*4	68.7	-2.0	7.7	61.6	-1.8	13.2
Average		69.1	7.3		62.1	7.3	

^{*} Provisional data
⁽¹⁾ Wholesale and retail trade, repair of motor vehicles and motorcycles
⁽²⁾ Sale of motor vehicles

Table 2: Evolution of seasonally adjusted turnover indices for motor trade (NACE Rev.2 division 45, group 451)

Base year 2010=100.0

		Divisio	on 45 ⁽¹⁾	Group 451 ⁽¹⁾		
Year / Quar	ter	Index	Quarterly Rate of Change (%)	Index	Quarterly Rate of Change (%)	
2012	1	55.7	-12.9	47.6	-26.4	
	2	52.5	-5.7	44.6	-6.3	
	3	51.2	-2.5	45.1	0.9	
	4	49.5	-3.2	43.6	-3.3	
Average		52.2		45.2		
2013	1	48.9	-1.3	41.7	-4.4	
	2	49.8	1.8	43.1	3.5	
	3	51.0	2.4	44.6	3.5	
	4	53.5	5.0	47.5	6.4	
Average		50.8		44.2		
2014	1	56.3	5.1	50.6	6.5	
	2	59.6	5.9	54.1	7.1	
	3	60.6	1.6	57.1	5.5	
	4	63.0	4.1	56.0	-1.9	
Average		59.9		54.5		
2015	1	66.0	4.7	59.3	5.8	
	2	67.0	1.5	56.6	-4.5	
	3	55.6	-16.9	55.1	-2.8	
	4	67.5	21.3	60.8	10.4	
Average		64.0		58.0		
2016	1	65.5	-2.9	58.5	-3.8	
	2	79.5	21.4	63.2	8.2	
	3	65.5	-17.6	62.5	-1.1	
	*4	65.5	0.0	60.8	-2.7	
Average		69.0		61.3		

^{*} Provisional data
⁽¹⁾ Wholesale and retail trade, repair of motor vehicles and motorcycles
⁽²⁾ Sale of motor vehicles

METHODOLOGICAL NOTES

Generally The Turnover Indices for Motor Trade are quarterly indices, which were first released in 2006, based

on the year 2005=100.0.

Purpose of the index – definitions

The purpose of these indices is to measure in value terms the activity of the motor trade sector. Turnover excludes VAT and comprises the totals invoiced by the enterprise during the reference period (quarter), which correspond to sales of goods and services supplied to third parties.

Legal basis The compilation of the turnover indices for motor trade is governed by Council Regulation (EEC)

No.1165/98 of May 1998 concerning short-term statistics and the Regulation (EC) No 1158/05 of the European Parliament and Council, amending the original Regulation 1165/98. Additionally, the compilation of the turnover indices for motor trades is governed by the Regulation No. 1893/2006 of the European Parliament and of the Council of 20 December 2006 establishing the statistical

classification of economic activities NACE Rev.2.

Reference period Quarter.

Base year 2010=100.0.

Revision Pursuant to the provisions of Council Regulation No 1165/98 concerning short-term statistics, the

indices in question are updated every five (5) years in years ending in 0 or 5. The purpose of updating the Turnover Indices for Motor Trade is to adapt the indices to changes in the breakdown of the above sector. During the last revision, following the Statistical Classification NACE Rev.2, the group "retail sale of automotive fuel" was excluded from Motor Trade Sector (Division 45) and is now surveyed under

Retail Trade (Division 47).

Statistical classification The NACE Rev.2 statistical classification of economic activities is used in conformity with Regulation

(EC) 1893/2006 of the Council and the European Parliament.

Geographical coverage The indices cover the whole country, with data coming from 46 Regional Units.

Coverage of economic activities

The indices cover division 45 and group 451 of NACE Rev.2 statistical classification of economic

activities.

Statistical survey In the framework of the survey carried out for the compilation of the turnover indices for motor trade

(2010=100.0) it was decided to include 2,012 enterprises listed in the Business Register of ELSTAT, which had an annual turnover (in 2010) equal to or higher than 300,000 euros. Out of these

enterprises, a random sample of 319 enterprises was selected.

quarter by multiplying the turnover estimates for the current quarter by the appropriate correction

factor.

Seasonal

adjustment Seasonal adjustment is the procedure followed to remove the impact of seasonality on the time series

in order to improve the comparability over time. The method used is the TRAMO-SEATS method with the use of JDemetra+ 2.0.0. The whole series with seasonally adjusted indices is *recalculated* every

time a *new* observation is added in time series

Compiled index series The time series of this index are compiled from 1st quarter of 2000 with base year 2010=100.0. In

addition, seasonally adjusted time series data are compiled.

Publication of data Data of the Turnover Indices for motor trade (2010=100.0) are released quarterly, starting from 1st

quarter 2000.

References More information on the methodology concerning the compilation and calculation of the indices and

for the time series is available on the ELSTAT website:

http://www.statistics.gr/en/statistics/-/publication/DKT45/-