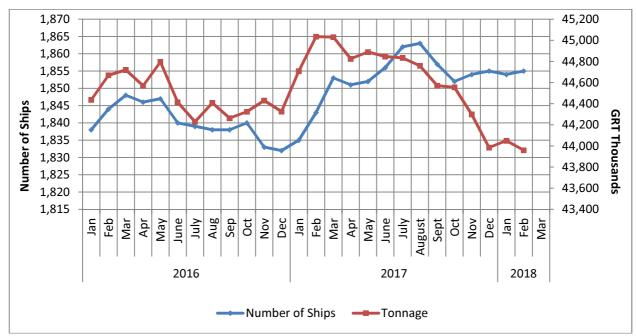


## PRESS RELEASE

# **GREEK MERCHANT FLEET: February 2018 (Provisional data)**

The Hellenic Statistical Authority (ELSTAT) announces data on the Greek Merchant Fleet (for vessels of 100 GRT¹) for February 2018. Particularly:

- The Greek Merchant Fleet increased by 0.7% in February 2018 compared with February 2017. A decrease of 0.2% was recorded in February 2017 compared with February 2016 (Table 1).
- The gross tonnage of the Greek Merchant Fleet, for vessels of 100 GRT and over, recorded a decrease of 2.4% in February 2018 compared with February 2017. An increase of 0.8% was observed in February 2017 compared with February 2016 (Table 1).



Graph 1: Greek Merchant ships of 100 GRT and over: January 2016 – February 2018

### **Information:**

Division of Statistics on Trade and Services Section of Shipping Statistics Papandreou Konstantinos

Tel: +30 213 135 2187 Fax: +30 213 135 2398

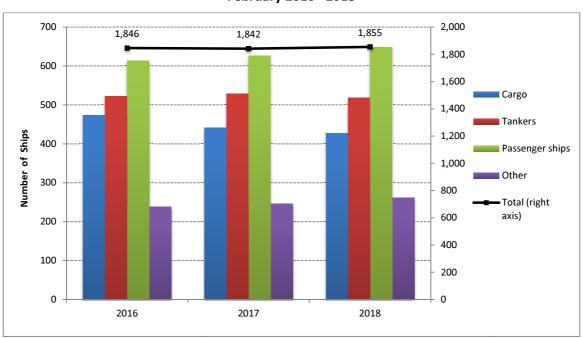
email: k.papandreou@statistics.gr

<sup>&</sup>lt;sup>1</sup> **GRT:** Gross Tonnage

Table 1. Number and tonnage of Greek Merchant ships of 100 GRT and over, by types of ships. February 2016 –2018

February											
	2016		2017		Change % 2017/2016		2018		Change % 2018/2017		
Types of ships	Number of Ships	Tonnage (GRT)	Number of Ships	Tonnage (GRT)	Number of Ships	Tonnage (GRT)	Number of Ships	Tonnage (GRT)	Number of Ships	Tonnage (GRT)	
Cargo	473	15,458,267	441	13,934,876	-6.8%	-9.9%	427	13,320,602	-3.2%	-4.4%	
Tankers	522	27,800,852	529	29,667,703	1.3%	6.7%	518	29,168,180	-2.1%	-1.7%	
Passenger ships	613	1,363,379	626	1,345,752	2.1%	-1.3%	648	1,377,622	3.5%	2.4%	
Other	238	70,344	246	86,131	3.4%	22.4%	262	92,411	6.5%	7.3%	
Total:	1,846	44,692,842	1,842	45,034,462	-0.2%	0.8%	1,855	43,958,815	0.7%	-2.4%	

Graph 2a: Number of Greek Merchant ships of 100 GRT and over, by types of ships. February 2016 –2018



Graph 2b: Tonnage of Greek Merchant Ships of 100 GRT and over, by types of ships. February 2016 –2018

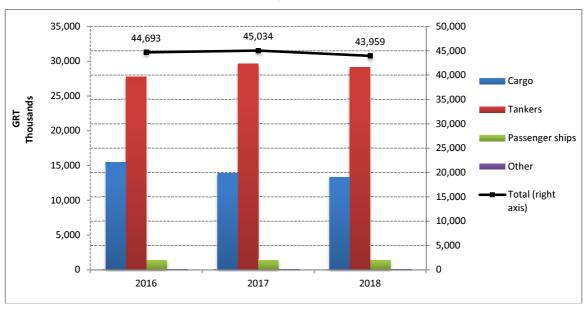


Table 2. Distribution of the Greek Merchant ships of 100 GRT and over, by tonnage groups. February 2016 –2018

February											
	2016		2017		Change % 2017/2016		2018		Change % 2018/2017		
Tonnage	Number	Tonnage	Number	Tonnage	Number	Tonnage	Number	Tonnage	Number	Tonnage	
Groups	of Ships	(GRT)	of Ships	(GRT)	of Ships	(GRT)	of Ships	(GRT)	of Ships	(GRT)	
[100-500)	731	187,032	745	188,971	1.9%	1.0%	767	193,988	3.0%	2.7%	
[500-3.000)	334	414,269	343	425,509	2.7%	2.7%	354	436,021	3.2%	2.5%	
[3.000-7.000)	72	321,551	73	322,391	1.4%	0.3%	75	332,964	2.7%	3.3%	
[7.000-10.000)	23	195,134	21	178,711	-8.7%	-8.4%	24	204,176	14.3%	14.2%	
[10.000-20.000)	45	673,635	48	706,913	6.7%	4.9%	45	664,917	-6.3%	-5.9%	
[20.000-30.000)	88	2,354,873	81	2,163,802	-8.0%	-8.1%	76	2,017,904	-6.2%	-6.7%	
[30.000+	553	40,546,348	531	41,048,165	-4.0%	1.2%	514	40,108,845	-3.2%	-2.3%	
Total:	1,846	44,692,842	1,842	45,034,462	-0.2%	0.8%	1,855	43,958,815	0.7%	-2.4%	

Graph 3: Distribution of Greek Merchant ships of 100 GRT and over, by tonnage groups. February 2016 – 2018

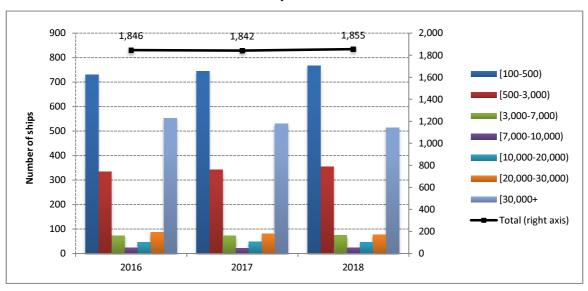
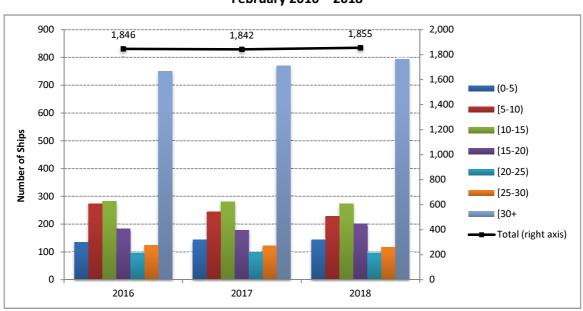


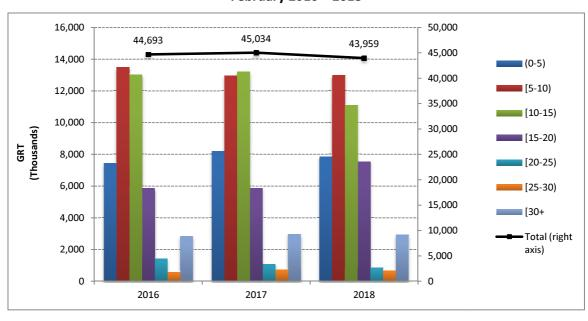
Table 3. Distribution of Greek Merchant ships of 100 GRT and over, by age groups. February 2016 –2018

February											
	2016		2017		Change % 2017/2016		2018		Change % 2018/2017		
Age Groups	Number of Ships	Tonnage (GRT)	Number of Ships	Tonnage (GRT)	Number of Ships	Tonnage (GRT)	Number of Ships	Tonnage (GRT)	Number of Ships	Tonnage (GRT)	
(0-5)	135	7,437,544	144	8,187,600	6.7%	10.1%	145	7,866,699	0.7%	-3.9%	
[5-10)	273	13,501,351	245	12,963,768	-10.3%	-4.0%	228	12,984,997	-6.9%	0.2%	
[10-15)	282	13,034,323	281	13,208,196	-0.4%	1.3%	273	11,086,648	-2.8%	-16.1%	
[15-20)	183	5,861,107	179	5,868,063	-2.2%	0.1%	201	7,556,209	12.3%	28.8%	
[20-25)	97	1,411,936	99	1,090,698	2.1%	-22.8%	97	867,896	-2.0%	-20.4%	
[25-30)	125	587,620	123	737,930	-1.6%	25.6%	117	671,128	-4.9%	-9.1%	
[30+	751	2,858,961	771	2,978,207	2.7%	4.2%	794	2,925,238	3.0%	-1.8%	
Total:	1,846	44,692,842	1,842	45,034,462	-0.2%	0.8%	1,855	43,958,815	0.7%	-2.4%	

Graph 4a: Distribution of Greek Merchant ships 100 GRT and over, by age groups. February 2016 – 2018



Graph 4b: Tonnage of Greek Merchant ships of 100 GRT and over, by age groups. February 2016 – 2018



### **METHODOLOGICAL NOTES**

# Survey

Greek The Survey on the Greek Merchant Fleet is conducted on a monthly basis since 1964 Merchant Fleet without any major methodological changes ever since. The purpose of the survey is to fully record statistical data on the number and basic characteristics of the Greek merchant ships, thus depicting the evolution over the course of time of the Greek merchant fleet.

# Framework

The survey is conducted in compliance with the joint Ministerial Decision (No 6792/G-81/11-4-97), signed by the Minister of National Economy and the Minister of Mercantile Marine.

# Period

**Reference** The results of the survey refer to the end of February 2018.

### Coverage

The survey covers all domestic Port Authorities, as well as Greek Consular Port Authorities abroad, which keep ship registers. These Authorities have to send a report on a monthly basis to the Hellenic Statistical Authority (ELSTAT) pertaining to the changes in the Greek merchant ships registered in their ship registers.

### **Definitions**

Merchant ship: Seagoing self-propelled vessel, at least of 10 GRT, designed for the carriage of goods, transport of passengers, for fishing, towing or specially fitted out for other commercial maritime activities.

Greek merchant fleet: The total number of the merchant ships registered in Greece, which belong to natural or legal persons residing on the Greek territory. The Greek flag carried by these ships means that all their maritime activities (subsidies for ship building. cargo limitations and other tax provisions) are governed by commercial and economic rules which are laid down by the respective Greek authorities.

Gross Register Tonnage (GRT): Refers to the spaces within the hull and of the enclosed spaces above the deck which are available for carrying goods, food, passengers and crew, GRT is equal to the volume of 100 cubic feet or 2.83 m<sup>3</sup>.

Net Register Tonnage (NRT): It is derived from the gross tonnage by deducting allowances in respect of spaces used for the crew, navigating and propelling machinery, fuel and water ballasts, and other spaces not used for passengers or cargo.

Age of ship: indicated by the year of original construction of the hull or that of the hull containing the engine room.

#### Methodology

It is an exhaustive survey conducted by all domestic Port Authorities and Greek Consular Port Authorities abroad, which report to ELSTAT, on a monthly basis, on changes in the ships pertaining to: a) new registrations of ships in the ship registers, b) change in the name of a ship, c) change of ownership, d) transfers to or from a different port, e) deletion of a ship from a ship a register, f) final measurement remeasurement of ships, g) replacement of the ship's engine.

All these data, after being dully processed, are used to update, through a specially designed software application, the Official Register of Greek Merchant Ships. This Register is used for the production of monthly and annual statistical results.

#### References

Further information (tables. charts) concerning the Survey on the Greek Merchant Fleet can be found on the webpage of ELSTAT (www.statistics.gr), under the link: << Industry. Trade. Services. Transport > Transport > Shipping > Greek Merchant Fleet of 100 GRT and over>>