

HELLENIC REPUBLIC

Piraeus, 16 September 2019

PRESS RELEASE

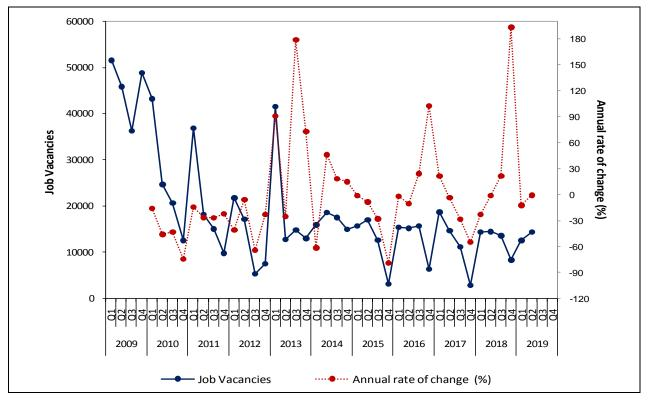
JOB VACANCIES: 2nd Quarter 2019

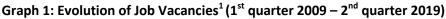
The Hellenic Statistical Authority (ELSTAT) announces the quarterly Press Release aiming at presenting data on job vacancies¹ for the whole economy excluding Primary Sector and Activities of Households. Data for the 2nd quarter 2019 is included.

The number of job vacancies in the 2^{nd} quarter 2019 has recorded a decrease of 0.9% in comparison with the 2^{nd} quarter 2018 (14,343 and 14,466 correspondingly), while the corresponding number of job vacancies in the 2^{nd} quarter 2018 had recorded a decrease of 1.1% in comparison with the 2^{nd} quarter 2017 (Table 1, Graph 2).

Table 1 that follows depicts analytically the evolution of the number of job vacancies from the 1^{st} quarter 2009 to the 2^{nd} quarter 2019.

Also, in Graph 1 that follows, the number of job vacancies and the annual change for each quarter of the period 2009-2019 are presented, while in Graph 2 the number of Job vacancies and the annual change of the 2nd quarter of the same period are depicted.





Information on methodological issues

Division of Population, Employment and Cost of Living Statistics Section of Employment Statistics Dimitris Vatikiotis Tel: +30 213 135 2173 Fax: +30 213 135 2948 E-mail : d.vatikiotis@statistics.gr Information for data provision: Τηλ. 213 135 2022 e-mail: data.dissem@statistics.gr

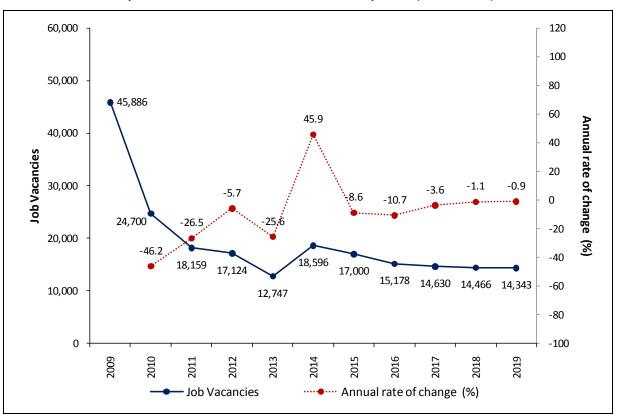
¹ The number of Job Vacancies refers to the Job Vacancies <u>to be filled in immediately</u>, that is job vacancies, which are to be filled in within a period <u>not longer</u> than three months and also refers to sections B-S of statistical classification of economic activities NACE Rev. 2. Job vacancies are recorded on the first day of the third month of every calendar quarter.

Table 1: Evolution of job vacancies¹,1st quarter 2009 – 2nd quarter 2019

Year	Quarter	djusted data and not adjusted f Job Vacancies to be filled in immediately	Quarterly rate of change (%)	Annual rate of change (%)
	Q1	51,613	0.10.1.90 (707	
2009	Q2	45,886	-11.1	
	Q3	36,356	-20.8	
	Q4	48,897	34.5	
2010	Q1	43,242	-11.6	-16.2
	Q2	24,700	-42.9	-46.2
	Q3	20,638	-16.4	-43.2
	Q4	12,561	-39.1	-74.3
2011	Q1	36,935	194.0	-14.6
	Q2	18,159	-50.8	-26.5
	Q3	15,043	-17.2	-27.1
	Q4	9,775	-35.0	-22.2
	Q1	21,753	122.5	-41.1
12	Q2	17,124	-21.3	-5.7
2012	Q3	5,325	-68.9	-64.6
	Q4	7,520	41.2	-23.1
	Q1	41,545	452.5	91.0
[]	Q2	12,747	-69.3	-25.6
2013	Q3	14,852	16.5	178.9
	Q4	13,007	-12.4	73.0
	Q1	15,921	22.4	-61.7
2014	Q2	18,596	16.8	45.9
	Q3	17,541	-5.7	18.1
	Q4	14,930	-14.9	14.8
2015	Q1	15,694	5.1	-1.4
	Q2	17,000	8.3	-8.6
	Q3	12,626	-25.7	-28.0
	Q4	3,119	-75.3	-79.1
2016	Q1	15,367	392.7	-2.1
	Q2	15,178	-1.2	-10.7
	Q3	15,689	3.4	24.3
	Q4	6,315	-59.7	102.5
2017	Q1	18,666	195.6	21.5
	Q2	14,630	-21.6	-3.6
	Q3	11,188	-23.5	-28.7
	Q4	2,825	-74.7	-55.3
2018	Q1	14,351	408.0	-23.1
	Q2	14,466	0.8	-1.1
	Q3	13,584	-6.1	21.4
	Q4	8,288	-39.0	193.4
2019	Q1	12,570	51.7	-12.4
	Q2	14,343	14.1	-0.9
	Q3			
	Q4			

Not seasonally adjusted data and not adjusted for the number of the working days

¹ The number of Job Vacancies refers to the Job Vacancies <u>to be filled in immediately</u>, that is job vacancies, which are to be filled in within a period <u>not longer</u> than three months and also refers to sections B-S of statistical classification of economic activities NACE Rev. 2. Job vacancies are recorded on the first day of the third month of every calendar quarter.



Graph 2: Evolution of Job Vacancies¹ of 2nd quarter (2009 –2019)

¹ The number of Job Vacancies refers to the Job Vacancies <u>to be filled in immediately</u>, that is job vacancies, which are to be filled in within a period <u>not longer</u> than three months and also refers to sections B-S of statistical classification of economic activities NACE Rev. 2. Job vacancies are recorded on the first day of the third month of every calendar quarter

	METHODOLOGICAL NOTES		
Survey on Job Vacancies	The Survey on Job Vacancies is a sampling survey conducted on a quarterly basis in a sample of enterprises. It is intended to record the number of job vacancies in the whole economy excluding Primary Sector and Activities of Households of NACE Rev. 2.		
Purpose of the survey	The purpose of the survey is to record on a quarterly basis the job vacancies to be filled in immediately, that is job vacancies, which are to be filled in within a period <u>not longer</u> than three months.		
Legal Framework	Regulations (EC) No 453/2008, (EC) No 1062/2008 and (EC) No 19/2009 of the European Parliament and of the Council.		
Geographical coverage	Greece, total.		
Reference period			
Reference date	Job vacancies are recorded on the 1 st day of the 3 rd month of every calendar quarter.		
Definitions	The statistical unit is the enterprise employing at least one (1) employee.		
	Job vacancy means a paid post that is newly created, unoccupied, or about to become vacant, for which the employer is taking active steps and is prepared to take further steps to find a suitable candidate from outside the enterprise concerned and which the employer intends to fill either immediately or in the near future. It should be noted that job vacancies refer only to employees.		
	A vacant post which is going to be filled by the following categories is not considered as Job Vacancy:		
	 an apprentice without remuneration coming either by the employer or through the Social Security Funds contractors which are not on the payroll list, 		
	 personnel who is re-hired or returns to the enterprise after a holiday, paid or not, leave 		
	internal movement of a member of personnel inside the enterprise		
	Job Vacancies to be filled in immediately are job vacancies for full or part-time moloyment, which are to be filled in within a period not longer than three months.		
Statistical classifications	The European statistical classification of economic activities NACE Rev. 2 is used.		
Coverage of NACE Rev. 2	B Mining and quarrying		
sections	C Manufacturing		
	D Electricity, gas, steam and air conditioning		
	E Water supply, sewerage, waste management and remediation activities		
	F Construction		
	G Wholesale and Retail Trade, Repair of Motor Vehicles and Motorcycles		
	 H Transportation and Storage Activities Accommodation Services and Food Services 		
	J Information and Communication		
	K Financial and insurance activities		
	L Real Estate		
	M Professional, scientific and technical activities		
	N Administrative and support service activities		
	O Public Administration and Defence; Compulsory Social Security		
	P Education		
	Q Human Health and Social Work Activities		
	R Arts, Entertainment and Recreation		
	S Other Service Activities		